

If you love shopping, make yourself at home at Home E10. You'll have exciting pop-ups nearby, together with all the stores you need day to day. There's a Tesco, together with a local corner shop, pharmacy, post office and hair stylist, while the High Road boasts its own colourful selection of independents.

You'll also have a handy shopping mall that's worth checking out - the Leyton Mills Retail Park - with a range of top name fashion and tech stores all under one roof. East London is great for open air markets. The Columbia Road flower stalls are full

of wild colours and wonderful scents.

Whitechapel is great if you're cooking up a curry. Chapel Market has a traditional vibe while the stalls at Walthamstow stretch almost the whole length of the High Street. It's reckoned to be the longest in Europe.

Or spend some time at God's Own Junkyard and wander through an awesome neon wonderland of disco balls and glittering lights.









Catching up with family over a flat white or spilling the beans with your besties over a cheeky craft beer, this is a part of town that's all about living your best life. You'll find an ever-growing range of cafés, bars and pubs to choose from in Leyton and Waltham Forest

There's a great choice of restaurants too, cooking up a world of tasty treats. Enjoy a mouth-watering mix of traditional and contemporary Italian at Figo. Or a healthy, organic treat from Yardarm. You can go Scandi at the Tromso café or choose from African, Middle Eastern, Chinese, Mexican, French and good old fish & chips - the options seem almost endless.

Nearby Hackney also offers a great selection – with street after street of Insta-friendly cafés and bakeries, together with some seriously classy food venues. London is, of course, one of the foodie centres of the world. If you fancy a Jalfrezi, it's easy to get to Brick Lane. Borough Market has some great places to eat – as well as being the perfect place to spend an afternoon browsing those amazing food stalls. Maybe you're after a romantic riverside meal or a night at the top of a city skyscraper enjoying a meal with a view. It's all waiting for you.








Bread Oregano







Is the buzz of white water rafting your idea of a perfect Saturday afternoon? Or perhaps you prefer your weekends a little more chill with a long, leisurely, riverside walk. Whatever rocks your boat, this is a part of the world that gives you more than your fair share of the great outdoors.

You'll find adrenalin-pumping activities at the Lea Valley centre and mile after mile of great cycle routes along the riverside. There's fishing and horse-riding too and the vast expanse of Walthamstow's wetlands, where you can feel like you're a million miles from the busy city streets.

Hollow Pond is another place that's definitely worth a regular trip. Bring your

bike and ride the trails or pack a picnic and soak up the sunshine with your mates.

Head West to Victoria Park or South and you're in Greenwich. As well as a fantastic park, Greenwich has some of the best views in London and is home to the Royal Observatory, where you can connect with both halves of the world – the Western and Eastern hemispheres – at the same time.

When you want to escape the urban vibe altogether, surround yourself with trees in Epping Forest or get out into the Essex countryside and explore the countryside. It's pure inspiration.





















Whether it's a game of crazy golf among the dinosaurs at Jurassic Falls or a proper round at the Wanstead Golf Club, you can take your sports here as seriously as you like. Like to get involved? Then team up with one of the footie clubs who play on Hackney Marshes or join in with the cricket in Wanstead. There are local gyms to keep you in shape and Leyton Leisure Centre has a choice of swimming pools (including a waterfall with flumes), fitness classes and a group cycling studio.

Prefer your sport sitting down? Leyton
Orient is your nearest football stadium with
West Ham playing just a bit further down
the road in Stratford. Take a picnic and

catch a cricket match at Leyton County Cricket Ground - former headquarters and main home match venue of Essex County Cricket Club. Nowadays it hosts club and community cricket matches.

This is a great part of London for nightlife too with cinema, theatre, live music, clubs and bars in the local area. Make sure to check out the live music, comedy nights and open mic at the Luna Lounge.

Walthamstow has loads of unique experiences to discover. Take the William Morris Gallery – one of London's hidden gems – where the grounds are almost as much fun as the house itself.












Leytonstone is your nearest station. It gives you quick Central Line access to the City, shops of Oxford Street and the West End.

STRATFORD	MILE END	LIVERPOOL STREET	EPPING	TOTTENHAM COURT ROAD	OXFORD CIRCUS
•	•	•	•	•	•
4 mins	8 mins	14 mins	20 mins	23 mins	24 mins



Then, when you're travelling further afield, you're spoilt for choice. Take the Eurostar from St Pancras, or fly from London City Airport, Heathrow, Stansted or Luton. Leyton is handy for everywhere that matters. What a great part of town to

The great thing about living in Leyton is you're so connected. Not just to local areas like Stratford and Hackney but the whole of London. Commuting into the financial district or enjoying a buzzing night out in the West End, it's a simple journey by tube, bus or bike.

That journey is getting better still with the arrival of Crossrail. You can connect at Stratford, with fast, direct trains to Paddington, Heathrow and the towns of the Thames Valley. Stratford International is another option, with overground services to King's Cross, the Medway Towns, Dover and Ramsgate.

put down roots.

















BY BIKE OR ON FOOT A T





There's a massive regeneration programme happening in Leyton right now, meaning more pedestrian areas and cycle paths than ever and making it an even better place to live.

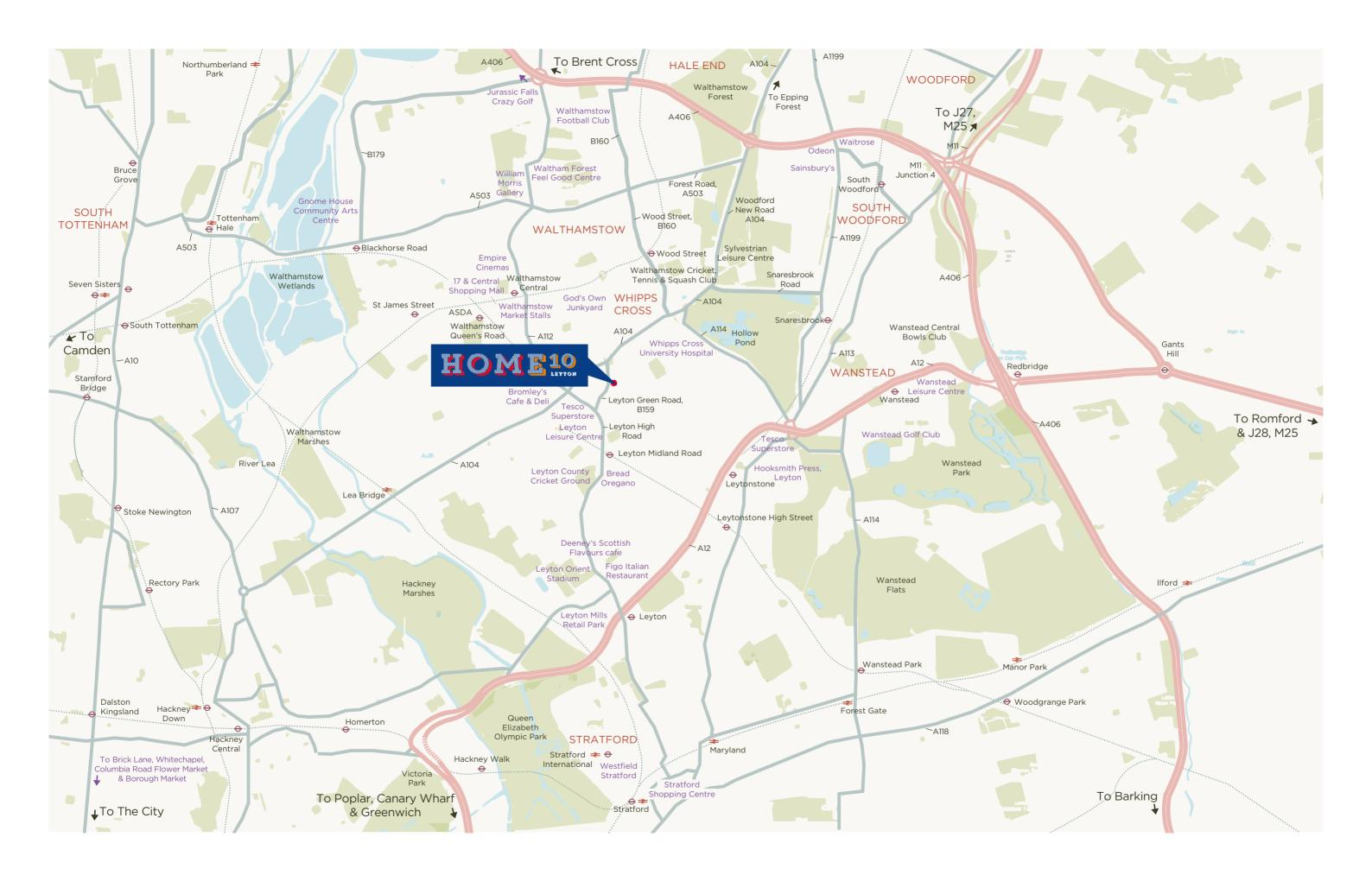
LEYTON	CENTRAL	HOLLOW	CRATE	LEA VALLEY	WESTFIELD	WALTHAMSTOW
HIGH ROAD	WALTHAMSTOW	POND	ST JAMES	PARK	STRATFORD	WETLANDS
	<u> </u>					
0.2 miles	1 mile	1 mile	1.7 miles	2 miles	2.5 miles	2.8 miles



Regular bus services reach across East London, into Essex and to the centre of town. They also provide handy connections with tube, overground, Crossrail and DLR stations.

69 & 97	W15 & 257				N26	
LEYTON HIGH	WALTHAMSTOW	69 & 97	56 & W15	97 &158	TRAFALGAR	
ROAD	CENTRAL	STRATFORD	HACKNEY	CHINGFORD	SQUARE	
	•					
9 mins	8 & 9 mins	12 & 20 mins	23 & 42 mins	41 mins	1 hr 1 min	

Source: tfl.gov.uk/ & google.com/maps







KITCHEN

- Contemporary kitchen in pearl grey with handle-less, soft close doors and drawers and under unit lighting
- Caesarstone worktop with matching upstand
- Stainless steel splashback to hob
- Stainless steel 1¹/₂ bowl sink with chrome water saving, mixer tap
- AEG integrated electric single oven and ceramic hob
- Electrolux integrated extractor hood
- AEG integrated fridge/freezer and dishwasher
- · Washer/dryer in hallway cupboard

BEDROOM

 Sliding wardrobe doors with integrated soft close, full height to ceiling (Mirrored wardrobes to master bedroom only) - interior to include hanging rail and full width shelf

BATHROOM & ENSUITE

- Contemporary white bathroom suite comprising bath, dual flush WC, semi recessed basin with chrome mixer tap
- Glass and chrome shower enclosure with sliding doors to ensuite.
- 2 door mirror fronted cabinet with warm white LED lighting to interior and underside of cabinet, internal glass shelving and shaver socket
- · Glass shower screen to bath
- Thermostatic shower over bath
- Ceramic, wall tiling to bath and shower enclosure and splashback tiling to basin area
- Chrome towel rail
- Shaver socket







FLOORING

- Ceramic floor tiles to bathroom
- Engineered wood flooring to kitchen, living and dining areas
- Twist pile carpet in grey to remaining areas
- Polyflor XL vinyl to the hallway cupboard housing the washer/dryer

GENERAL

- Aluminium/timber composite windows
- Walls, ceilings, architraves and skirtings painted white
- White panel internal doors with brushed, chrome ironmongery
- Roller blinds to windows and glazed doors
- 10 year NHBC build warranty

ELECTRICAL AND HEATING

- Underfloor heating
- LED downlights to kitchen, bathroom, ensuite and living area
- Pendant lighting to bedrooms
- Brushed steel sockets and switches throughout
- Fibre optic broadband to each apartment with wiring for Sky Q in lounge
- Telephone point to hall cupboard
- TV points to master bedroom and living room
- Smoke and heat detectors
- Extractor fan to kitchen, cloakroom and bathroom
- Shaver socket to bathroom in cabinet
- Door bell to private entrances
- Colour video door entry system to apartments
- Intercom call point to communal entrances
- Light to balcony
- Individual air source pumps

COMMUNAL

- Secure shared cycle store
- Mail box in communal area to flats
- letterbox to maisonettes

^{*}Specification & finishes are indicative only, please speak to a member of the sales team for more information.





1ST FLOOR - A1.03 / 2ND FLOOR - A2.03 / 3RD FLOOR - A3.03



KEY

W - WARDROBE

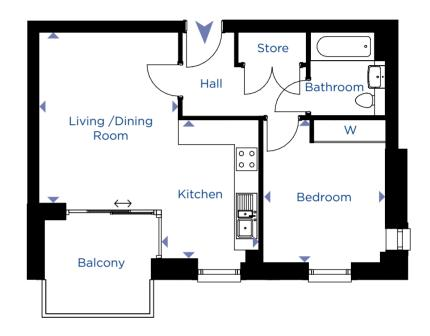
DIMENSIONS	TOTAL AREA: 60		50 SQ M	646 SQ FT
	Length	Width	Length	Width
LIVING / DINING / KITCHEN	5.75m x 4	4.75m	18' 10" x	15' 7"
BEDROOM	4.75m x 2	2.89m	15' 7" x 9	60"
BALCONY	7 SQ.M.		75 SQ.F1	Г.



Point from which maximum dimensions are measured. Dimensions are intended for guidance only. The developer reserves the right to vary as necessary to complete works. All measurements and areas may vary by approximately 5%. We operate a policy of continuous product development and features may, therefore, vary from time to time. This information does not constitute a contract, part of a contract or warranty. They are not intended to be used for sizes of items of furniture. Amenity space is indicative only.

ONE BEDROOM APARTMENT

1ST FLOOR - A1.04 / 2ND FLOOR - A2.04 / 3RD FLOOR - A3.04



KEY

W - WARDROBE

DIMENSIONS	TOTAL ADEA:	50 SQ M 538 SQ FT	LEYTON GREEN ROAD
DIMENSIONS	TOTAL ARLA.	30 3Q M 330 3Q M	P Curururur
	Length Width	Length Width	5/44444/7
LIVING / DINING ROOM	4.52m x 3.68m	14' 10" x 12' 1"	S D
KITCHEN	3.67m x 2.58m	12' 0" x 8' 6"	ROA
BEDROOM	3.78m x 3.25m	12' 5" x 10' 8"	
BALCONY	7 SQ.M.	50 SQ.FT.	

2ND FLOOR - B2.01, D2.02 AND E2.02 3RD FLOOR - B3.01



KEY

W - WARDROBE

B201, E202, B301 DIMENSIONS

LIVING / DINING / KITCHEN

BEDROOM

BALCONY

D202 DIMENSIONS

LIVING / DINING / KITCHEN

BEDROOM

BALCONY

TOTAL AREA: 53 SQ M 570 SQ FT

Length Width Length Width
4.95m x 4.43m
16' 2" x 14' 6"
4.95m x 2.85m
16' 2" x 9' 4"
7 SQ.M.
75 SQ.FT.

TOTAL AREA: 53 SQ M 570 SQ FT

Length Width Length Width
5.05m x 4.73m 16' 6" x 15' 6"
5.05m x 2.85m 16' 6" x 9' 4"

7 SQ.M. 75 SQ.FT.

Point from which maximum dimensions are measured. Dimensions are intended for guidance only. The developer reserves the right to vary as necessary to complete works. All measurements and areas may vary by approximately 5%. We operate a policy of continuous product development and features may, therefore, vary from time to time. This information does not constitute a contract, part of a contract or warranty. They are not intended to be used for sizes of items of furniture. Amenity space is indicative only.

LEYTON GREEN ROAD

Ν

ONE BEDROOM APARTMENT

2ND FLOOR - B2.02* AND E2.01 3RD FLOOR - B3.02*



KEY

W - WARDROBE

DIMENSIONS	TOTAL AR	EA: 53	3 SQ M	570 SQ FT
	Length V	Vidth	Length	Width
LIVING / DINING / KITCHEN	5.08m x 4.4	13m	16' 8" x 14	1' 6"
BEDROOM	4.97m x 2.8	35m	16' 4" x 9	' 4"
BALCONY	7 SQ.M.		75 SQ.FT	

^{*} Plots B2.02 and B3.02 have one balcony store,



GROUND FLOOR GARDEN APARTMENT - C0.01



KEY

W - WARDROBE

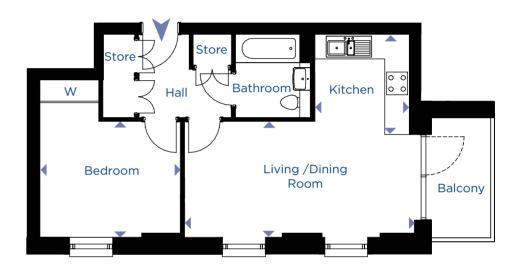
DIMENSIONS	TOTAL AREA: 54		4 SQ M	581 SQ FT
	Length	Width	Length	Width
LIVING / DINING / KITCHEN	5.66m x 4	4.78m	18' 7" x 1	5' 8"
BEDROOM	4.40m x	3.01m	14' 5" x 9	9' 10"
GARDEN	14 SQ.M.		151 SQ.F	T.



Point from which maximum dimensions are measured. Dimensions are intended for guidance only. The developer reserves the right to vary as necessary to complete works. All measurements and areas may vary by approximately 5%. We operate a policy of continuous product development and features may, therefore, vary from time to time. This information does not constitute a contract, part of a contract or warranty. They are not intended to be used for sizes of items of furniture. Amenity space is indicative only.

ONE BEDROOM APARTMENT

1ST FLOOR - C1.03 / 2ND FLOOR - C2.03



KEY

W - WARDROBE

DIMENSIONS	TOTAL AREA: 5	51 SQ M 549 SQ FT	LEYTON GF
	Length Width	Length Width	AAT
LIVING / DINING ROOM	6.08m x 3.07m	19' 11" x 10' 1"	000
KITCHEN	2.65m x 2.50m	8' 8" x 8' 2"	X R
BEDROOM	3.72m x 3.07m	12' 2" x 10' 1")AD
BALCONY	6 SQ.M.	65 SQ.FT.	



2ND FLOOR - D2.01



KEY

W - WARDROBE

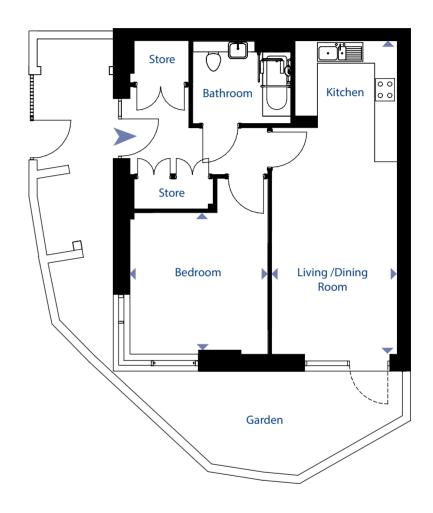
DIMENSIONS	TOTAL	AREA:	53 SQ M	570 SQ F
	Length	Width	Length	Width
LIVING / DINING / KITCHEN	4.85m x	4.69	15' 11" x	15' 5"
BEDROOM	5.49m x	2.73m	18' O" x	8' 11"
BALCONY	6 SQ.M.		65 SQ.F	T.



Point from which maximum dimensions are measured. Dimensions are intended for guidance only. The developer reserves the right to vary as necessary to complete works. All measurements and areas may vary by approximately 5%. We operate a policy of continuous product development and features may, therefore, vary from time to time. This information does not constitute a contract, part of a contract or warranty. They are not intended to be used for sizes of items of furniture. Amenity space is indicative only.

ONE BEDROOM APARTMENT

GROUND FLOOR GARDEN APARTMENT - A0.01

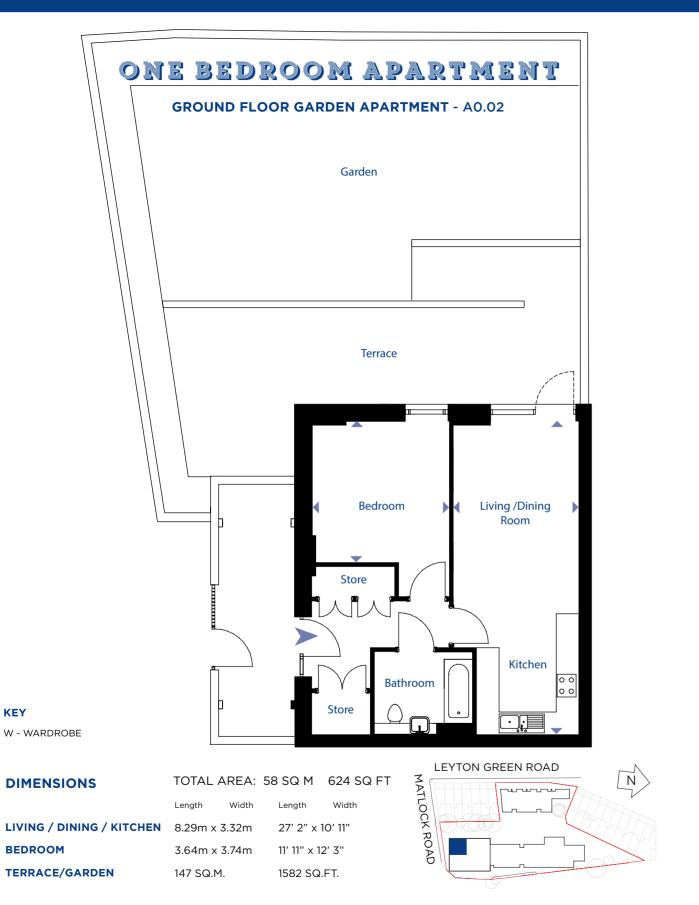


KEY

W - WARDROBE

DIMENSIONS	TOTAL A	AREA:	58 SQ M	624 SQ F
	Length	Width	Length	Width
LIVING / DINING / KITCHEN	8.29m x	3.32m	27' 2" x	10' 11"
BEDROOM	3.66m x	3.64m	12' O" x	11' 11"
GARDEN	31 SQ.M.		334 SQ.	FT.





Point from which maximum dimensions are measured. Dimensions are intended for guidance only. The developer reserves the right to vary as necessary to complete works. All measurements and areas may vary by approximately 5%. We operate a policy of continuous product development and features may, therefore, vary from time to time. This information does not constitute a contract, part of a contract or warranty. They are not intended to be used for sizes of items of furniture. Amenity space is indicative only.

KEY

TWO BEDROOM APARTMENT

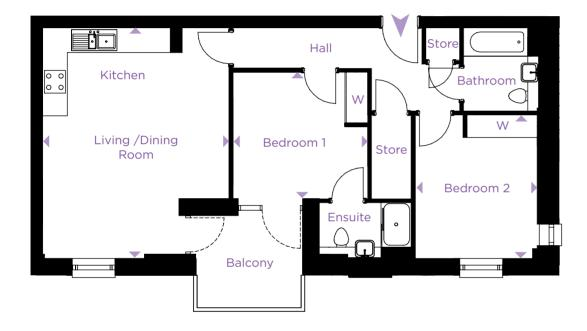
4TH FLOOR - A4.01



KEY

W - WARDROBE

4TH FLOOR - A4.02



KEY

W - WARDROBE

			LEYTON GREEN ROAD
DIMENSIONS	TOTAL AREA: 7	'4 SQ M 796 SQ FT	N N
	Length Width	Length Width	
LIVING / DINING / KITCHEN	6.09m x 4.93m	20' 0" x 16' 2"	X N
BEDROOM 1	3.56m x 3.35m	11' 8" x 11' O"	ÖAD
BEDROOM 2	3.79m x 3.23m	12' 5" x 10' 7"	
BALCONY	7 SQ.M.	75 SQ.FT.	

Point from which maximum dimensions are measured. Dimensions are intended for guidance only. The developer reserves the right to vary as necessary to complete works. All measurements and areas may vary by approximately 5%. We operate a policy of continuous product development and features may, therefore, vary from time to time. This information does not constitute a contract, part of a contract or warranty. They are not intended to be used for sizes of items of furniture. Amenity space is indicative only.

TWO BEDROOM APARTMENT

GROUND FLOOR GARDEN APARTMENT - C0.02



KEY

W - WARDROBE

DIMENSIONS	TOTAL AREA: 7	5 SQ M 807 SQ FT	Z D. T.
	Length Width	Length Width	710
LIVING / DINING / KITCHEN	8.11m x 3.44m	26' 7" x 11' 4"	S N
BEDROOM 1	3.36m x 3.14m	11' 0" x 10' 4"	ROAD
BEDROOM 2	3.49m x 3.14m	11' 5" x 10' 4"	
GARDEN	44 SQ.M.	473 SQ.FT.	



1ST FLOOR - C1.01 / 2ND FLOOR - C2.01



KEY

W - WARDROBE

DIM	ENSIONS	TOTAL AREA: 7	8 SQ M 839 SQ FT	LEYTON GRE
		Length Width	Length Width	(TLO)
LIVIN	NG / DINING / KITCHEN	7.77m x 4.50m	25' 6" x 14' 9"	CK R
BEDR	ROOM 1	3.57m x 2.97m	11' 9" x 9' 9"	ROAD
BEDR	ROOM 2	4.51m x 2.75m	14' 9" x 9' 0"	
BALC	CONY	7 SQ.M.	75 SQ.FT.	



Point from which maximum dimensions are measured. Dimensions are intended for guidance only. The developer reserves the right to vary as necessary to complete works. All measurements and areas may vary by approximately 5%. We operate a policy of continuous product development and features may, therefore, vary from time to time. This information does not constitute a contract, part of a contract or warranty. They are not intended to be used for sizes of items of furniture. Amenity space is indicative only.

TWO BEDROOM APARTMENT

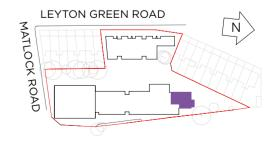
1ST FLOOR -C1.02 / 2ND FLOOR - C2.02



KEY

W - WARDROBE

DIMENSIONS	TOTAL AREA:	75 SQ M	807 SQ FT
	Length Width	Length	Width
LIVING / DINING / KITCHEN	8.11m x 3.44m	26' 7" x	11' 4"
BEDROOM 1	3.36m x 3.14m	11' O" x 1	10' 4"
BEDROOM 2	3.49m x 3.14m	11' 5" x 1	0' 4"
BALCONY	7 SQ.M.	75 SQ.F	T.



2ND FLOOR - C2.04



KEY

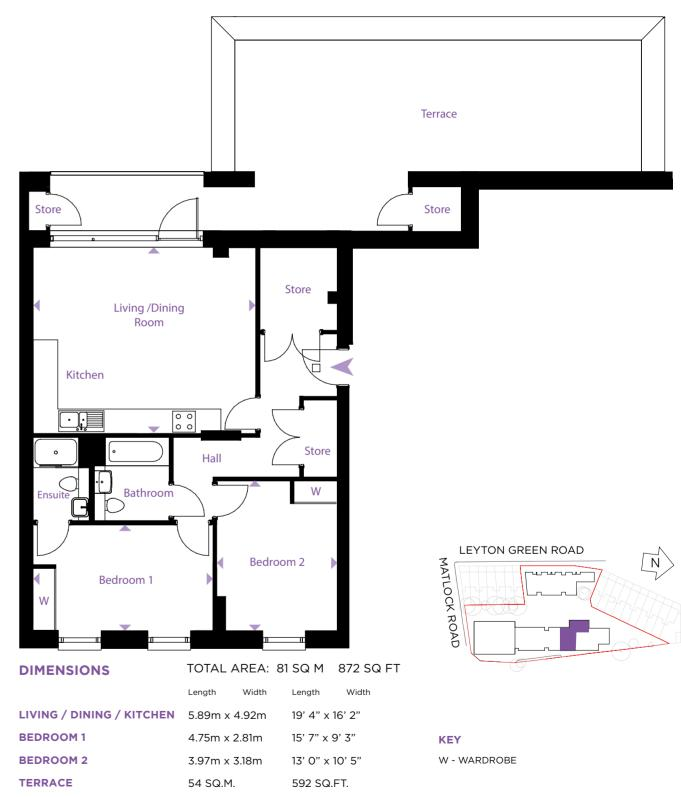
W - WARDROBE

			LEYTON GREEN ROAD
DIMENSIONS	TOTAL AREA: 7	'6 SQ M 818 SQ FT ₹	
	Length Width	Length Width	
LIVING / DINING / KITCHEN	4.98m x 4.92m	16' 4" x 16' 2"	X D
BEDROOM 1	4.75m x 2.82m	15' 7" x 9' 3"	ÖAD
BEDROOM 2	3.97m x 3.18m	13' 0" x 10' 5"	
BALCONY	7 SQ.M.	75 SQ.FT.	

Point from which maximum dimensions are measured. Dimensions are intended for guidance only. The developer reserves the right to vary as necessary to complete works. All measurements and areas may vary by approximately 5%. We operate a policy of continuous product development and features may, therefore, vary from time to time. This information does not constitute a contract, part of a contract or warranty. They are not intended to be used for sizes of items of furniture. Amenity space is indicative only.

TWO BEDROOM APARTMENT

3RD FLOOR - C3.02



1ST FLOOR - A1.02

Living /Dining Room Balcony Kitchen Store Bedroom 2 Bedroom 1 Store

KEY

W - WARDROBE

DIMENSIONS	TOTAL AREA: 7	9 SQ M 850 SQ FT 3	LEYTON GREEN ROAD
DIMENSIONS	Length Width	Length Width	i mora
LIVING / DINING / KITCHEN	8.29m x 5.44m	27' 3" x 17' 10"	
BEDROOM 1	4.32m x 3.65m	14' 2" x 11' 11"	ROAL
BEDROOM 2	3.35m x 2.65m	11' 0" x 8' 8"	
BALCONY	7 SQ M	75 SQ FT	

Point from which maximum dimensions are measured. Dimensions are intended for guidance only. The developer reserves the right to vary as necessary to complete works. All measurements and areas may vary by approximately 5%. We operate a policy of continuous product development and features may, therefore, vary from time to time. This information does not constitute a contract, part of a contract or warranty. They are not intended to be used for sizes of items of furniture. Amenity space is indicative only.

TWO BEDROOM APARTMENT

2ND FLOOR - A2.02 / 3RD FLOOR - A3.02

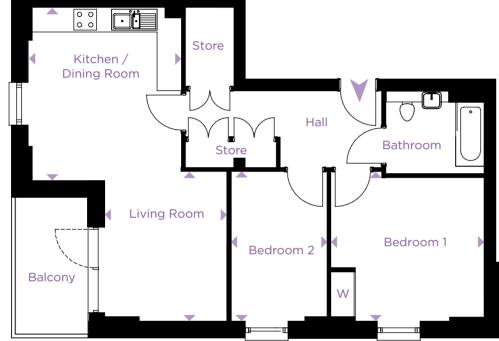


KEY

W - WARDROBE

DIMENSIONS	ΤΟΤΔΙ ΔΡΕΔ: 7	'9 SQ M 850 SQ FT	LEYTON GREEN ROAD N
DIMENSIONS			AT Tururum
	Length Width	Length Width	o http://www.
LIVING / DINING / KITCHEN	8.29m x 4.67m	27' 2" x 15' 4"	
BEDROOM 1	3.65m x 2.80m	12' 0" x 9' 2"	ROAD
BEDROOM 2	3.65m x 3.34m	12' 0" x 11' 7"	
BALCONY	7 SQ.M.	75 SQ.FT.	

1ST FLOOR - A1.01



KEY

W - WARDROBE

DIMENSIONS		8 SQ M 839 SQ FT	LEYTON GREE
	Length Width	Length Width	0
LIVING ROOM	3.96m x 3.23m	13' 0" x 10' 7"	X X
KITCHEN / DINING ROOM	4.58m x 4.06m	15' 0" x 13' 4"	ROAD
BEDROOM 1	4.05m x 3.79m	13' 3" x 12' 5"	
BEDROOM 2	3.79m x 2.54m	12' 5" x 8' 4"	
BALCONY	7 SQ.M.	75 SQ.FT.	



Point from which maximum dimensions are measured. Dimensions are intended for guidance only. The developer reserves the right to vary as necessary to complete works. All measurements and areas may vary by approximately 5%. We operate a policy of continuous product development and features may, therefore, vary from time to time. This information does not constitute a contract, part of a contract or warranty. They are not intended to be used for sizes of items of furniture. Amenity space is indicative only.

TWO BEDROOM APARTMENT

2ND FLOOR - A2.01 / 3RD FLOOR - A3.01



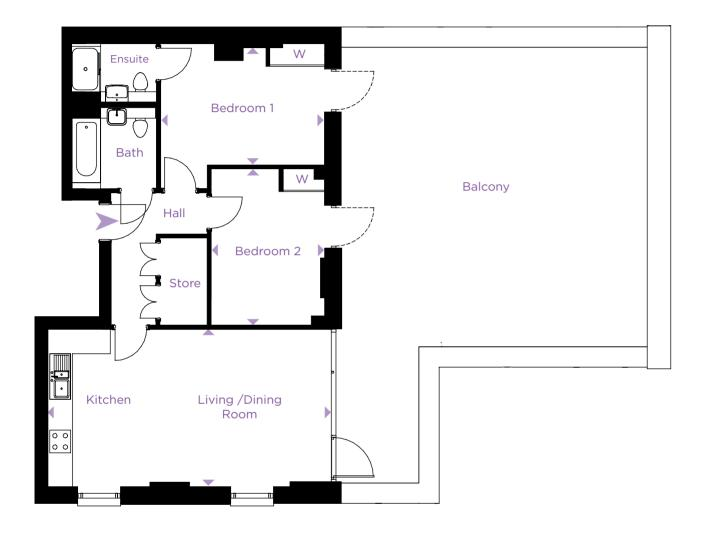
KEY

W - WARDROBE

DIMENSIONS	TOTAL AREA: 7	78 SQ M 839 SQ FT	LEYTO
	Length Width	Length Width	6
LIVING ROOM	4.82m x 3.39m	15' 9" x 11' 2"	S. D.
KITCHEN / DINING ROOM	4.58m x 3.12m	15' 0" x 10' 3"	ROAD
BEDROOM 1	3.80m x 2.91m	12' 5" x 9' 6"	
BEDROOM 2	3.60m x 3.52m	11' 9" x 11' 6"	
BALCONY	7 SQ.M.	75 SQ.FT.	



3RD FLOOR - C3.01



KEY

W - WARDROBE

DIMENSIONS	TOTAL A	AREA: 7	77 SQ M	829 SQ FT
	Length	Width	Length	Width
LIVING / DINING / KITCHEN	7.49m x	4.16m	24' 7" x	13' 8"
BEDROOM 1	4.35m x	3.10m	14' 3" x 1	10' 2"
BEDROOM 2	4.14m x 3	3.00m	13' 6" x 9	9' 10"
BALCONY	73 SQ.M.		785 SQ.I	FT.



Point from which maximum dimensions are measured. Dimensions are intended for guidance only. The developer reserves the right to vary as necessary to complete works. All measurements and areas may vary by approximately 5%. We operate a policy of continuous product development and features may, therefore, vary from time to time. This information does not constitute a contract, part of a contract or warranty. They are not intended to be used for sizes of items of furniture. Amenity space is indicative only.

THREE BEDROOM APARTMENT

2ND FLOOR - A2.05 / 3RD FLOOR - A3.05



KEY

W - WARDROBE

DIMENSIONS	TOTAL AREA: 10	07 SQ M 1151 SQ FT	LEYTO
	Length Width	Length Width	M A
LIVING / DINING / KITCHEN	7.04m x 5.13m	23' 1" x 16' 9"	100
BEDROOM 1	4.65m x 3.00m	15' 3" x 9' 10"	N N
BEDROOM 2	3.36m x 3.14m	11' 0" x 10' 4"	OAD
BEDROOM 3	5.16m x 4.06m	16' 11" x 13' 4"	
BALCONY	15 SQ.M.	161 SQ.FT.	



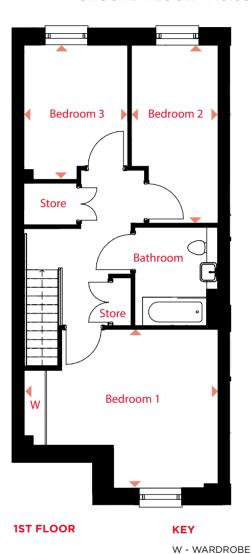
Garden Living /Dining Room Kitchen

GROUND FLOOR

GARDEN

THREE BEDROOM MAISONETTE

GROUND FLOOR - A0.03



DIMENSIONS	TOTAL A	AREA: 1	116 SQ M	1248 SQ FT
	Length	Width	Length	Width
LIVING ROOM	5.13m x 4	I.76m	16' 10" x	15' 7"

 KITCHEN / DINING ROOM
 4.52m x 2.88m
 14' 10" x 9' 5"

 BEDROOM 1
 5.13m x 4.19m
 16' 9" x 13' 8"

 BEDROOM 2
 4.72m x 2.29m
 15' 5" x 7' 6"

 BEDROOM 3
 3.56m x 2.75m
 11' 8" x 9' 0"

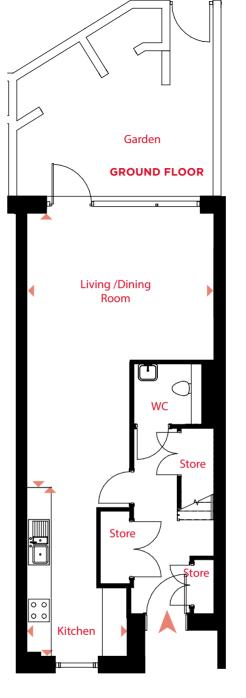
14 SQ.M.

LEYTON GREEN ROAD

MATLOCK ROAD

Point from which maximum dimensions are measured. Dimensions are intended for guidance only. The developer reserves the right to vary as necessary to complete works. All measurements and areas may vary by approximately 5%. We operate a policy of continuous product development and features may, therefore, vary from time to time. This information does not constitute a contract, part of a contract or warranty. They are not intended to be used for sizes of items of furniture. Amenity space is indicative only.

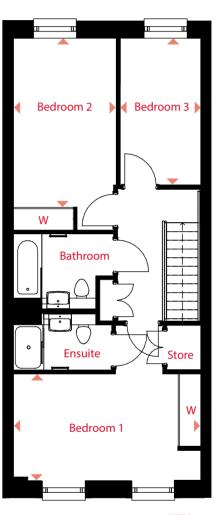
151 SQ.FT.



THREE BEDROOM MAISONETTE

GROUND & 1ST FLOOR - A0.04

1ST FLOOR



DIMENSIONS TOTAL AREA: 116 SQ M 1248 SQ FT

	Length Width	Length Width
LIVING ROOM	7.25m x 4.95m	23' 10" x 16' 3"
KITCHEN / DINING ROOM	4.46m x 2.65m	14' 8" x 8' 9"
BEDROOM 1	4.95m x 2.83m	16' 2" x 9' 5"
BEDROOM 2	5.02m x 2.72m	16' 5" x 8' 11"
BEDROOM 3	3.89m x 2.13m	12' 9" x 6' 11"
GARDEN	23 SQ.M.	247 SQ.FT.

KEY

W - WARDROBE

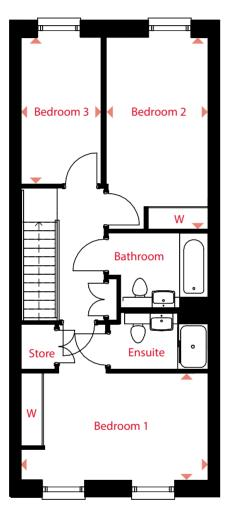




THREE BEDROOM MAISONETTE

GROUND & 1ST FLOOR - B0.01

1ST FLOOR



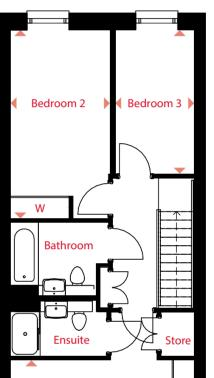
DIMENSIONS	TOTAL AREA:	114 SQ M 1227 SQ FT	KEY
	Length Width	Length Width	W - WARDROBE
LIVING ROOM	6.94m x 4.95m	22' 9" x 16' 3"	LEYTON GREEN ROAD
KITCHEN / DINING ROOM	4.47m x 2.65m	14' 7" x 8' 8"	N N
BEDROOM 1	4.95m x 2.83m	16' 2" x 9' 4"	Ö LILLING A
BEDROOM 2	5.08m x 2.72m	16' 8" x 8' 11"	K ROAD
BEDROOM 3	3.89m x 2.13m	12' 9" x 7' 0"	5
GARDEN	28 SQ M	301 SQ FT	

Point from which maximum dimensions are measured. Dimensions are intended for guidance only. The developer reserves the right to vary as necessary to complete works. All measurements and areas may vary by approximately 5%. We operate a policy of continuous product development and features may, therefore, vary from time to time. This information does not constitute a contract, part of a contract or warranty. They are not intended to be used for sizes of items of furniture. Amenity space is indicative only.



THREE BEDROOM MAISONETTE

GROUND & 1ST FLOOR - B0.02 & C0.03



Bedroom 1

KEY

1ST FLOOR

BO.02

GARDEN 27 SQ.M. 290.5 SQ.FT.

CO.03

GARDEN 23 SQ.M. 247 SQ.FT.

DIMENSIONS	TOTAL A	REA: 11	4 SQ M	1227 SQ FT	
	Lamenth	AAC -IAI-	Lananth	VAC -IEI-	

Length Width Length Width

Living ROOM

6.94m x 4.95m

22' 9" x 16' 3"

KITCHEN / DINING ROOM

4.47m x 2.65m

14' 7" x 8' 8"

BEDROOM 1

4.95m x 2.83m

16' 2" x 9' 4"

BEDROOM 2

5.08m x 2.72m

16' 8" x 8' 11"

BEDROOM 3

3.89m x 2.13m

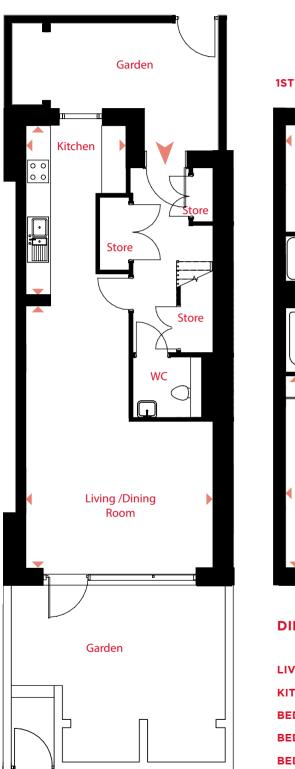
12' 9" x 7' 0"

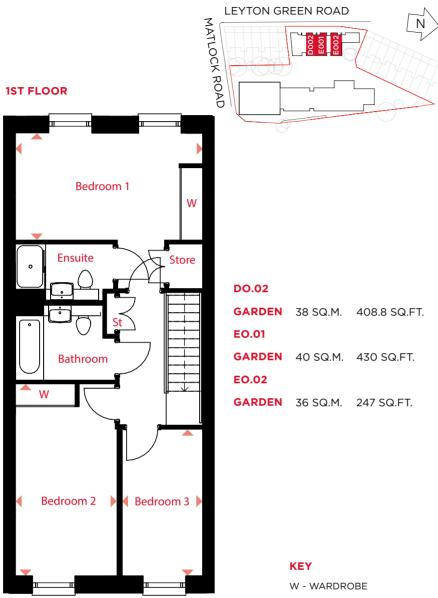


THREE BEDROOM MAISONETTE

GROUND & 1ST FLOOR - D0.02, E0.01* & E0.02

* Maisonette E0.01 is handed...





DIMENSIONS	TOTAL AREA: 1	15 SQ M 1237 SQ FT	
	Length Width	Length Width	
LIVING ROOM	6.94m x 4.95m	22' 9" x 16' 3"	
KITCHEN / DINING ROOM	4.47m x 2.65m	14' 7" x 8' 8"	
BEDROOM 1	4.95m x 2.83m	16' 2" x 9' 4"	
BEDROOM 2	5.08m x 2.72m	16' 8" x 8' 11"	
BEDROOM 3	3.89m x 2.13m	12' 9" x 7' 0"	

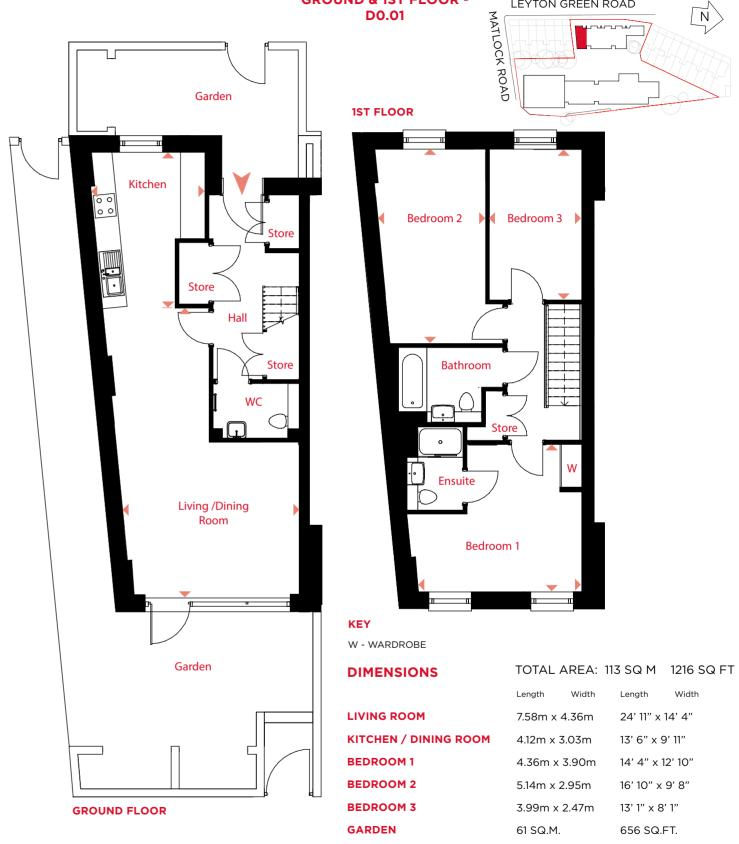
GROUND FLOOR

Point from which maximum dimensions are measured. Dimensions are intended for guidance only. The developer reserves the right to vary as necessary to complete works. All measurements and areas may vary by approximately 5%. We operate a policy of continuous product development and features may, therefore, vary from time to time. This information does not constitute a contract, part of a contract or warranty. They are not intended to be used for sizes of items of furniture. Amenity space is indicative only.

THREE BEDROOM MAISONETTE

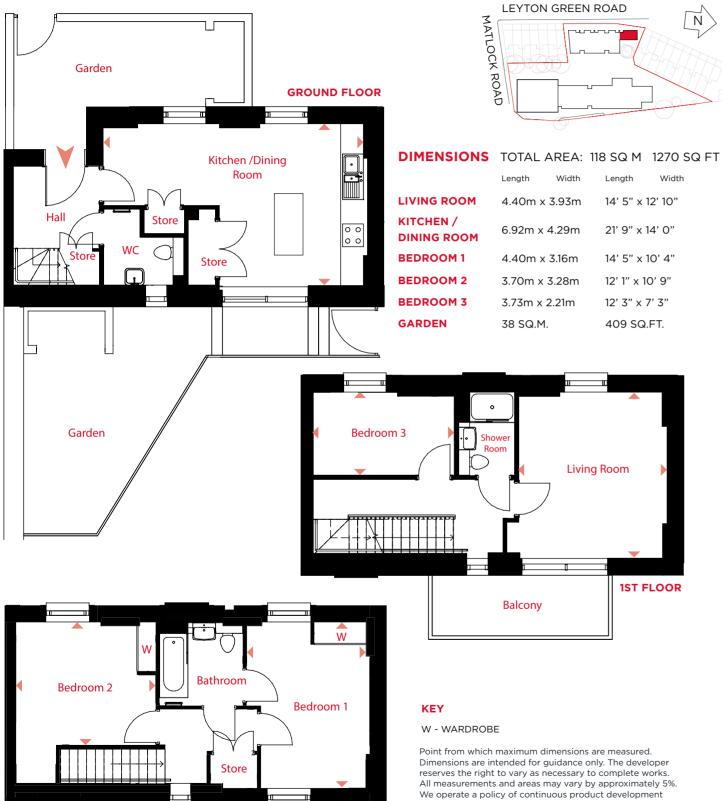
GROUND & 1ST FLOOR -

LEYTON GREEN ROAD



THREE BEDROOM MAISONETTE





2ND FLOOR

and features may, therefore, vary from time to time. This information does not constitute a contract, part of a contract or warranty. They are not intended to be used for sizes of items of furniture. Amenity space is indicative only.



YOUR NEWEOME

Home10 is a housing development brought to you by Waltham Forest Council. With a vested interest in our borough we are committed to provide purchasers with high quality homes and outstanding customer service. We truly believe Waltham Forest is a great place to live, work and play, and hope it will be a place you will be proud to call home!

SUPPORTING YOU EVERY STEP HOME

We want your experience of purchasing a new property at Home10 to be a positive and exciting one. We have appointed a specialist new homes sales agent, Site Sales, who will be on hand to answer any questions you may have, support you and keep you updated at all stages of the buying process.

BUYING WITH CONFIDENCE

Rest assured, all properties at Home10 benefit from a 10 year NHBC guarantee. Furthermore, to make sure your new home is finished to the highest quality and ready for you to move into hassle free on the day of completion, an independent inspection will be undertaken by our appointed Customer Care specialist in advance of completion.

POST COMPLETION AFTER CARE

We have appointed a new homes customer care specialist, After Build, to provide you with a professional and comprehensive after care service for the first two years after legal completion.

After Build will meet with you on or before the day of legal completion to introduce themselves and walk you through your new home demonstrating how it works.


They will provide a single point of contact including for out of hours emergency.













FIND OUT MORE
0344 892 0227
HOME10LEYTON.CO.UK



