Picasso Place

STUDIO, ONE AND TWO BEDROOM APARTMENTS









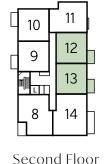
The Breuer – Plot 5

Kitchen 2.25m x 2

Living/Dining Area 5.39m x 3

Total area

2.25m x 2.02m 7'4" x 6'6" 5.39m x 3.83m 17'7" x 12'6" **38.2 sq. m. 411 sq. ft..**





26

27

28



The Hadid A - Plots 6, 12, 13, 18, 23 & 27

 Kitchen/Living/
Dining Room
 $7.02m \times 3.50m$ $23'0" \times 11'5"$

 Bedroom
 $3.60m \times 3.52m$ $11'8" \times 11'5"$

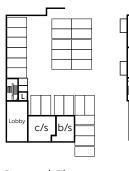
 Total area
 50.4 sq. m.
 543 sq. ft.

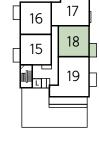


21 22 23 24

First Floor

Fourth Floor

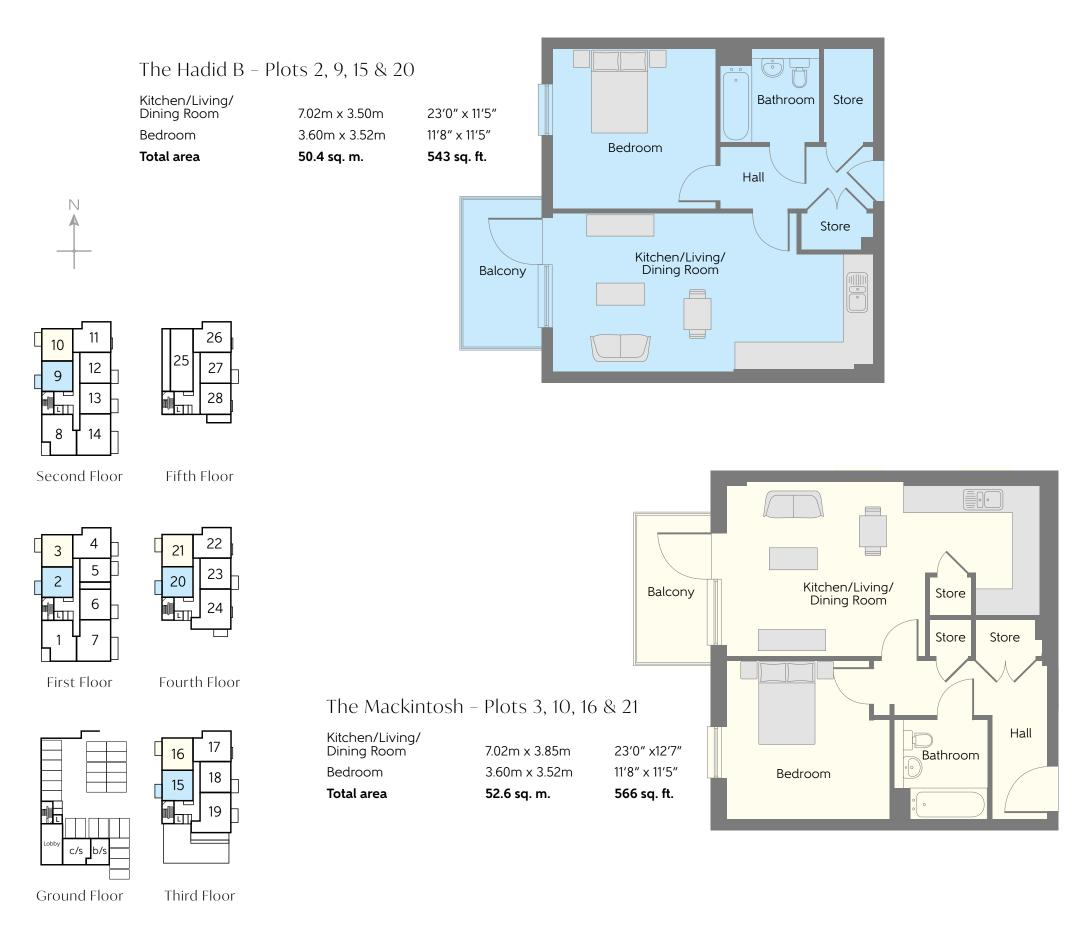




Ground Floor Third Floor

c/s - cycle store b/s - bin store L - Lift

Furniture arrangements are for illustrative purposes only. Items are not included, nor to scale.



c/s - cycle store b/s - bin store L - Lift

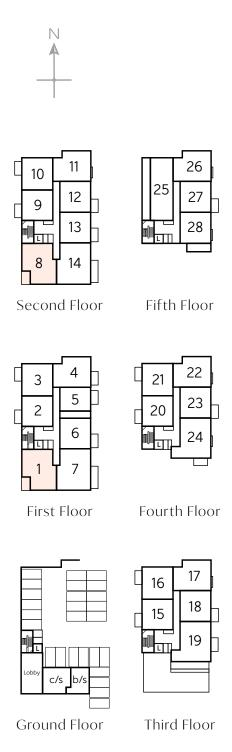
Furniture arrangements are for illustrative purposes only. Items are not included, nor to scale.

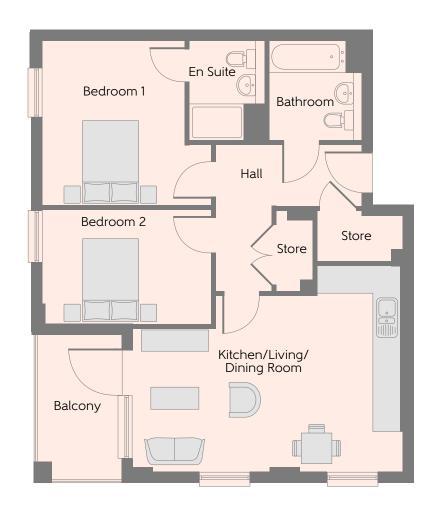


c/s - cycle store b/s - bin store L - Lift

Bedroom Total area

Furniture arrangements are for illustrative purposes only. Items are not included, nor to scale.





The Starck - Plots 1 & 8

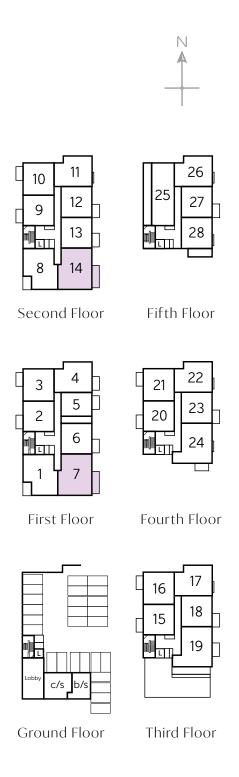
c/s - cycle store b/s - bin store L - Lift

$Furniture\ arrangements\ are\ for\ illustrative\ purposes\ only.\ Items\ are\ not\ included,\ nor\ to\ scale.$



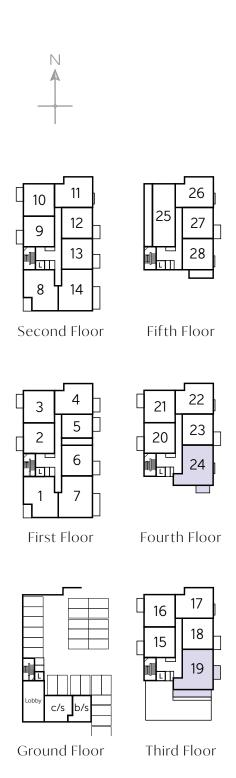
The Ingels - Plots 7 & 14

Total area	72.5 sq. m.	780 sq. ft.
Bedroom 2	3.65m x 2.80m	12'0" x 9'2"
Bedroom 1	3.60m x 3.37m	11'8" x 11'1"
Kitchen/Living/ Dining Room	7.84m x 3.25m	25'6" x 10'7"



c/s - cycle store $\,$ b/s - bin store $\,$ L - Lift

$Furniture\ arrangements\ are\ for\ illustrative\ purposes\ only.\ Items\ are\ not\ included,\ nor\ to\ scale.$



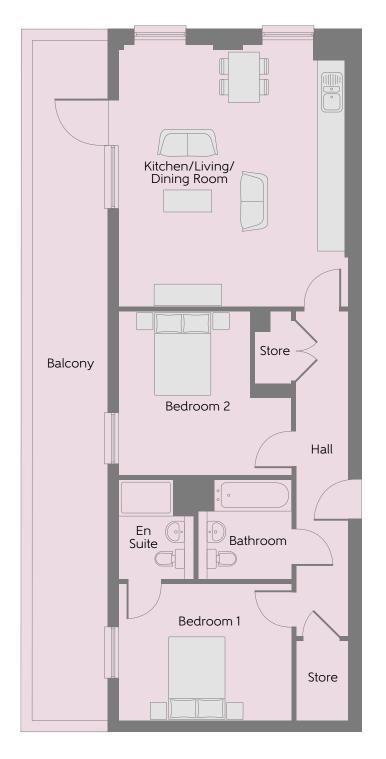


The Wright - Plots 19 & 24

Total area	71.2 sq. m.	766 sq. ft.
Bedroom 2	3.77m x 2.42m	12′5" x 8′0"
Bedroom 1	4.78m x 2.82m	15′8″ x 9′3″
Kitchen/Living/ Dining Room	6.40m x 4.78m	21′0″ x 15′8″

c/s - cycle store b/s - bin store L - Lift

$Furniture\ arrangements\ are\ for\ illustrative\ purposes\ only.\ Items\ are\ not\ included,\ nor\ to\ scale.$



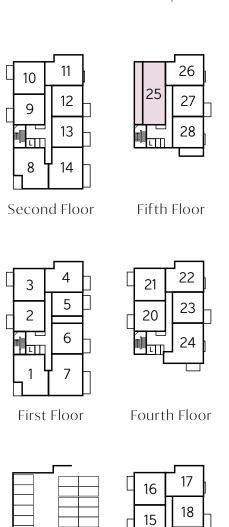
The Llewellyn - Plot 25

 Kitchen/Living/
 5.77m x 5.06m
 19'0" x 16'6"

 Bedroom 1
 3.80m x 3.02m
 12'5" x 9'9"

 Bedroom 2
 3.80m x 3.60m
 12'5" x 11'8"

 Total area
 75.2 sq. m.
 809 sq. ft.



Ground Floor

19

Third Floor

c/s - cycle store b/s - bin store L - Lift

Furniture arrangements are for illustrative purposes only. Items are not included, nor to scale.

Specification

FINISHES

Ceilings

Skirting Architrave

Entrance Doors Internal Doors

Ironmongery

Walls Window Cills Apartments

1 & App.	3 Be Apa	
•	•	
•	•	
•	•	
•	•	
•	•	

KITCHEN

Appliance Extractor	System 3 - MEV Ceiling Mounted Fan inc Humidistat	•	•
Carcass	Premium Grade 18 colour matched carcass.	•	•
Frontals	Bellway Group "Band B" Choice	•	•
Units	Frontal Matching Table Ends	•	•
Worktops	40mm Square Edge worktops with upstands	•	•
Splashback	S/S Over Hob 600mm wide from worktop to underside of extractor Hood	•	•
Kitchens Sink	Linear (EL9502/TAF3CM) 1 bowl S/S sink with waste kit & Chrome tap	•	•
Appliances Oven	Under counter Oven (ZHC 60156X)	•	•
Appliances Hob	4 Burner Electric Hob	•	•
Dishwasher	Dishwasher included	•	•
Extract Hood	Integrated Chimney Hood (ZHC 60156X)	•	•
Appliance Fridge Freezer	Fridge Freezer included	•	•
Appliance Washing Machine	Washing machine included	•	•

WETROOMS

Bathroom - WC	Roca DEBBA (A347996000) Back to wall Concealed Cistern Duplo WC L 820 4.51 Flush	•	•
Bathroom - Basin	Roca Debba 500 x 420 basin, one tap hole - Semi pedestal	•	•
Bathroom - Bath	Roca Debba Malaga 1700 x 700 2TH	•	•
Bathroom - Brassware	Bristan Chrome (BWY PS BAS C) Pisa Basin Kixwer with Clicker Waste	•	•

MECHANICAL

Boiler	Electric Boiler	•	•
Controls	Myson Touch 2 Wifi Thermostat	•	•
Radiators	Underfloor heating circuits	•	•
Heated Towel Rails	Electric Only - 1200mm x 600mm (Bathrooms) & 1200mm x 500mm (En Suites)	•	•
Ventilation	Window Trickle Ventilators with Mechanical Extract Fans (system 3) CMEV	•	•

ELECTRICS

Safety - Fire	Deta white (1163) Mains Connected Smoke alarms	•	•
Safety - Heat	Deta White (1165) Heat Detector - Kitchen	•	•
Consumer Units	Electrium white (NUMB10HIFWNR/NMB15HIFWNR)	•	•
Sockets & Switches	Electrium VOLEX or DETA White fittings	•	•
Shaver Point	En suites & Bathroom	•	•
Lighting	Electrium (D6677NR) Pendant Fitting to Habitable Rooms	•	•
Lighting - Kitchen	Downlighters Electrium Appleby (D1065WHNR-W)	•	•
Lighting Bathroom & En Suites	Downlighters Electrium Appleby (D1065WHNR-W)	•	•
Media	Electrium - 1x Satellite, 2x Aerial, 1x BT, 1x DAB, 2x Double Sockets & 1x CAT5 E**	•	•
Communications - TV	TV Point to Lounge & Bed 1	•	•
Communications - Voice	Telephone Point to Lounge/Diner	•	•
Communications - Data	CAT 5 Network Point to Lounge	•	•
Communications - Access	Audio Entry System	•	•
Broadband	Ultrafast Fibre Connectivity Openreach	•	•

EXTERNALS

Shared Parking Areas	Bitmac Black *	•	•
Balcony	Balcony **	•	•

Crown White Matt Emulsion
Crown White Matt Emulsion

White Satinwood MDF Single Grooved 94 x 14.5mm

White Satinwood Vertical 5 Panel Door (Check Fire Rating)


Apartment - White Satinwood inner & Grey (RAL 7047) (Fire Rated Solid Core)

White Satinwood MDF Single Grooved 69 x 18mm

White Gloss MDF

SAA Door Furniture

Make your new home as individual as you are with Additions







Every Bellway home comes with high quality fittings as standard, but to add that personal touch you can also choose to upgrade from our range of options to make sure your new home feels distinctly different.

Most important of all, because we recognise that you want your new home to reflect your personal taste from day one, we will make sure that all your Additions choices are expertly fitted and finished by the time you move in.

Choose from our range of Additions options covering:

Kitchens

- Upgraded integrated or freestanding washer/dryer
- Upgraded integrated fridge/freezer
- Upgraded integrated or freestanding dishwasher
- Upgraded integrated or freestanding washing machine
- Upgrade to composite worktops
- Double oven
- Upgrade hob

Flooring

• Selection of carpets, Vinyl or laminate

Tiling

- Full and half height tiling
- Comprehensive upgrade options

Electrical

- Additional sockets
- Additional switches
- Chrome sockets
- Chrome switches
- Under-unit lighting
- Recessed lighting
- BT and TV points

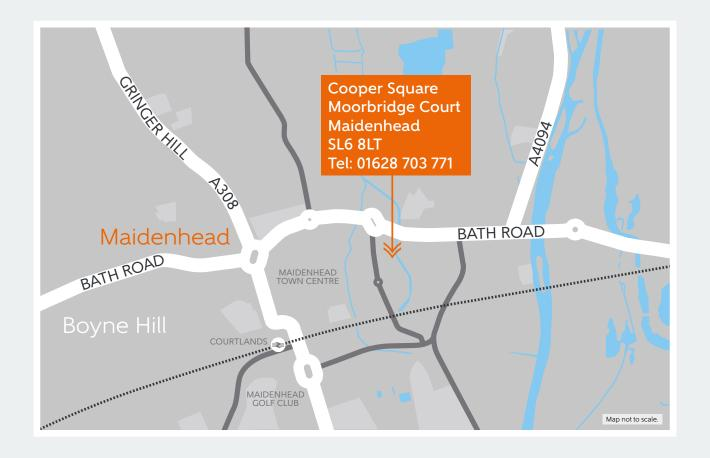
Miscellaneous

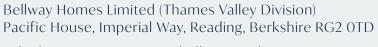
Wardrobes

Although we make every effort to ensure that as many Additions choices as possible are available to you, not every development offers all the range shown. Please be aware that orders can only be accepted up to certain stages of the construction process. Therefore we recommend that you consult our Sales Advisor.



How to find us





Telephone: 0118 933 8021 bellway.co.uk

