

PRESENTS






WELCOME TO



Tennyson Fields is a stunning development of two, three, and four bedroom homes on the north eastern side of the town in a quiet, residential area, designed with people at its heart: a modern, community for all ages and stages of life. With a range of homes to choose from, you can be sure that your new home has been planned with you in mind. Louth is popular for a good reason: it has good local schools, plenty of open space and sits within one of the loveliest landscapes in East Lincolnshire.



THIS IS THE LOVELL LIFE



When you buy a house in Tennyson Fields you're not buying somewhere to live – you are buying a home. Choose from two, three, or four bedroom homes all of which are designed to be in keeping with Louth's architectural heritage. Quality is our watchword and we build to the highest standards. Each home has been thoughtfully created with contemporary lifestyles in mind and so, regardless of your stage in life, there will be one to suit you at Tennyson Fields. And, of course, the final touches that give a house that really personal feel are yours to choose so it feels like home as soon as you step over the threshold.

All of our homes are of extremely high quality and specification. Combining carefully considered contemporary design with rigorous build quality, Lovell homes are designed with flair, character and attention to detail. We want your home to be interesting, inviting and individual so we understand how important it is for new homeowners to be able to choose those furnishings and fittings to reflect their lifestyle and personality. Choosing from our Inspirations* range, we are able to offer a wide range of finishing touches, expertly installed by our skilled tradesmen. You can express your personal preferences by adding upgrades and enhancements to your new home.

But remember, the earlier you reserve your new home, the more choice you'll have.

Ask our Sales Executives for more details on our Inspirations range.







At Lovell we believe your home should be more than about the right place at the right price. It should also reflect your personality and tastes.

That's why every Lovell home has Style, Quality and Value (or SQV, as we call it) built-in from the start, making your new home somewhere you'll be proud to call your own.

S INSPIRING STYLE

A Lovell home is well-known for contemporary design and featuring the latest in stylish fixtures and fittings, but that's not all. With the Lovell Inspirations range you can add all sorts of extras to make it truly your own.

UNRIVALLED QUALITY

We are particularly proud of the superior specification and workmanship every one of our properties offers, with a rigorous attention to detail you'll simply love.

EXCEPTIONAL VALUE

But most of all, you'll love how surprisingly affordable and easy to own a Lovell home can be, especially with the range of purchase options available.




A JEWEL IN LINCOLNSHIRE'S CROWN

Standing at the gateway to the Lincolnshire Wolds, Louth is a jewel in the county's crown. A picturesque market town with a modern outlook, Louth has developed a reputation as a haven for lovers of good food, with a range of independent retailers and weekly markets to choose from. The particular charm of the town lies in its Georgian and Victorian architecture, dominated by the parish church of St James' which boasts one of England's finest medieval spires. Tennyson, one of the country's most famous poets, was educated in Louth and gives his name to our latest development.





OUT AND ABOUT



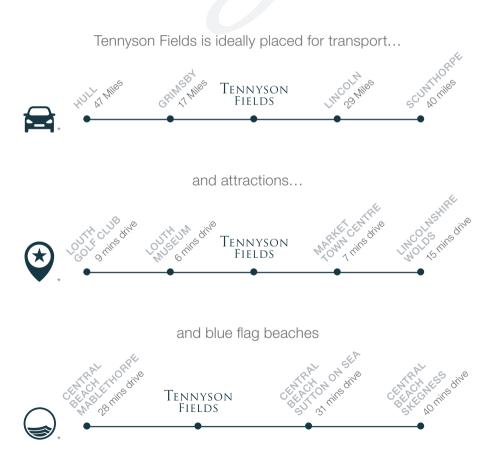
The Lincolnshire Wolds are an Area of Outstanding Natural Beauty and its countryside is a magnet for walkers, riders and cyclists. The area has a rich heritage and nowhere is this better demonstrated than in the historic villages and market towns scattered across the Wolds with attractions like the Claythorpe Watermill and Wildfowl Garden, and Hubbard's Hills, just outside Louth.

To the east lies the Lincolnshire coast with its blue flag beaches, such as Mablethorpe; to the north, Hull, City of Culture, with its bustling quayside cafes, bars and shops, is only an hour's drive away; and Lincoln, to the south west, has something for everyone: the Brayford Waterfront boutique shops and restaurants; its vibrant cultural quarter, and its history and heritage.





IDEALLY LOCATED



^{*} Distances taken from Google Maps.

FROM THE SOUTH

Exit the A1 at Newark onto the A46 towards Lincoln. On reaching Lincoln, follow the A46 north of the city. Take the A158 to Wragby and Louth. At Wragby, bear left onto to the A157 to Louth. At the roundabout on the edge of Louth, take the first exit onto the A16. At the next roundabout, take the second exit into North Holme Road and then turn right onto the B1520 Grimsby Road. On reaching St James Church after about a mile, turn left onto Eastgate which leads into Eastfield Road. After another half a mile Chestnut Drive and Tennyson Fields can be found on the right.

FROM THE NORTH

Exit the A1 at Markham Moor and join the A57 to Lincoln.

At the junction with the A46, take the first exit travelling east along the A46 and then take the A158 to Wragby and Louth. From Wragby, follow the directions opposite.



HOW TO PURCHASE

Buying a new Lovell home couldn't be easier. Follow our guide and you'll be home in no time!



CHOOSE AND RESERVE

Secure your new home with a reservation fee which goes towards the total purchase price. It's then reserved in your name while the legal processes are completed.



KEEPING THINGS MOVING

Pass our Sales Executive your solicitor's details so that we can send on the contract documents. Arrange your mortgage if you need one. You can do this yourself or we can put you in touch with an Independent Financial Advisor to help.



EXCHANGING CONTRACTS

Once you've had your formal mortgage offer, your solicitor will inform you when it's time to exchange contracts.
You will now pay your deposit, which will be sent to us with your signed contract.



NEARLY THERE

Under the terms of the contract we need to allow time for financial completion. Once this has happened, we will ask your solicitor to request funds and pay the balance of the purchase price. The deeds are transferred into your name and you now own your new Lovell home!



MOVING IN

We will arrange for your meters to be read on the day of legal completion. Our Sales Executive will hand you the keys and a handover certificate.

The direction your new home faces, its exterior details and construction materials may differ from what you see in this brochure. Individual features such as kitchen and bathroom layouts, doors and windows may vary. The illustrations used throughout are indicative and may be subject to change. For detailed information on individual plots, ask our sales staff. The dimensions in the brochure are within 50mm (2") but shouldn't be used as an accurate basis for furnishings, furniture or appliance spaces. You will need to take actual measurements. Specification details are subject to change without prior notice. Should a replacement be required, this will be to an equal or higher standard. Consequently these particulars represent a general guide only and cannot be relied upon as accurately describing and of the Specified Matters prescribed by any order made under Consumer Protection from Unfair Trading Regulations 2008 (CPRs). Tennyson Fields is a marketing name and may not form part of the final postal address. This brochure is a purchasing guide and does not form a contract, part of a contract or a warranty. Details are correct at time of going to print.





THE SPECIFICATION



	CAISTOR	CLIFFORD	HENBURY	LANSDOWN	MILFORD	NEWBURY	PUTTENHAM	REDBOURNE	ROSEBERRY	TATTENHOE
10 Year NHBC Warranty	•	•	•	•	•	•	•	•	•	•
Kitchen										
Choice of Symphony Kitchen Units*	•	•	•	•	•	•	•	•	•	•
Soft Close Doors and Drawers	•	•	•	•	•	•	•	•	•	•
Choice of 40mm Post-formed Worktops and Upstand*	•	•	•	•	•	•	•	•	•	•
1.5 Bowl Stainless Sink to Kitchen	•	•	•	•	•	•	•	•	•	•
Chrome Mixer Tap to Kitchen	•	•	•	•	•	•	•	•	•	•
Single Bowl Stainless Sink to Utility									•	•
Zanussi Brushed Steel Single Electric Oven	•		•							
Zanussi Brushed Steel Double Electric Oven		•		•	•	•	•			
Bosch Brushed Steel Double Electric Oven			_		_	_	_	•	•	•
Zanussi Brushed Steel 4 Ring Gas Hob	•	•	•	•	•	•	•		_	
Bosch Brushed Steel 5 Ring Gas Hob Brushed Steel Splashback to Hob		•							•	
Electrolux Brushed Steel Chimney Hood		•	•	•	•	•		•		
Bosch Brushed Steel Chimney Hood										
Bosch Island Hood								_	•	
Zanussi Integrated Fridge Freezer				•						
Zanussi Integrated Pringe Preszer Zanussi Integrated Dishwasher		_						•	•	•
Zandosi integrated Distiwasi of									_	-
Bathroom										
Ideal Standard Sanitaryware	•	•	•	•	•	•	•	•	•	•
Chrome Towel-rail to Bathroom		•		•	•	•	•	•	•	•
Choice of Porcelanosa Tiling*	•	•	•	•	•	•	•	•	•	•
Ü										
Cloakroom										
Ideal Standard Sanitaryware	•	•	•	•	•	•	•	•	•	•
Choice of Porcelanosa Tiling*	•	•	•	•	•	•	•	•	•	•
En-Suite										
Ideal Standard Sanitaryware			•	•	•	•	•	•	•	•
Mira Shower			•	•	•	•	•	•	•	•
Choice of Porcelanosa Tiling*			•	•	•	•	•	•	•	•
Chrome Towel-rail to En-Suite								•	•	•

Florida	CAISTOR	CLIFFORD	HENBURY	LANSDOWN	MILFORD	NEWBURY	PUTTENHAM	REDBOURNE	ROSEBERRY	TATTENHOE
Electrics										
White Slimline Sockets and Switches and Media Plate	•	•	•	•	•	•	•	•	•	•
Fibre / Broadband	•	•	•	•	•	•	•	•	•	•
BT Points to Lounge, Bedroom 1 and Downstairs Store	•	•	•							•
TV Point to Lounge and Bedroom 1 Outside Light to Front of Property	•	•	•	•	•	•	•	•	•	
Under Unit LED Lighting in Kitchen		•				•				
Chrome Downlighters to Kitchen	•		•	•	•	•		•	•	
Chrome Downlighters to Rathroom									•	
Chrome Downlighters to En-Suite				_				•	•	•
Shaver Socket to Bathroom								•	•	•
Shaver cooker to Barmoom										
Internal and Decoration										
Combination Boiler	•	•	•	•	•	•	•			
Cylinder and Boiler								•	•	•
Stelrad Elite Radiators	•		•							
Stelrad Compact Radiators		•		•	•	•	•	•	•	•
Walls/Ceiling in White Emulsion	•	•	•	•	•	•	•	•	•	•
White Satinwood Finish to Internal Joinery	•	•	•	•	•	•	•	•	•	•
6 Panel Internal Doors in White Finish	•		•							
5 Panel Internal Doors in White Finish		•		•	•	•	•	•	•	•
Chrome Ironmongery	•	•	•	•	•	•	•	•	•	•
Symphony Wardrobes to Bedroom 1										•
External										
White UPVC Windows										
White UPVC French Door	•	•	•	•	•			•	•	
Outside Tap to Rear										
Turf/Soft Landscaping to Front Garden	•			•	•	•			•	
Turf to Rear Garden										
Cycle Store		•	•	•						
Cycle Stole	•	•	•	•	•	•	•			

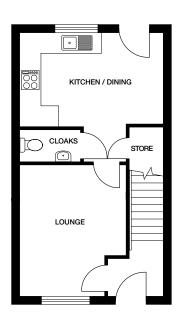




CAISTOR

2 bedroom home

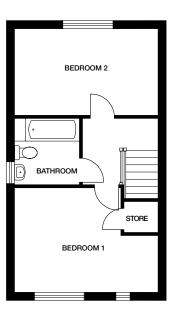
Plots 103, 104, 106, 107, 122, 123, 168, 169, 201, 202



Ground floor

Kitchen / Dining 4347mm x 2890mm 14' 3" x 9' 6" **Lounge** 3247mm x 4082mm 10' 8" x 13' 5"

Cloaks 1802mm x 1000mm 5′ 11″ x 3′ 3″



First floor

 Bedroom 1
 4347mm x 3212mm
 14' 3" x 10' 6"

 Bedroom 2
 4347mm x 2660mm
 14' 3" x 8' 9"

 Bathroom
 1985mm x 2100mm
 6' 6" x 6' 11"

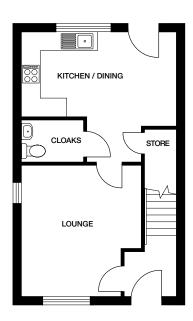




CLIFFORD

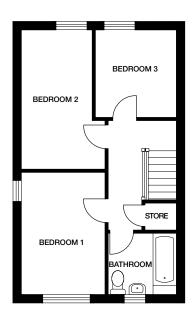
3 bedroom home

Plots 105, 108, 109, 110, 121, 167, 170, 200



Ground floor

Kitchen / Dining 5022mm x 2770mm 16′ 6″ x 9′ 1″ Lounge 3922mm x 4252mm 12′ 10″ x 13′ 11″ Cloaks 2000mm x 1400mm 6′ 7″ x 4′ 7″



First floor

 Bedroom 1
 2712mm x 3975mm
 8' 11" x 13' 1"

 Bedroom 2
 2712mm x 4547mm
 8' 11" x 14' 11"

 Bedroom 3
 2647mm x 2831mm
 8' 8" x 9' 4"

 Bathroom
 2210mm x 1975mm
 7' 3" x 6' 6"





HENBURY

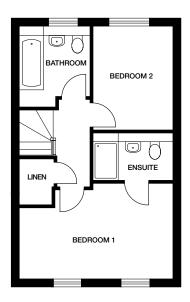
2 bedroom home

Plots 119, 120, 158, 159, 160, 171, 172, 173, 178, 179, 193, 194, 195, 196, 197, 198, 209, 210



Ground floor

Kitchen / Dining 4685mm x 3520mm 15′ 4″ x 11′ 7″ **Lounge** 3555mm x 4202mm 11′ 8″ x 13′ 9″ **Cloaks** 1084mm x 1654mm 3′ 7″ x 5′ 5″



First floor

 Bedroom 1
 4685mm x 2935mm
 15' 4" x 9' 8"

 En suite
 2416mm x 1457mm
 7' 11" x 4' 9"

 Bedroom 2
 2416mm x 3217mm
 7' 11" x 10' 7"

 Bathroom
 2156mm x 2442mm
 7' 1" x 8'

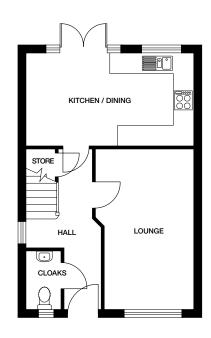




LANSDOWN

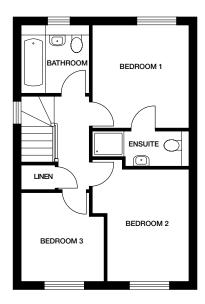
3 bedroom home

Plots 115, 116, 117, 118, 127, 128, 134, 135, 137, 138, 191, 192, 205, 206, 222, 223, 229, 230, 234, 235



Ground floor

Kitchen / Dining 5248mm x 2862mm 17' 3" x 9' 5" **Lounge** 3136mm x 4973mm 10' 3" x 16' 4" **Cloaks** 1000mm x 1750mm 3' 3" x 5' 9"



First floor

 Bedroom 1
 3085mm x 3175mm
 10'1" x 10'5"

 En suite
 2042mm x 1097mm
 6'8" x 3'7"

 Bedroom 2
 2624mm x 3450mm
 8'7" x 11'3"

 Bedroom 3
 2525mm x 2725mm
 8'3" x 8'11"

 Bathroom
 2060mm x 2050mm
 6'9" x 6'9"

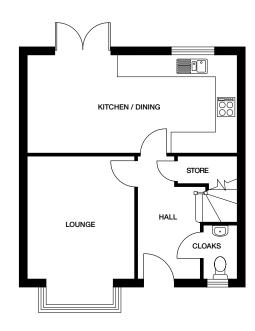




MILFORD

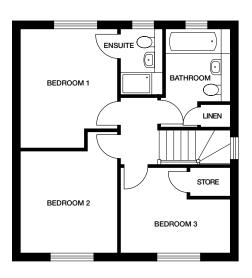
3 bedroom home

Plots 101, 111, 126, 132, 139, 142, 146, 150, 151, 155, 157, 162, 166, 175, 180, 181, 184, 186, 188, 204, 207, 213, 214, 219, 238



Ground floor

Kitchen / Dining 6485mm x 3019mm 21' 3" x 9' 11" Lounge 3314mm x 3766mm 10' 10" x 12' 4" Cloaks 1006mm x 1629mm 3' 4" x 5' 4"



First floor

 Bedroom 1
 2995mm x 3697mm
 9' 10" x 12' 2"

 En suite
 1334mm x 1995mm
 4' 5" x 6' 7"

 Bedroom 2
 2995mm x 3145mm
 9' 10" x 10' 4"

 Bedroom 3
 3397mm x 2607mm
 11' 2" x 8' 7"

 Bathroom
 1970mm x 3076mm
 6' 6" x 10' 1"

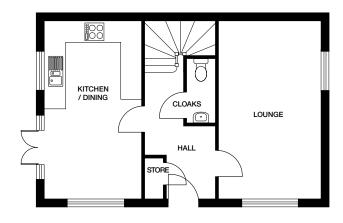




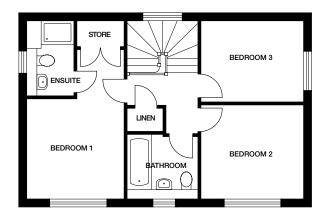
NEWBURY

3 bedroom home

Plots 102, 113, 124, 131, 136, 141, 143, 144, 154, 164, 165, 189, 203, 212, 220, 224, 236, 237



Window on staircase not applicable to plots 143 and 236.



Ground floor

Kitchen / Dining 2971mm x 5462mm 9' 9" x 17' 11" Lounge 3155mm x 5473mm 10' 4" x 17' 11" Cloaks 903mm x 2046mm 3' x 6' 9"

First floor

 Bedroom 1
 3028mmx5462mm
 9'11"x17'11"

 En suite
 1410mmx2280mm
 4'8"x7'6"

 Bedroom 2
 3212mmx2910mm
 10'6"x9'7"

 Bedroom 3
 3212mmx2470mm
 10'6"x8'1"

 Bathroom
 2184mmx1970mm
 7'2"x6'6"

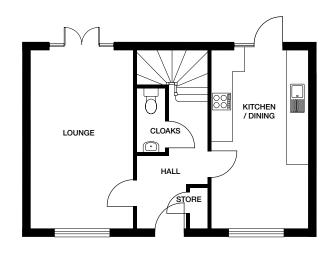


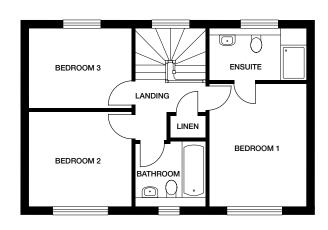


PUTTENHAM

3 bedroom home

Plot 199





Ground floor

Kitchen / Dining 2971mm x 5473mm 9' 9" x 17' 11" **Lounge** 3155mm x 5473mm 10' 4" x 17' 11" **Cloaks** 894mm x 2026mm 2' 11" x 6' 8"

First floor

 Bedroom 1
 3018mm x 3809mm 9' 11" x 12' 6"

 En suite
 3018mm x 1550mm 9' 11" x 5' 1"

 Bedroom 2
 3202mm x 2900mm 10' 6" x 9' 6"

 Bedroom 3
 3202mm x 2460mm 10' 6" x 8' 1"

 Bathroom
 2176mm x 1950mm 7' 2" x 6' 5"

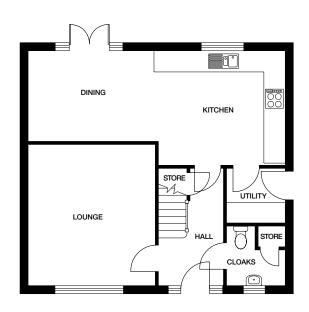


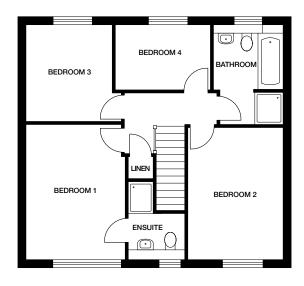


REDBOURNE

4 bedroom home

Plots 112, 125, 129, 145, 161, 190, 211, 215, 218, 221, 226, 232, 233, 240





Ground floor

Kitchen / Dining 7948mm x 3550mm 26′1″ x 11′8″

 Utility
 1750mm x 1727mm
 5' 9" x 5' 8"

 Lounge
 3894mm x 4354mm
 12' 9" x 14' 3"

 Cloaks
 1750mm x 1798mm
 5' 9" x 5' 11"

First floor

 Bedroom 1
 3058mm x 4192mm
 10' x 13' 9"

 En suite
 1793mm x 2385mm
 5' 11" x 7' 10"

 Bedroom 2
 2911mm x 4124mm
 9' 7" x 13' 6"

 Bedroom 3
 2640mm x 2988mm
 8' 8" x 9' 10"

 Bedroom 4
 3032mm x 1977mm
 9' 11" x 6' 6"

 Bathroom
 2090mm x 3056mm
 6' 10" x 10'



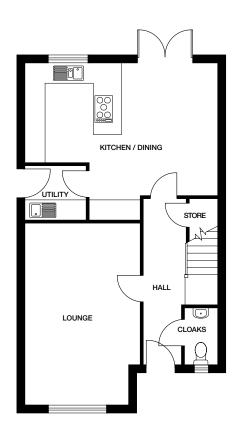
Dimensions stated are within 50mm (2") but should not be used as a basis for furnishings, furniture or appliance spaces etc. Dimensions for such purposes must be verified against actual site measurements. Please note the handing of plots may vary from the floor plans shown. Please check individual plot details with our sales team. Mar 23.



ROSEBERRY

4 bedroom home

Plots 133, 140, 147, 149, 152, 156, 163, 174, 176, 177, 185, 187, 227, 228,



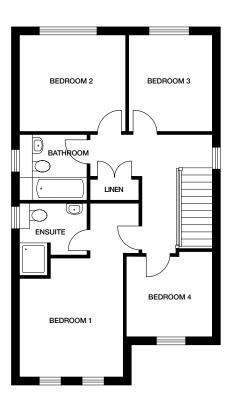
Ground floor

Kitchen / Dining 5922mm x 4122mm 19′ 5″ x 13′ 6″

Utility 1835mm x 1695mm 6' x 5' 7"

Lounge 3558mm x 5650mm 11' 8" x 18' 6"

Cloaks 960mm x 1760mm 3' 2" x 5' 9"



First floor

 Bedroom 1
 3110mm x 3659mm
 10' 2" x 12'

 En suite
 2053mm x 2257mm
 6' 9" x 7' 5"

 Bedroom 2
 3276mm x 2995mm
 10' 9" x 9' 10"

 Bedroom 3
 2560mm x 2995mm
 8' 5" x 9' 10"

 Bedroom 4
 2720mm x 2720mm
 8' 11" x 8' 11"

 Bathroom
 2060mm x 2060mm
 6' 9" x 6' 9"

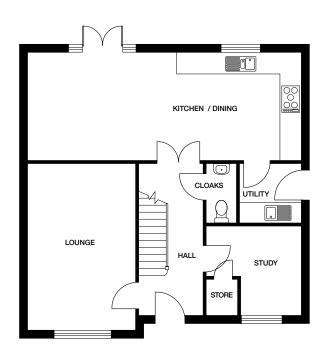




TATTENHOE

4 bedroom home

Plots 114, 130, 148, 153, 182, 183, 208, 216, 217, 225, 231, 239, 241



Ground floor

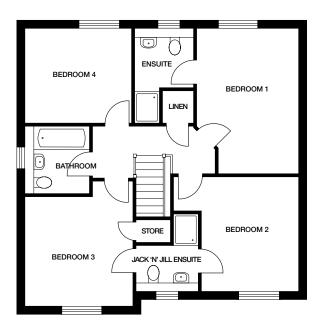
 $\textbf{Kitchen/Dining} \quad 8510 \text{mm} \times 3375 \text{mm} \quad 27' \ 11'' \times 11' \ 1''$

Utility 1875mm x 1865mm 6' 2" x 6' 1"

Lounge 3297mm x 5154mm 10′ 10″ x 16′ 11″

Study 2908mm x 2747mm 9' 6" x 9'

Cloaks 930mm x 1865mm 3' 1" x 6' 1"



First floor

Bedroom 1 3147mm x 4549mm 10' 4" x 14' 11"

En suite 1870mm x 2940mm 6' 2" x 9' 8"

Bedroom 2 3002mm x 3531mm 9' 10" x 11' 7"

Bedroom 3 3344mm x 3372mm 11' x 11' 1"

Jack 'n' Jill En suite 1978mm x 2388mm 6' 6" x 7' 10"

Bedroom 4 3307mm x 2940mm 10′10″ x 9′8″

Bathroom 1980mm x 2125mm 6' 6" x 7'





Chestnut Drive, Louth, Lincolnshire LN11 7AX

Tel: 01507 623 771

Email: sales.tennysonfields@lovell.co.uk







