

56 Fleetwood Road

Southport


Council Tax band: G

Tenure: Freehold

EPC Energy Efficiency Rating: C

EPC Environmental Impact Rating:

- Exceptional Detached Family Home
- Optimised for Eco-Efficiency
- Four Large Bedrooms
- Contemporary Open Plan Kitchen / Dining Room
- Accommodation Over Three Floors
- Impressive Orangery With Log Burner
- Two Additional Loft Rooms
- Spacious Self Contained Annex
- Spectacular Gardens
- Integral Double Garage



FRONT GARDEN

Large paved driveway providing off road parking spaces for numerous vehicles leading to a large integral double garage with electrically operated, remote controlled door plus solar compatible electric car charging point.

GARDEN

To the rear of the property are stunning, beautifully maintained grounds with pathways to both sides, a raised paved terrace and steps down to landscaped lawn surrounded by abundantly stocked borders. There is also a spacious multiuseage annex, greenhouse and garden shed.

GARAGE

Double Garage

Double garage with automated, remote controlled door.

DRIVEWAY

4 Parking Spaces

Spacious, paved driveway providing off road parking for numerous vehicles and wall mounted electric vehicle charging point.





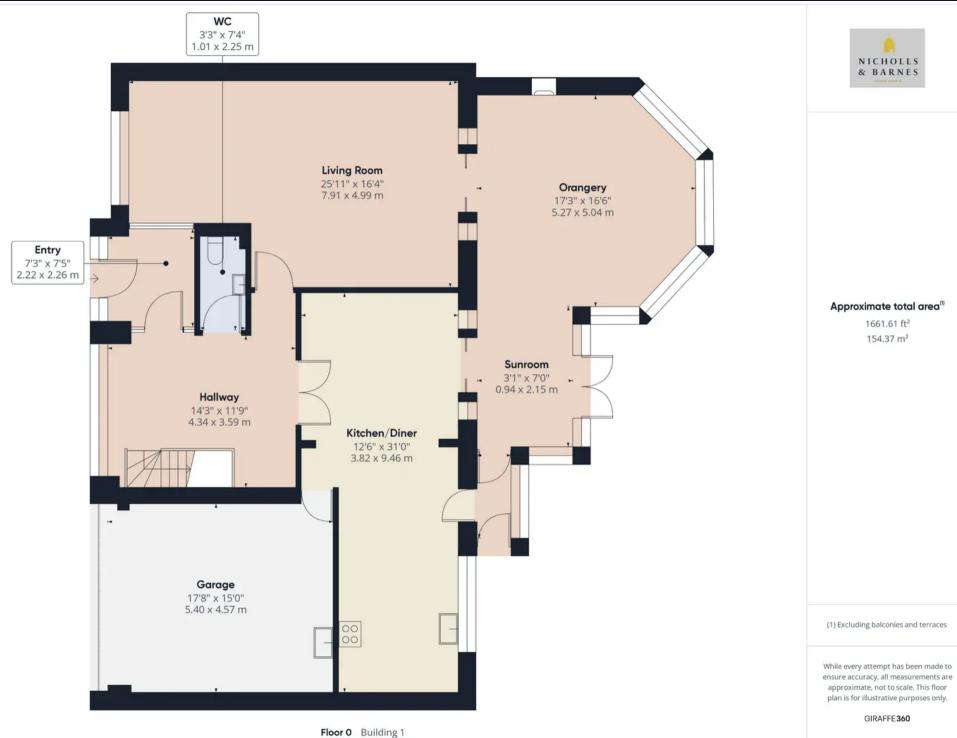




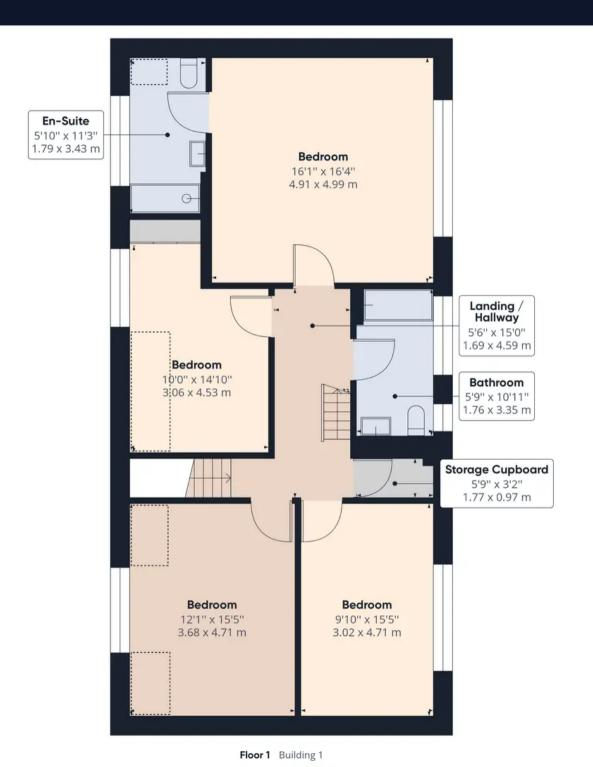








GIRAFFE360



GIRAFFE360



Approximate total area⁽¹⁾

992.15 ft² 92.17 m²

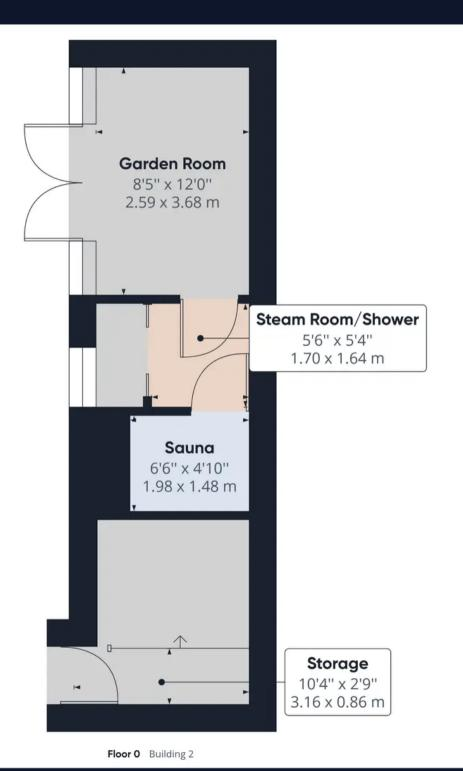
Reduced headroom

61.47 ft² 5.71 m²

(1) Excluding balconies and terraces

(:) Reduced headroom (below 1.5m/4.92ft)

While every attempt has been made to ensure accuracy, all measurements are approximate, not to scale. This floor plan is for illustrative purposes only.





Approximate total area⁽¹⁾

276.56 ft² 25.69 m²

(1) Excluding balconies and terraces

While every attempt has been made to ensure accuracy, all measurements are approximate, not to scale. This floor plan is for illustrative purposes only.

GIRAFFE360



Floor 2 Building 1



Approximate total area(1)

340.82 ft² 31.66 m²

Reduced headroom

80.85 ft² 7.51 m²

(1) Excluding balconies and terraces

Reduced headroom (below 1.5m/4.92ft)

While every attempt has been made to ensure accuracy, all measurements are approximate, not to scale. This floor plan is for illustrative purposes only.

GIRAFFE360



Nicholls and Barnes

Nicholls & Barnes Estate Agents, 43 Hoghton Street, Southport PR9 0PG

01704 541 414 • sales@nichollsandbarnes.net • nichollsandbarnes.net



