



# WELCOME TO PEGASUS WOOBURN BALES

Wooburn Bales is in the heart of Wooburn Green on the River Wye in Buckinghamshire. This scenic and historic village nestles among the Chiltern Hills, offering a sociable lifestyle centered on The Green with charming pubs, restaurants, cafés and shops.

Truly offering the best of both worlds, the village's proximity to towns including Henley and Marlow – not to mention its fast and easy access to London and Oxford – means you are perfectly placed to enjoy rural life and the cultural riches of the city.

Pegasus Wooburn Bales honours the area's heritage as an ancient centre of paper milling – and makes the most of views across the stunning Chiltern Hills.

We are proud to introduce these beautiful homes, with their enriching communal facilities and friendly community. Come and discover the fulfilling lifestyle awaiting you at Wooburn Bales.





# **OUR COMMUNITY**

### A PLACE FOR YOU

With wellbeing at the heart of everything we do, Pegasus Wooburn Bales has been expertly crafted to nurture your comfort, contentment and wellness.

Spacious 1, 2 and 3 bedroom homes make the most of scenic views, allowing you to start the day with fresh air and natural beauty. Floor-to-ceiling windows bring daylight flooding in, while generous private balconies and a communal terrace invite you to relax outdoors with a coffee overlooking the stunning Chilterns.

Wooburn Bales is more than a beautiful home in a lovely setting. Created with the understanding that relationships are key to wellbeing, Wooburn Bales will help you make new friendships and deepen existing connections. Convivial shared spaces encourage togetherness – from the well-equipped social kitchen to the

generous communal lounge where you'll find a cosy spot for a chat, a game and a glass of wine. On warm days, take your drinks out onto the terrace - where relaxing surroundings encourage great conversation.

When you're hosting, there's no need for friends and family to go home at the end of a wonderful day. The guest suite is bookable through the dedicated Lifehost. The on-site Lifehost is here to help you get the most out of your home and become part of a flourishing community that nurture everyone.

Feeling safe and secure is a vital component of wellbeing. Wooburn Bales features an advanced security system with gated parking, video door entry and Tunstall support service, bringing you peace of mind so that you can focus on the important things in life.

4

# LOCATION

\_\_

# **GREEN AND EASY**

Wooburn Green is a traditional English village, sociably arranged around a village green. Compact and convenient to walk around, it offers excellent access to shops, pubs, restaurants, cafés, sports clubs and a medical centre.

The Chilterns curve protectively around the village, creating lovely views of hills, woods and water meadows, beckoning you to explore.

And when you wish to travel further afield, proximity to Bourne End train station and other great travel links to London and Oxford make Wooburn Green a fantastic springing-off point.

# SURROUNDING AREA

01	THE GREEN
02	BUS STOP
03	M40

# **EATING AND DRINKING**

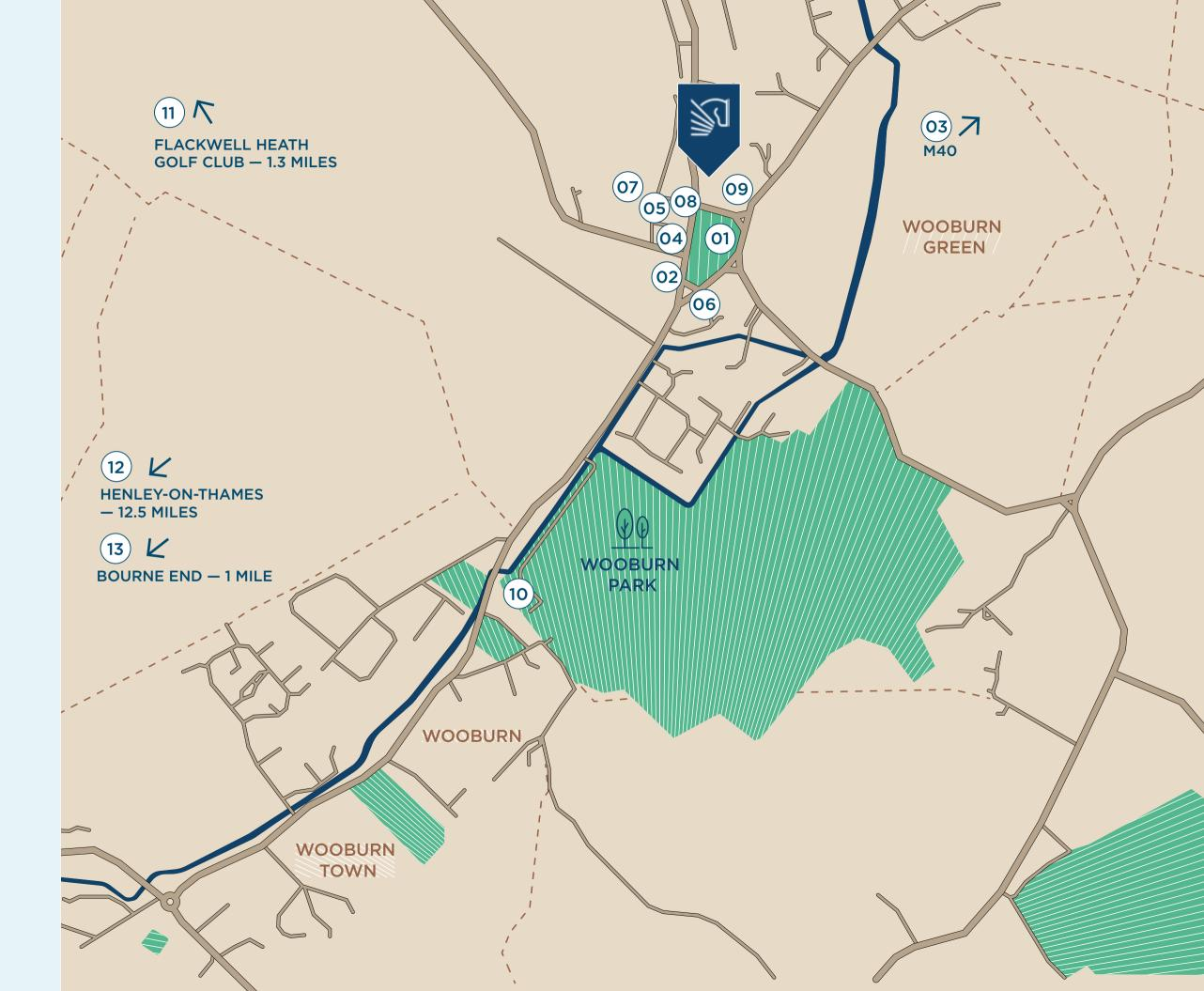
04	DOLCE VITA - ITALIAN
05	GREEN DELIGHT
06	GRAY'S INN

# **LOCAL AMENITIES**

07	WOOBURN GREEN TESCO
08	WOOBURN GREEN POST OFFICE
09	BOURNE END & WOOBURN GREEN MEDICAL CENTRE

# **PLACES TO GO**

10	WOOBURN PARK LAWN TENNIS CLUB
11	FLACKWELL HEATH GOLF CLUB
12	HENLEY-ON-THAMES
13	BOURNE END



"Heritage, history and community are at the heart of Wooburn Green."

# **ANCIENT HISTORY**

Wooburn Green is a place where history has left its mark. From St Paul's Church, dating back to the 12th Century, to the gorgeous cottages clustered around the village green, and a paper manufacturing heritage stretching back many hundreds of years, today's thriving community rests on a long and fascinating history.



# **EATING & DRINKING**

If you appreciate an exposed beam, you'll love the watering holes and eateries in and around Wooburn Green. Here, 18th Century pubs serve up roaring fires, real ales and great British food. The area's charming local restaurants bring tastes of continental Europe to the Chilterns, while its coffee shops have you covered for tea and cake.



# **DOLCE VITA**

A summer evening under the arbour at Dolce Vita with friends, a bottle of Chianti and a bowl of fresh pasta and you could almost be in Tuscany. Set on The Green, with lovely views, Dolce Vita's intimate atmosphere and personal and attentive service can elevate a delicious meal into a memorable experience – tempting you back for seconds.

# THE WALNUT TREE

Follow the Wye downstream for a mile or so, and you'll meet the River Thames. Near this confluence, The Walnut Tree pub announces that "muddy boots are welcome here" – which is lucky because the hostelry is a favourite for walkers looking for good grub and real ales in front of a roaring fire.



# LOCAL CLUBS

Whether you want to get fit, join a mindfulness class, perfect your swing or learn a new sport, Wooburn Bales offers plenty of health facilities that welcome new members. A 10-minute stroll will take you to a heated outdoor pool, and the village also has its own tennis club. Several nearby golf courses feature top-notch tuition, great views and tempting 19th holes.



# **DAVID LLOYD CLUB**

Minutes from Wooburn Bales, this friendly and inclusive health and fitness destination offers extensive facilities. There are two pools – including a heated outdoor pool – plus a spa retreat and spa garden, new gym equipment and a purposebuilt Mind and Body studio.

# **WOOBURN PARK LAWN TENNIS CLUB**

This popular tennis club is a past winner of the LTA East Regional Community Club of the Year, and for good reason. It boasts four courts with floodlights, a mini-court, practice wall, a well-appointed clubhouse and coaching for players of all ages.


### **HEDSOR GOLF COURSE**

On a plateau surrounded by mature trees, Hedsor's compact course offers players a comfortable stroll with the promise of what it calls "fascinating hazards". The club offers a pay-and-play option and monthly membership with unlimited play.

# FLACKWELL HEATH GOLF CLUB

Welcoming visitors and new members, Flackwell offers superbly well-crafted greens. The par 71 course is built on wooded undulating heathland and maintained in excellent condition. A bar and lounge afford lovely views over the Wye Valley, with Sunday roasts, quiz nights and open competitions to keep you entertained all year round.

# **ARTS & CULTURE**



# TREASURE HOUSES

Buckinghamshire's rolling hills are studded with some of England's finest and most famous historic houses – including Bletchley Park and Cliveden. Many of these precious buildings and gardens are in the care of the National Trust and are open to the public.

# **HUGHENDEN MANOR**

— Once home to Queen Victoria'

Once home to Queen Victoria's favourite Prime Minister, Benjamin Disraeli, during the Second World War Hughenden Manor housed a top-secret map-making operation. Today, visitors are welcome to explore the mansion's well-preserved interiors and 680 acres of parkland, including some of the best of the Chilterns countryside.

# **DORNEYWOOD GARDEN**

SKINET WOOD

The house at Dorneywood is a grace-and-favour home for the Secretary of State, and out of bounds to the public, but on certain days visitors are welcome to enter the exquisite 1930s-style cottage and kitchen gardens with their magnificent herbaceous borders and rose displays.


# **CLIVEDEN**

\_

This illustrious country house and estate near Taplow have been home to a Prince, two Dukes and the well-connected Astor family. Today Cliveden is one of the National Trust's most popular attractions. Tour the house, wander its extensive grounds, or spoil yourself with a spa day and high tea at the luxury hotel.

### **CHILTERN HILLS**

A designated Area of Outstanding Natural Beauty (AONB), the rolling Chilterns reward walkers with far-reaching views. Admire the panoramas from vantage points at Coombe Hill, Pulpit Hill and Watlington Hill, or roam the woodland at Low Scrubs. The chalk hills of the Chilterns are a Site of Special Scientific Interest (SSSI), offering a rare habitat for flora and fauna and great spotting opportunities for wildlife lovers.






# "Almost every part of the village enjoys lovely views of hills, woods and water meadows, beckoning you to explore. Take a friend and picnic on the banks of the River Wye, or strike out for a ramble in the Chilterns."

# QUINTESSENTIAL VILLAGE LIFE

At the heart of Wooburn Green is its picturesque village green, around which cluster vine-covered cottages, pubs and restaurants, shops and friendly cafés. Wooburn Bales places you at the heart of village life and promises a sense of each day being well spent.


14

Stylish and contemporary, yet warm and welcoming – Wooburn Bales offers a rural lifestyle in a village with a 750 year-old industrial heritage.



Like other settlements along the River Wye, Wooburn Green is an ancient centre of milling. From 1235 to 1999, Glory Mill produced corn and paper, using the river's current to power its machinery. Wooburn Bales honours this history in its name, for the mill produced 'bales' – or stacks – of paper. The building's industrial-era-inspired architecture also nods to the village's manufacturing heritage.

Step through the brick portico into a stylish reception area. An inviting, contemporary feel extends through the welcoming communal lounge, where stylish furniture and a relaxing colour scheme creates a sophisticated and cosy place to settle in and socialise.







Wooburn Bales is ready to welcome you to your wonderful new home a place to meet and make new friends, deepen relationships and enjoy a fun and enriching lifestyle. All in the comfort of a community designed with you in mind.



# DISCERNING DESIGN

We've paid great consideration to all aspects of the apartments' design, from planning comfortable layouts to specifying stylish fixtures and fittings.

Wooburn Bales' architecture and interiors take inspiration from the industrial age, made modern for a contemporary audience. The resulting light, clean spaces feature well-crafted design details like chrome hardware. Shared areas are thoughtfully designed for group socialising and cosy conversation, making them delightful places to connect with others. From your morning coffee in the lounge to a sundowner with friends on the terrace, every day at Wooburn Bales helps you share more and feel better.

# **KITCHEN**

Food preparation becomes a pleasure when your kitchen features flawless materials like solid stone worktops, upstand and hob panels. Top-quality appliances include a Neff stainless steel slide-and-hide oven, Neff ceramic hob and Neff stainless steel microwave.



# BEDROOMS

\_

Each one, two & three bedroom home feels well connected to the outdoors, whether through terraces, balconies or large windows. These flood the apartments with light and offer verdant views, bringing a real sense of wellbeing.





# BATHROOM

The bathrooms are equally well thought out and appointed, with shower rooms and ensuites fitted with anti-slip stone resin shower trays, low surface-temperature towel radiators and custom-built vanity units.

# HOME SPECIFICATIONS

# HALLWAY

### **FLOOR FINISHES**

• Deep pile carpet, maple

### SKIRTING

• Satin white skirting

### FRONT DOOR

• White cottage style front door

### INTERNAL DOORS

• White cottage door

### IRONMONGERY

• Lever handle on round rose, polished chrome finish

### WALL/CEILING FINISHES

- · Matt emulsion walls, light grey
- Matt emulsion ceilings, white

### SOCKETS/SWITCHES

• Plastic switches and plastic double sockets, white

# LIGHT FITTINGS

 $\bullet \ Downlights$ 

### LIVING ROOM

# FLOOR FINISHES

• Deep pile carpet, maple

# **SKIRTING**

• Satin white skirting and window cills

### **INTERNAL DOORS**

• White cottage door

# IRONMONGERY

• Lever handle on round rose, polished chrome finish

# WALL/CEILING FINISHES

- · Matt emulsion walls, light grey
- Matt emulsion ceilings, white

# SOCKETS/SWITCHES

- Plastic switches and plastic double sockets, one with double USB charging point, white
- $\bullet \ Plastic \ dimmer \ switch, white$

# LIGHT FITTINGS

• Pendants and downlights

# **KITCHEN**

# SOCKETS/SWITCHES

 Plastic switches and plastic double sockets, one with double USB charging point, white

# LIGHT FITTINGS

- $\bullet \ Downlights$
- Under cupboard luminaires

### **BASE & WALL UNITS**

- Shaker style doors, matt cashmere grey
- Cashmere carcass
- Brushed nickel handles

# WORKTOPS & SPLASHBACK

• 20mm thick silestone worktop, upstand and splashback, white

### SINK

• Stainless steel undermount sink (bowl and a half where space allows)

### TΔP

• Chrome 2 handle mixer tap

### **APPLIANCES**

- Neff Slide & Hide single oven
- Neff microwave with grill
- Neff ceramic hob with knob controls
- Neff canopy cooker hood
- $\bullet \, AEG \, integrated \, dishwasher \,$
- $\bullet \, AEG \, integrated \, Fridge/Freezer$

# **UTILITY CUPBOARD**

# APPLIANCES

• AEG combined washer dryer

# **BEDROOM**

# FLOOR FINISHES

• Deep pile carpet, maple

### SKIRTING

 $\bullet \ Satin \ white \ skirting$ 

# INTERNAL DOORS

• White cottage door

# IRONMONGERY

• Lever handle on round rose, polished chrome finish

# WALL/CEILING FINISHES

- · Matt emulsion walls, light grey
- · Matt emulsion ceilings, white

### SOCKETS/SWITCHES

 Plastic switches and plastic double sockets, one with double USB charging point, white

### LIGHT FITTINGS

• Pendants & Downlights

### WARDROBES

• Sliding door or walk in wardrobe in master bedrooms

# **SHOWER ROOMS & ENSUITES**

### FLOOR FINISHES/SKIRTING

• Anti-slip grey wood effect tiles

### WALL FINISHES

- Marble effect glazed porcelain tiles in shower
- Glazed porcelain wood texture wall tiles, sequoia smoke grey effect
- Matt emulsion walls (white)

### **CEILING FINISHES**

• Matt emulsion ceilings, (white)

# INTERNAL DOORS

· White cottage door

# IRONMONGERY

- Lever handle on round rose, polished chrome
- Turn and release door lock, polished chrome

# LIGHTING

• Downlights

# WC

- White porcelain wall hung pan (comfort height)
- White soft closing toilet seat and cover Chrome flush plate

# SHOWER

- Anti-slip stone resin shower tray, white
- Thermostatic shower mixer valve, chrome
- Fixed rain head shower head, chrome
- Hand shower, chrome
- $\bullet \ Polished \ stainless \ steel \ rail$

# CABINET


• Mirror cabinet, including lighting and shaver point

# HEATED TOWEL RAIL

• Towel radiator, 1200mm x 450mm, chrome











\*Please note that the information in this brochure is subject to change.

# DEVELOPMENT MAP



# DEVELOPMENT LAYOUT



COMMUNAL TERRACE COMMUNAL AREA 1 BED APARTMENT ---- ENTRANCE POINT disabled parking LIFEHOST OFFICE HALLWAYS/FACILITIES 2 BED APARTMENT BUGGY STORE BOUNDARY PLANT ROOM L LIFTS

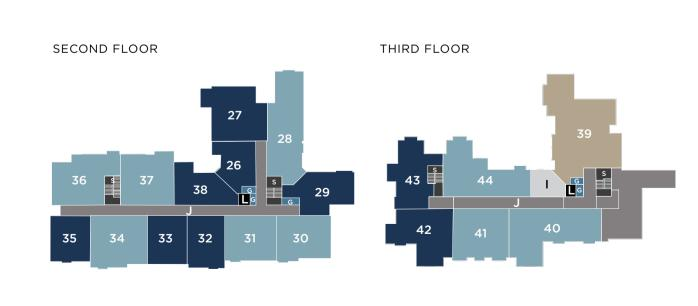
ELECTRIC CAR CHARGERS **BIN STORE** S STAIRS FIRE EXIT

D. CLOAKROOM G. PLANT ROOM A. ENTRANCE LOBBY I. GUEST SUITE B. FOYER E. REFUSE STORE H. COMMUNAL LOUNGE J. CORRIDORS

C. LIFEHOST OFFICE F. BUGGY STORE

> 1 BED APARTMENT 2 BED APARTMENT 3 BED APARTMENT



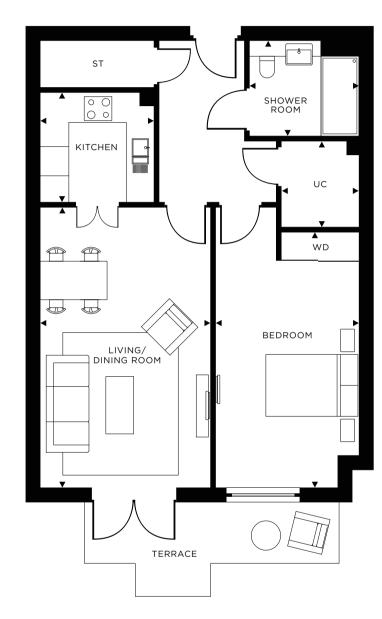




# **APARTMENT 1 GROUND FLOOR**

# APARTMENT 2 GROUND FLOOR

# 1 BEDROOM HOME



DΙ	ΜE	NSI	ONS	

KITCHEN 2.40M X 2.29M 7'10" X 7'6" LIVING/DINING ROOM 3.56M X 5.87M 11'8" X 19'3" BEDROOM

5.35M X 3.00M 17'7" X 9'10"

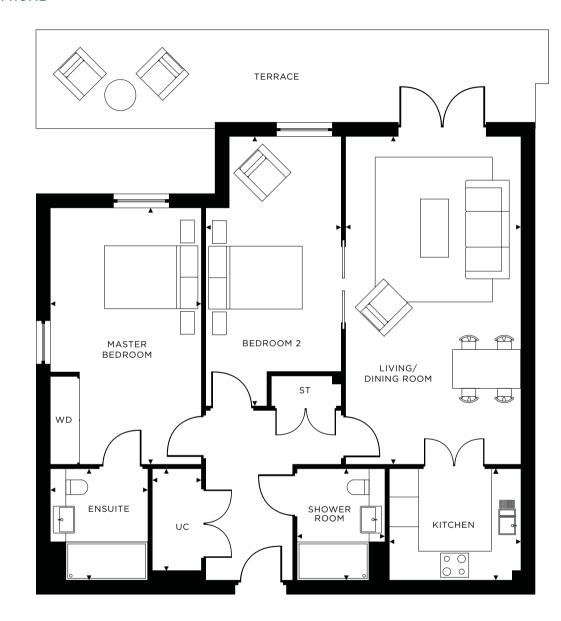
UTILITY CUPBOARD 1.63M X 1.80M 5'4" X 5'10" SHOWER ROOM 2.28M X 2.00M 7'5" X 6'6"

# **KEY**

ST STORE WD WARDROBE UC UTILITY CUPBOARD



# 2 BEDROOM HOME



# **DIMENSIONS**

KITCHEN 2.29M X 2.71M 7'6" X 8'10" LIVING/DINING ROOM 3.60M X 6.74M 11'10" X 22'1" MASTER BEDROOM 3.10M X 5.28M 10'2" X 17'4" BEDROOM 2 9'2" X 15'10" 2.79M X 4.83M

UTILITY CUPBOARD 1.00M X 2.28M 3'3" X 7'5" SHOWER ROOM 1.80M X 2.28M 5′10″ X 7′5″

ENSUITE 2.00M X 2.28M 6'6" X 7'5"

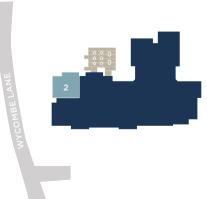
# KEY

ST STORE WD WARDROBE UC UTILITY

CUPBOARD

TOTAL AREA 82.88 M<sup>2</sup> 892.1 FT<sup>2</sup>

TOTAL AREA 61.94 M<sup>2</sup> 666.7 FT<sup>2</sup>



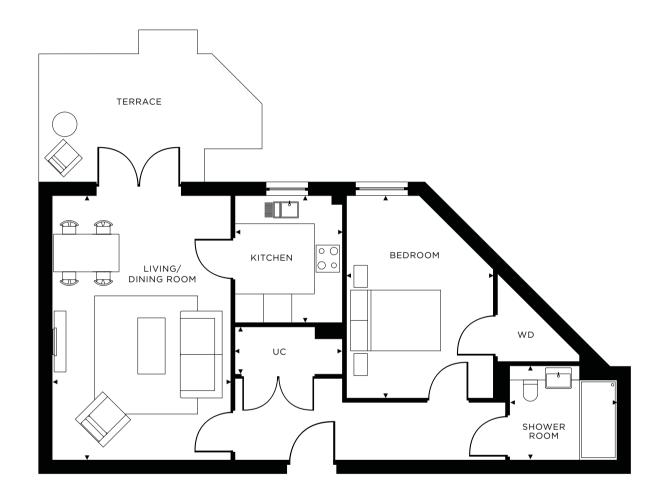
# APARTMENT 3 GROUND FLOOR

# N N

# APARTMENT 4 GROUND FLOOR

N

# 1 BEDROOM HOME



		_		_			_	
DI	М	Е	Ν	S	IO	IN	S	

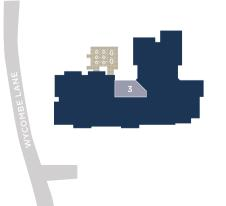
KITCHEN
2.29M X 2.71M 7'6" X 8'11"

LIVING/DINING ROOM
3.80M X 5.64M 12'6" X 18'6"

BEDROOM 4.31M X 3.12M 14'2" X 10'3"

# KEY

WD WARDROBE
UC UTILITY
CUPBOARD



# 1 BEDROOM HOME



# **DIMENSIONS**

KITCHEN
2.29M X 2.71M 7'6" X 8'11"

LIVING/DINING ROOM
3.70M X 4.93M 12'2" X 16'2"

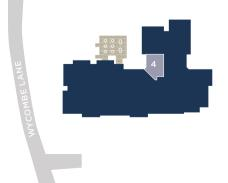
BEDROOM
3.70M X 3.33M 12'2" X 10'11"

UTILITY CUPBOARD
0.90M X 1.80M 2'11" X 5'10"

SHOWER ROOM
2.28M X 2.00M 7'5" X 6'6"

# KEY

WD WARDROBE
UC UTILITY
CUPBOARD



TOTAL AREA 53.59 M<sup>2</sup> 576.8 FT<sup>2</sup>

TOTAL AREA 59.08 M<sup>2</sup> 635.9 FT<sup>2</sup>

UTILITY CUPBOARD

SHOWER ROOM

2.28M X 1.00M 7'5" X 3'3"

2.28M X 2.00M 7'5" X 6'6"

# APARTMENT 5 GROUND FLOOR

# N N

# APARTMENT 6 GROUND FLOOR



# 2 BEDROOM HOME



DI	М	F١	ISI	O	NS	
$\boldsymbol{\mathcal{L}}$		_	10	$\sim$	113	

2.79M X 3.52M

KITCHEN
2.29M X 2.71M 7'6" X 8'11"

LIVING/DINING ROOM
3.72M X 5.39M 12'2" X 17'8"


MASTER BEDROOM

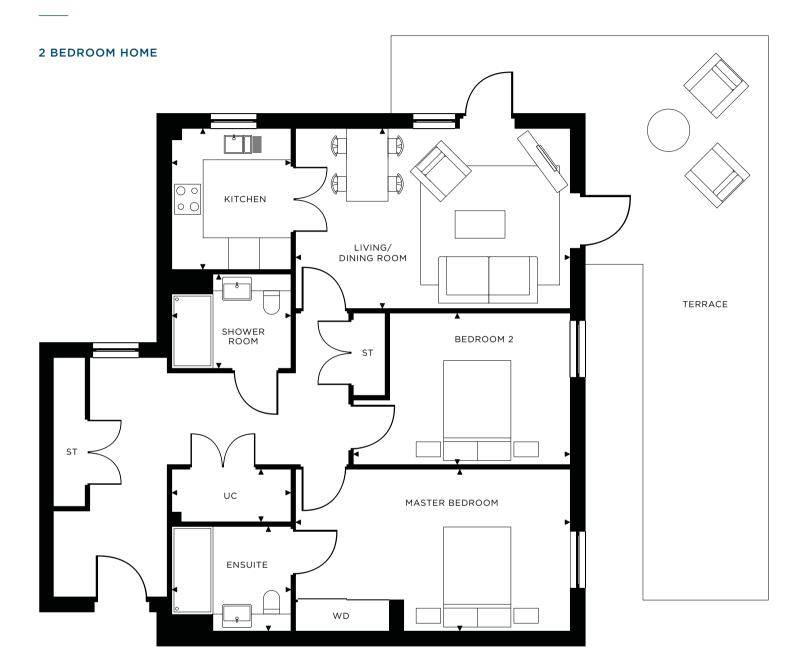
3.16M X 5.39M 10'4" X 17'8" BEDROOM 2 1.00M X 1.80M 3'3" X 5'10" SHOWER ROOM 1.61M X 2.28M 5'3" X 7'5" ENSUITE 2.00M X 2.28M 6'6" X 7'5"

UTILITY CUPBOARD

# KEY

ST STORE
WD WARDROBE
UC UTILITY
CUPBOARD





### **DIMENSIONS**

2.91M X 3.47M

KITCHEN
2.29M X 2.71M 7'6" X 8'11"

LIVING/DINING ROOM
3.46M X 5.28M 11'4" X 17'4"

MASTER BEDROOM
3.10M X 5.28M 10'2" X 17'4"

BEDROOM 2

UTILITY CUPBOARD
2.28M X 1.00M 7'6" X 3'3"

SHOWER ROOM
2.28M X 1.80M 7'6" X 5'10"

ENSUITE

2.28M X 2.00M 7'5" X 6'6"

# KEY

ST STORE
WD WARDROBE
UC UTILITY
CUPBOARD



TOTAL AREA 84.50 M<sup>2</sup> 909.6 FT<sup>2</sup>

9'7" X 11'4"

TOTAL AREA 77.05 M<sup>2</sup> 829.4 FT<sup>2</sup>

9'2" X 11'7"

# APARTMENT 7 **GROUND FLOOR**

# APARTMENT 8 GROUND FLOOR

ENSUITE

2 BEDROOM HOME







NICHEN TO THE REPORT OF THE PARTY OF THE PAR		
<b>↓</b> UC		
		TERRACE
ST	<b>-</b>	
SHOWER	BEDROOM	
o	WD	

DIMENSIONS

2.00M X 3.45M 6'7" X 11'4" LIVING/DINING ROOM 4.36M X 5.84M 14'4" X 19'2" MASTER BEDROOM 4.48M X 4.07M 14'8" X 13'4" BEDROOM 2

2.93M X 4.51M 9'7" X 14'10"

UTILITY CUPBOARD 1.80M X 1.00M 5'10" X 3'3" SHOWER ROOM 2.28M X 2.00M 7'5" X 6'6" ENSUITE 2.85M X 2.00M 9'4" X 6'6"

BEDROOM

WD

ST STORE WD UTILITY UC CUPBOARD

# KEY

WARDROBE

TERRACE

LIVING/DINING ROOM

ST


BEDROOM 2

KITCHEN

SHOWER ROOM



KITCHEN



TOTAL AREA 61.38 M<sup>2</sup> 660.7 FT<sup>2</sup>

**DIMENSIONS** 

2.29M X 2.71M 7'6" X 8'11"

5.28M X 5.46M 17'4" X 17'11"

3.25M X 3.70M 10'8" X 12'2"

LIVING/DINING ROOM

KITCHEN

BEDROOM

STORE

UTILITY

WARDROBE

CUPBOARD

KEY

ST

WD

UC

UTILITY CUPBOARD

SHOWER ROOM

2.28M X 1.10M 7'5" X 3'7"

2.28M X 2.00M 7'5" X 6'6"

TOTAL AREA

99.49 M<sup>2</sup> 1070.9 FT<sup>2</sup>

# **APARTMENT 9 GROUND FLOOR**

# APARTMENT 10 **GROUND FLOOR**

# 2 BEDROOM HOME



DI	М	F١	ISI	O	NS	
$\boldsymbol{\mathcal{L}}$		_	10	$\sim$	113	

KIICHEN	
2.29M X 2.71M	7'6" X 8'11"
LIVING/DINING	ROOM
3.62M X 5.73M	11'11" X 18'9"
MASTER BEDRO	OM

3.00M X 5.17M 9'10" X 16'11"

2.73M X 3.30M 8'11" X 10'10"

BEDROOM 2

UTILITY CUPBOARD 1.00M X 2.38M 3'3" X 7'9" SHOWER ROOM

2.00M X 2.28M 6'10" X 7'9" ENSUITE

2.00M X 2.38M 6'10" X 7'9"

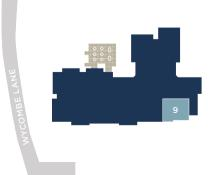
ST WD

STORE

UTILITY

WARDROBE

CUPBOARD



# 2 BEDROOM HOME



### **DIMENSIONS**

KITCHEN 2.29M X 2.71M 7'6" X 8'11" LIVING/DINING ROOM 3.56M X 5.73M 11'8" X 18'9" MASTER BEDROOM 3.01M X 5.73M 9'10" X 18'10"

BEDROOM 2 2.74M X 3.88M 8'12" X 12'9" UTILITY CUPBOARD 2.28M X 1.00M 7'6" X 3'3" SHOWER ROOM

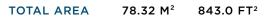
2.28M X 1.80M 7'6" X 5'10" ENSUITE

2.28M X 2.00M 7'5" X 6'6"

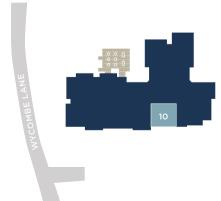
# KEY

ST STORE WARDROBE WD UC UTILITY

CUPBOARD



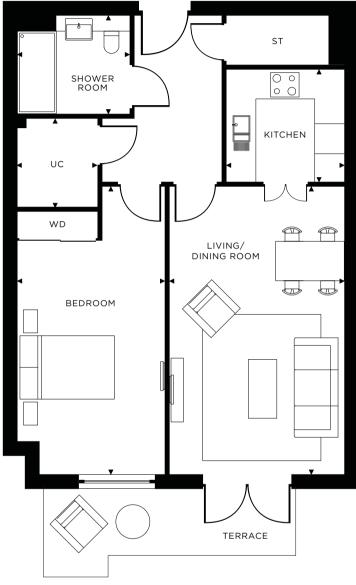
TOTAL AREA 803.2 FT<sup>2</sup> 74.62 M<sup>2</sup>



# APARTMENT 11 **GROUND FLOOR**

# **APARTMENT 12** FIRST FLOOR

1 BEDROOM HOME



TERR	RACE
KEY	

וח	м	21	NIC	:

KITCHEN 2.40M X 2.29M 7'10" X 7'6" LIVING/DINING ROOM 3.51M X 5.91M 11'6" X 19'5" BEDROOM

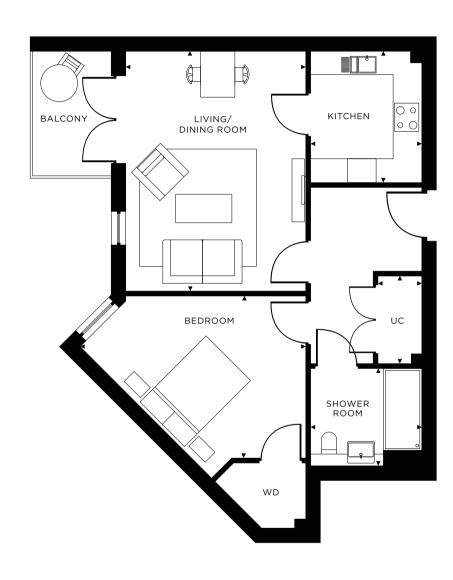
2.90M X 5.35M 9'6" X 17'7"

UTILITY CUPBOARD 1.63M X 1.80M 5'4" X 5'10" SHOWER ROOM 2.28M X 2.00M 7'5" X 6'6"

ST STORE WD WARDROBE UC UTILITY CUPBOARD



1 BEDROOM HOME



# **DIMENSIONS**

KITCHEN 2.29M X 2.71M 7'6" X 8'11" LIVING/DINING ROOM 3.70M X 4.93M 12'2" X 16'2" BEDROOM 3.70M X 3.33M 12'2" X 10'11"

UTILITY CUPBOARD 0.90M X 1.80M 2'11" X 5'10" SHOWER ROOM 2.28M X 2.00M 7'5" X 6'6"

# KEY

ST STORE WD WARDROBE UTILITY UC CUPBOARD



TOTAL AREA 53.59 M<sup>2</sup> 576.8 FT<sup>2</sup>

TOTAL AREA 60.68 M<sup>2</sup> 653.2 FT<sup>2</sup>

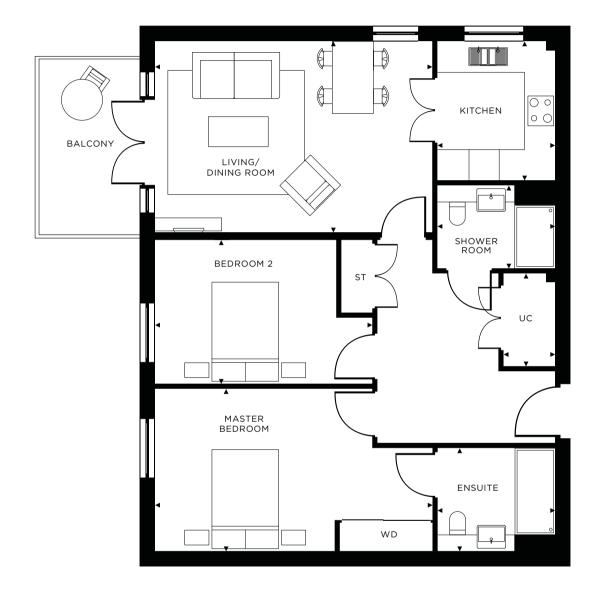
# APARTMENT 13 FIRST FLOOR

N N

# APARTMENT 14 FIRST FLOOR

N

# 2 BEDROOM HOME



2 BEDROOM HOME	BALCONY
KITCHEN KITCHEN	
LIVING/ DINING ROC	MC
SHOWER	BEDROOM 2
ST UC	MASTER BEDROOM
ENSUITE	BEDROOM P

### **DIMENSIONS**

KITCHEN
2.29M X 2.71M 7'6" X 8'11"

LIVING/DINING ROOM
3.72M X 5.39M 12'2" X 17'8"

MASTER BEDROOM

3.16M X 5.39M 10'4" X 17'8" BEDROOM 2

2.79M X 3.52M 9'2" X 11'7"

\_\_\_

UTILITY CUPBOARD

SHOWER ROOM

ENSUITE

1.00M X 1.80M 3'3" X 5'10"

1.61M X 2.28M 5'3" X 7'5"

2.00M X 2.28M 6'6" X 7'5"

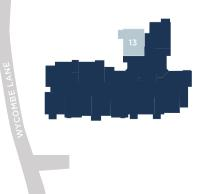
ST STORE

WD WARDROBE

UC UTILITY

CUPBOARD

KEY



## **DIMENSIONS**

KITCHEN
2.29M X 2.71M 7'6" X 8'11"

LIVING/DINING ROOM
3.46M X 5.28M 11'4" X 17'4"

MASTER BEDROOM
3.10M X 5.28M 10'2" X 17'4"

BEDROOM 2
2.91M X 3.47M 9'7" X 11'4"

UTILITY CUPBOARD
2.28M X 1.00M 7'6" X 3'3"


SHOWER ROOM
2.28M X 1.80M 7'6" X 5'10"

ENSUITE

2.28M X 2.00M 7'5" X 6'6"

# KEY

ST STORE
WD WARDROBE
UC UTILITY
CUPBOARD



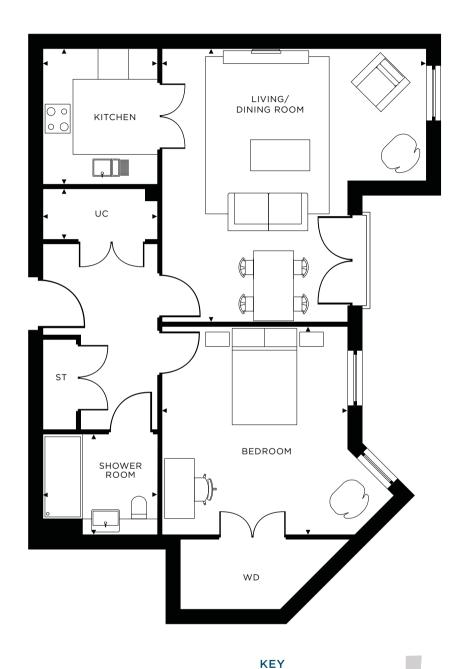
TOTAL AREA 77.07 M<sup>2</sup> 829.6 FT<sup>2</sup>

TOTAL AREA 84.53 M<sup>2</sup> 909.9 FT<sup>2</sup>

# **APARTMENT 15** FIRST FLOOR

# **APARTMENT 16** FIRST FLOOR

# 1 BEDROOM HOME



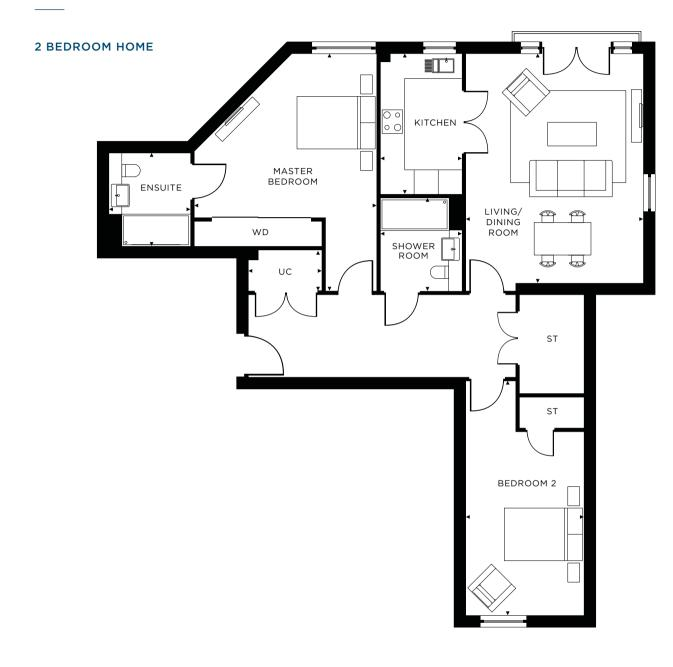
DIMENSIONS	

KITCHEN 2.29M X 2.71M 7'6" X 8'11" LIVING/DINING ROOM 5.28M X 5.46M 17'4" X 17'11" BEDROOM 3.70M X 4.15M 12'2" X 13'7"

UTILITY CUPBOARD 2.28M X 1.00M 7'5" X 3'3" SHOWER ROOM 2.28M X 2.00M 7'5" X 6'6"

ST STORE WD WARDROBE UC UTILITY CUPBOARD





### **DIMENSIONS**

KITCHEN 2.00M X 3.45M 6'7" X 11'4" LIVING/DINING ROOM 4.36M X 5.64M 14'4" X 18'6" MASTER BEDROOM 4.03M X 4.48M 13'3" X 14'8" BEDROOM 2 2.93M X 4.51M 9'7" X 14'10"

1.80M X 1.00M 5'10" X 3'3" SHOWER ROOM 2.28M X 2.00M 7'5" X 6'6" ENSUITE

UTILITY CUPBOARD

2.85M X 2.00M 9'4" X 6'6"

# KEY

ST WD WARDROBE UTILITY UC CUPBOARD



TOTAL AREA 99.50 M<sup>2</sup> 1071 FT<sup>2</sup>

TOTAL AREA 67.97 M<sup>2</sup> 731.6 FT<sup>2</sup>

# **APARTMENT 17** FIRST FLOOR

# **APARTMENT 18** FIRST FLOOR

2 BEDROOM HOME



2 BEDROOM HOME



### **DIMENSIONS**

KITCHEN 2.29M X 2.71M 7'6" X 8'11" LIVING/DINING ROOM 3.62M X 5.73M 11'11" X 18'9"

MASTER BEDROOM 3.00M X 5.17M 9'10" X 16'11"

BEDROOM 2

2.73M X 3.30M 8'11" X 10'10"

UTILITY CUPBOARD

SHOWER ROOM

ENSUITE

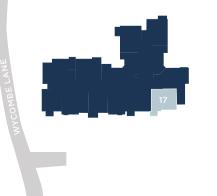
1.00M X 2.38M 3'3" X 7'9"

2.00M X 2.28M 6'10" X 7'9"

2.00M X 2.38M 6'10" X 7'9"

ST STORE WARDROBE WD UTILITY CUPBOARD

KEY



## **DIMENSIONS**

KITCHEN 2.29M X 2.71M 7'6" X 8'11" LIVING/DINING ROOM 3.56M X 5.73M 11'8" X 18'9" MASTER BEDROOM 9'10" X 18'10"

3.01M X 5.73M BEDROOM 2

2.74M X 3.88M 8'12" X 12'9"

# UTILITY CUPBOARD

2.28M X 1.00M 7'6" X 3'3" SHOWER ROOM 2.28M X 1.80M 7'6" X 5'10" **ENSUITE** 

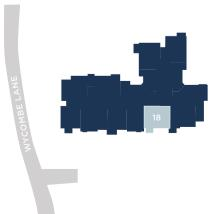
2.28M X 2.00M 7'5" X 6'6"

### ST STORE

KEY

WARDROBE WD UC UTILITY CUPBOARD

843.4 FT<sup>2</sup> TOTAL AREA 78.35 M<sup>2</sup>



TOTAL AREA 810.0 FT<sup>2</sup> 75.25 M<sup>2</sup>

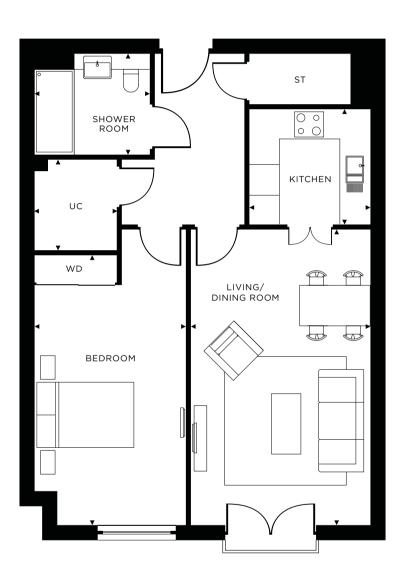
# APARTMENT 19 FIRST FLOOR

# N N

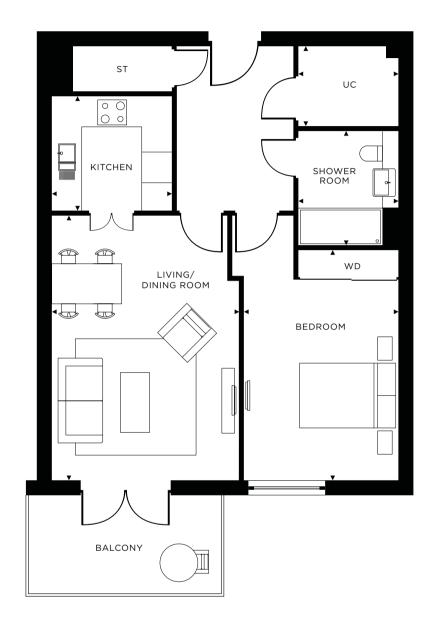
# APARTMENT 20 FIRST FLOOR

N

1 BEDROOM HOME



1 BEDROOM HOME



### **DIMENSIONS**

KITCHEN
2.40M X 2.29M 7'10" X 7'6"

LIVING/DINING ROOM
3.51M X 5.91M 11'6" X 19'5"

BEDROOM

2.90M X 5.35M 9'6" X 17'7"

UTILITY CUPBOARD
1.63M X 1.80M 5'4" X 5'10"

SHOWER ROOM
2.28M X 2.00M 7'5" X 6'6"

# KEY

ST STORE
WD WARDROBE
UC UTILITY
CUPBOARD



# **DIMENSIONS**

KITCHEN
2.40M X 2.29M 7'10" X 7'6"

LIVING/DINING ROOM
3.75M X 5.29M 12'3" X 17'4"

BEDROOM
3.10M X 4.60M 10'2" X 15'1"

UTILITY CUPBOARD 2.00M X 1.59M 6'6" X 5'2" SHOWER ROOM 2.00M X 2.28M 6'6" X 7'5" ST STORE
WD WARDROBE
UC UTILITY
CUPBOARD

KEY



TOTAL AREA 60.68 M<sup>2</sup> 653.2 FT<sup>2</sup> TOTAL AREA 60.20 M<sup>2</sup> 648.0 FT<sup>2</sup>

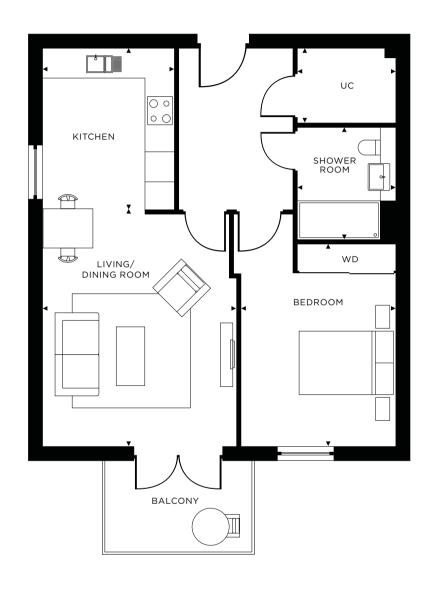
# **APARTMENT 21** FIRST FLOOR

# APARTMENT 22 FIRST FLOOR

2 BEDROOM HOME



1	В	Εľ	)R	0	0	М	Н	0	Μ	Е
	_			_	_			_		



### **DIMENSIONS**

KITCHEN 2.29M X 2.71M 7'6" X 8'11" LIVING/DINING ROOM 3.79M X 6.97M 12'5" X 22'10"

MASTER BEDROOM

2.95M X 5.06M 9'8" X 16'7"

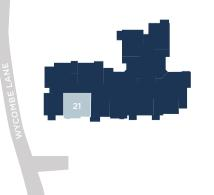
BEDROOM 2 3.49M X 6.29M 11'5" X 20'8" UTILITY CUPBOARD 1.00M X 2.28M 3'3" X 7'5"

SHOWER ROOM 1.80M X 2.28M 5′10" X 7′5" ENSUITE

2.00M X 2.28M 6'6" X 7'5"

# KEY

ST STORE WD WARDROBE UTILITY CUPBOARD



## **DIMENSIONS**

KITCHEN 2.69M X 3.30M 8'10" X 10'10" LIVING/DINING ROOM 3.95M X 4.73M 12'12" X 15'6" BEDROOM 3.15M X 4.13M 10'4" X 13'6"

UTILITY CUPBOARD 2.00M X 1.50M 6'6" X 4'11" SHOWER ROOM 2.00M X 2.28M 6'6" X 7'5"

# KEY

WD WARDROBE UC UTILITY CUPBOARD



TOTAL AREA 58.43 M<sup>2</sup> 628.9 FT<sup>2</sup>

TOTAL AREA 95.51 M<sup>2</sup> 1028.1 FT<sup>2</sup>

# **APARTMENT 23** FIRST FLOOR

# **APARTMENT 24** FIRST FLOOR

# 2 BEDROOM HOME



# 2 BEDROOM HOME



### **DIMENSIONS**

KITCHEN 2.29M X 2.71M 7'6" X 8'11" LIVING/DINING ROOM 3.60M X 6.74M 11'10" X 22'1"

MASTER BEDROOM 3.10M X 5.28M 10'2" X 17'4" BEDROOM 2

2.79M X 4.83M 9'2" X 15'10"

# KEY

UTILITY CUPBOARD

SHOWER ROOM


ENSUITE

1.00M X 2.38M 3'3" X 7'9"

1.80M X 2.28M 5'10" X 7'6"

2.00M X 2.38M 6'6" X 7'9"

ST STORE WARDROBE WD UTILITY UC CUPBOARD



# **DIMENSIONS**

KITCHEN 2.29M X 2.71M 7'6" X 8'11" LIVING/DINING ROOM 12'2" X 17'4" 3.71M X 5.28M MASTER BEDROOM 3.01M X 6.74M 9'11" X 22'1" BEDROOM 2

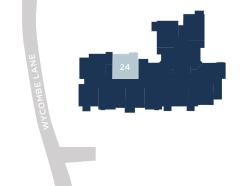
2.77M X 4.84M 9'1" X 15'11" UTILITY CUPBOARD 1.00M X 2.28M 3'3" X 7'5" SHOWER ROOM

1.80M X 2.28M 5'10" X 7'5" ENSUITE

2.00M X 2.28M 6'6" X 7'5"

# KEY

ST STORE WARDROBE WD UC UTILITY CUPBOARD



TOTAL AREA 89.67 M<sup>2</sup> 965.2 FT<sup>2</sup>

82.97 M<sup>2</sup> 893.1 FT<sup>2</sup> TOTAL AREA

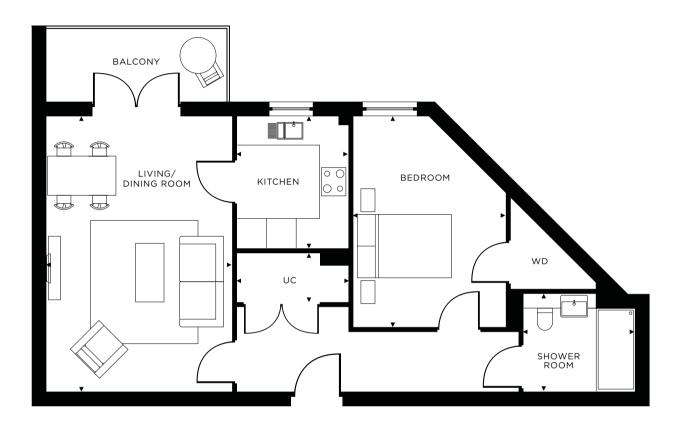
# APARTMENT 25 FIRST FLOOR

N N

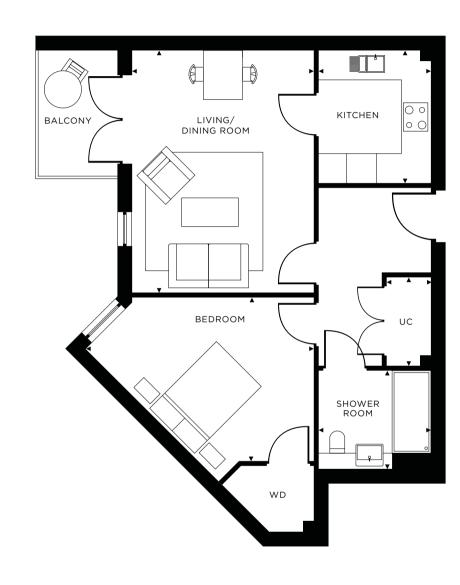
# APARTMENT 26 SECOND FLOOR

N

1 BEDROOM HOME



1 BEDROOM HOME



## **DIMENSIONS**

KITCHEN
2.29M X 2.71M 7'6" X 8'11"

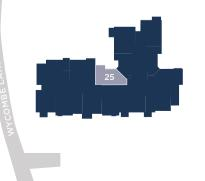
LIVING/DINING ROOM
3.80M X 5.64M 12'6" X 18'6"

BEDROOM 3.12M X 4.31M 10'3" X 14'2" UTILITY CUPBOARD
2.28M X 1.00M 7'5" X 3'3"

SHOWER ROOM
2.28M X 2.00M 7'5" X 6'6"

# KEY

WD WARDROBE
UC UTILITY
CUPBOARD



# **DIMENSIONS**

KITCHEN
2.29M X 2.71M 7'6" X 8'11"

LIVING/DINING ROOM
3.70M X 4.93M 12'2" X 16'2"

BEDROOM
3.70M X 3.33M 12'2" X 10'11"

UTILITY CUPBOARD 0.90M X 1.80M 2'11" X 5'10" SHOWER ROOM 2.28M X 2.00M 7'5" X 6'6"

# KEY

WD WARDROBE
UC UTILITY
CUPBOARD



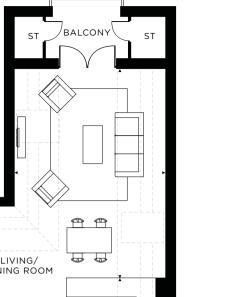
TOTAL AREA 53.59 M<sup>2</sup> 576.8 FT<sup>2</sup>

TOTAL AREA 59.08 M<sup>2</sup> 635.9 FT<sup>2</sup>

# **APARTMENT 27** SECOND FLOOR

**APARTMENT 28** SECOND FLOOR

2 BEDROOM HOME





BEDROOM 2

MASTER ENSUITE BEDROOM

# 2 BEDROOM HOME



### **DIMENSIONS**

KITCHEN 2.29M X 2.71M 7'6" X 8'11" LIVING/DINING ROOM 3.72M X 5.39M 12'2" X 17'8" MASTER BEDROOM

3.16M X 5.39M 10'4" X 17'8"

BEDROOM 2

2.79M X 3.52M 9'2" X 11'7" OFFICE/HOBBY ROOM 1.94M X 2.94M 6'4" X 9'7" UTILITY CUPBOARD

1.00M X 1.80M 3'3" X 5'10" SHOWER ROOM 2.28M X 1.61M 7'5" X 5'3"

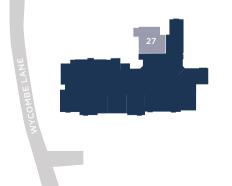
ENSUITE

2.28M X 2.00M 7'5" X 6'6"

# **KEY**

ST STORE WARDROBE WD SKYLIGHT

UTILITY CUPBOARD



## **DIMENSIONS**

KITCHEN 2.40M X 4.61M 7'10" X 15'1" LIVING/DINING ROOM

4.51M X 6.56M 14'10" X 21'6" MASTER BEDROOM

3.66M X 6.09M 11'12" X 19'12"

BEDROOM 2 3.14M X 3.39M 10'4" X 11'1"

2.28M X 2.00M 7'5" X 6'6"

UTILITY CUPBOARD

SHOWER ROOM

1.00M X 1.48M 3'3" X 4'10"

2.28M X 2.00M 7'5" X 6'6" ENSUITE

KEY

REDUCED CEILING HEIGHT STORE ST WD WARDROBE

SKYLIGHT UTILITY CUPBOARD

101.30 M<sup>2</sup> 1090.4 FT<sup>2</sup> TOTAL AREA



TOTAL AREA

90.51 M<sup>2</sup>

974.2 FT<sup>2</sup>

# **APARTMENT 29** SECOND FLOOR

**APARTMENT 30** SECOND FLOOR

1 BEDROOM HOME



# 2 BEDROOM HOME



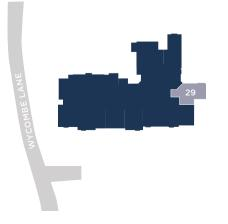
## **DIMENSIONS**

KITCHEN 2.00M X 3.45M 6'7" X 11'4" LIVING/DINING ROOM 4.36M X 5.64M 14'4" X 18'6" BEDROOM 4.14M X 4.48M 13'7" X 14'8"

UTILITY CUPBOARD 1.00M X 1.80M 3'3" X 5'10" WC 1.64M X 1.94M 5'4" X 6'4" ENSUITE 2.00M X 2.28M 6'6" X 7'5"

# KEY

ST STORE WARDROBE WD UTILITY CUPBOARD



### **DIMENSIONS**

KITCHEN 2.29M X 2.71M 7'6" X 8'11" LIVING/DINING ROOM 3.62M X 5.73M 11'11" X 18'9" MASTER BEDROOM 2.78M X 3.27M 9'1" X 10'9" BEDROOM 2

3.00M X 5.17M 9'10" X 16'11"

UTILITY CUPBOARD 1.00M X 2.38M 3'3" X 7'9" SHOWER ROOM 2.00M X 2.28M 6'10" X 7'9"

ENSUITE

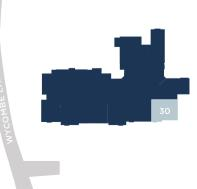
2.00M X 2.38M 6'10" X 7'9"

# KEY

REDUCED CEILING HEIGHT ST STORE WARDROBE WD

UC UTILITY CUPBOARD

73.94 M<sup>2</sup> 795.9 FT<sup>2</sup> TOTAL AREA



# APARTMENT 31 SECOND FLOOR

N N

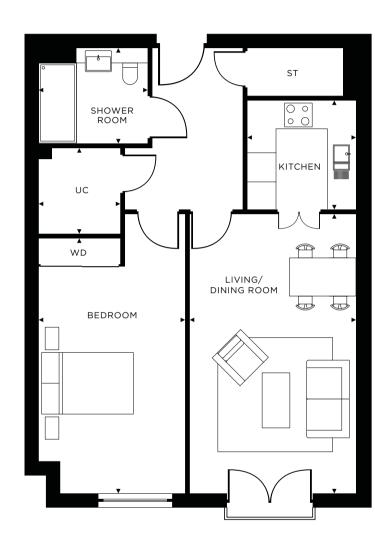
# APARTMENT 32 SECOND FLOOR

N

2 BEDROOM HOME



1 BEDROOM HOME



### **DIMENSIONS**

KITCHEN
2.29M X 2.71M 7'6" X 8'11"
LIVING/DINING ROOM

3.60M X 5.73M 11'10" X 18'9" MASTER BEDROOM

3.01M X 5.73M 9'10" X 18'9"

3.01M X 5.73M 9'10" X 18'S BEDROOM 2

2.75M X 3.88M 9'0" X 12'9"

# KEY

UTILITY CUPBOARD

SHOWER ROOM

ENSUITE

2.28M X 1.00M 7'6" X 3'3"

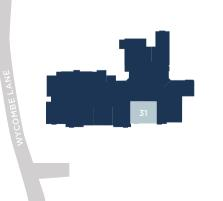
2.28M X 1.80M 7'6" X 5'10"

2.28M X 2.00M 7'5" X 6'6"

REDUCED
CEILING HEIGHT
ST STORE

WD WARDROBE

UC UTILITY
CUPBOARD



## **DIMENSIONS**

KITCHEN
2.40M X 2.29M 7'10" X 7'6"

LIVING/DINING ROOM
3.51M X 5.91M 11'6" X 19'5"

BEDROOM

BEDROOM 2.90M X 5.35M 9'6" X 17'7" UTILITY CUPBOARD
1.63M X 1.80M 5'4" X 5'10"
SHOWER ROOM

# KEY

ST STORE
WD WARDROBE
UC UTILITY
CUPBOARD



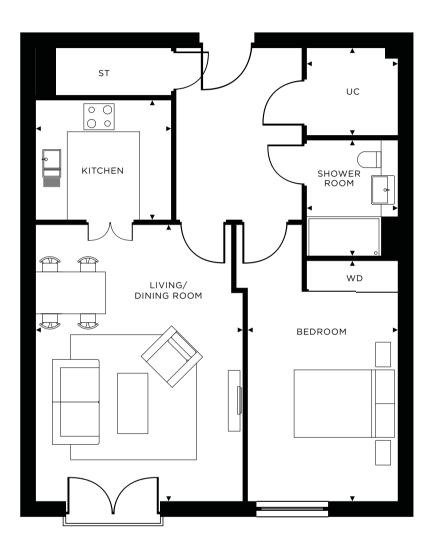
TOTAL AREA 77.90 M<sup>2</sup> 838.5 FT<sup>2</sup>

TOTAL AREA 60.68 M<sup>2</sup> 653.2 FT<sup>2</sup>

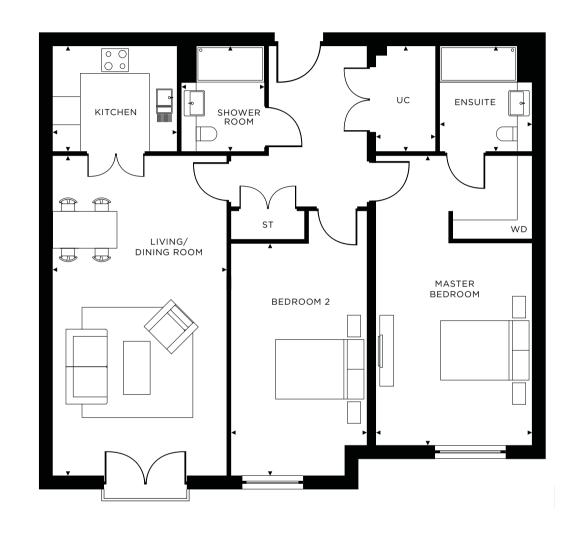
# **APARTMENT 33** SECOND FLOOR

# **APARTMENT 34** SECOND FLOOR

1 BEDROOM HOME



2 BEDROOM HOME



### **DIMENSIONS**

KITCHEN 2.40M X 2.29M 7'10" X 7'6" LIVING/DINING ROOM 3.75M X 5.29M 12'3" X 17'4"

BEDROOM

3.10M X 4.60M 10'2" X 15'1"

UTILITY CUPBOARD 2.00M X 1.59M 6'6" X 5'2" SHOWER ROOM 2.00M X 2.28M 6'6" X 7'5"

# KEY

ST STORE WARDROBE WD UC UTILITY CUPBOARD



## **DIMENSIONS**

KITCHEN

2.29M X 2.71M 7'6" X 8'11" LIVING/DINING ROOM 3.79M X 6.97M 12'5" X 22'10" MASTER BEDROOM 3.49M X 6.29M 11'5" X 20'8"

BEDROOM 2

2.00M X 2.28M 6'6" X 7'5"

ENSUITE

UTILITY CUPBOARD

1.00M X 2.28M 3'3" X 7'5"

2.95M X 5.06M 9'8" X 16'7"

# KEY

ST STORE WD WARDROBE UC UTILITY

SHOWER ROOM CUPBOARD 1.80M X 2.28M 5'10" X 7'5"

95.51 M<sup>2</sup> 1028.1 FT<sup>2</sup> TOTAL AREA

TOTAL AREA 60.20 M<sup>2</sup> 648.0 FT<sup>2</sup>

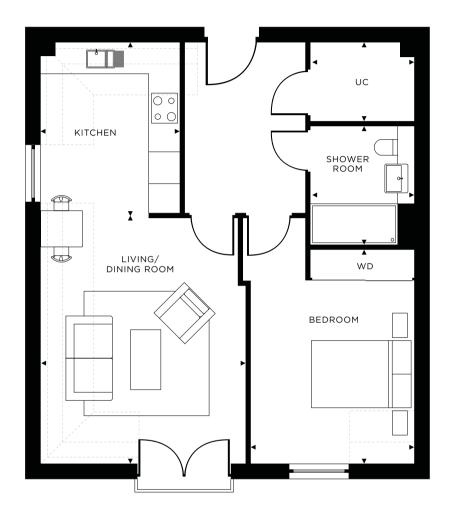
# APARTMENT 35 SECOND FLOOR

N

# APARTMENT 36 SECOND FLOOR

N

1 BEDROOM HOME



# 2 BEDROOM HOME



### **DIMENSIONS**

KITCHEN
2.65M X 3.30M 8'8" X 10'10"

LIVING/DINING ROOM
3.90M X 4.73M 12'9" X 15'6"

3.90M X 4.73M

BEDROOM 3.14M X 4.13M 10'3" X 13'6"

# KEY

UTILITY CUPBOARD

SHOWER ROOM

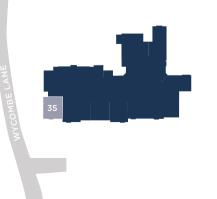
2.00M X 1.50M 6'6" X 4'11"

2.00M X 2.28M 6'6" X 7'5"

REDUCED
CEILING HEIGHT
ST STORE

WD WARDROBE

JC UTILITY CUPBOARD



## **DIMENSIONS**

KITCHEN 2.29M X 2.71M 7'6" X 8'11" LIVING/DINING ROOM

3.23M X 6.74M 10'7" X 22'1"

MASTER BEDROOM 2.67M X 4.54M 8'9" X 14'11"

BEDROOM 2 3.66M X 4.91M 12'0" X 16'1" ENSUITE 2.28M X 2.00M 7'5" X 6'6"

UTILITY CUPBOARD

SHOWER ROOM

1.00M X 1.80M 3'3" X 5'10"

2.28M X 1.80M 7'5" X 5'9"

# KEY

REDUCED
CEILING HEIGHT
WD WARDROBE

UC UTILITY CUPBOARD



TOTAL AREA 88.91 M<sup>2</sup> 957.0 FT<sup>2</sup>

TOTAL AREA 57.55 M<sup>2</sup> 619.5 FT<sup>2</sup>

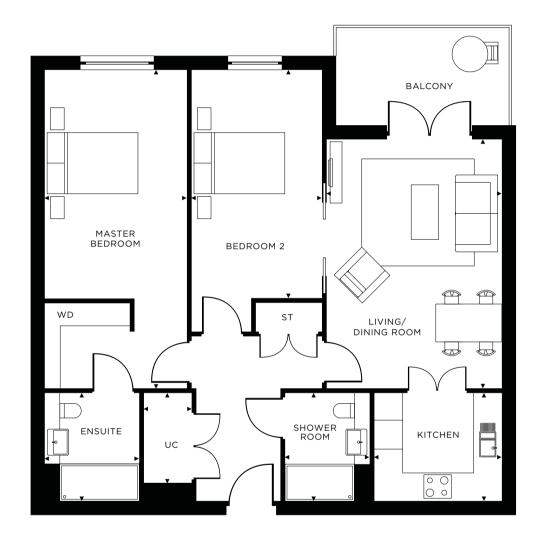
# APARTMENT 37 SECOND FLOOR

# N N

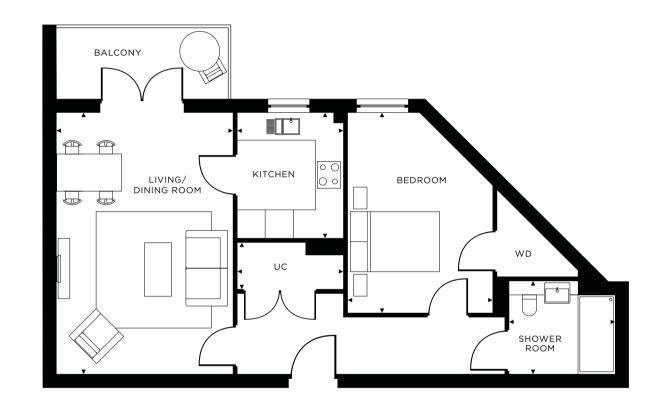
# APARTMENT 38 SECOND FLOOR

N

2 BEDROOM HOME



1 BEDROOM HOME



### **DIMENSIONS**

KITCHEN
2.29M X 2.71M 7'6" X 8'11"

LIVING/DINING ROOM
3.71M X 5.28M 12'2" X 17'4"

MASTER BEDROOM 3.01M X 6.74M 9'11" X 22'1" BEDROOM 2

2.77M X 4.84M 9'1" X 15'11"

# KEY

UTILITY CUPBOARD

SHOWER ROOM


ENSUITE

1.00M X 2.28M 3'3" X 7'5"

1.80M X 2.28M 5'10" X 7'5"

2.00M X 2.28M 6'6" X 7'5"

ST STORE
WD WARDROBE
UC UTILITY
CUPBOARD



## **DIMENSIONS**

KITCHEN
2.29M X 2.71M 7'6" X 8'11"

LIVING/DINING ROOM
3.80M X 5.64M 12'6" X 18'6"

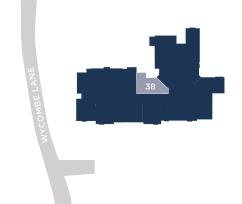
BEDROOM
3.12M X 4.31M 10'3" X 14'2"

UTILITY CUPBOARD
2.28M X 1.00M 7'5" X 3'3"

SHOWER ROOM
2.28M X 2.00M 7'5" X 6'6"

# KEY

WD WARDROBE
UC UTILITY
CUPBOARD



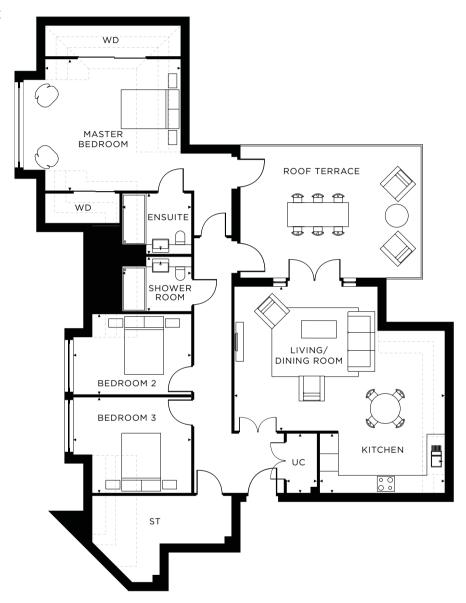
TOTAL AREA 82.97 M<sup>2</sup> 893.1 FT<sup>2</sup>

TOTAL AREA 59.08 M<sup>2</sup> 635.9 FT<sup>2</sup>

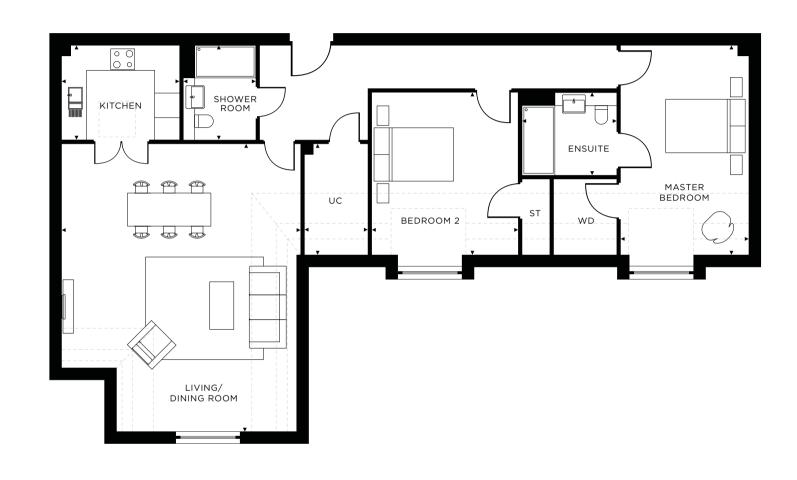
# **APARTMENT 39** THIRD FLOOR

# **APARTMENT 40** THIRD FLOOR

**3 BEDROOM HOME** 



# 2 BEDROOM HOME



### **DIMENSIONS**

KITCHEN 2.20M X 4.06M 7'3" X 13'4" LIVING/DINING ROOM 4.80M X 6.89M 15'9" X 22'7" MASTER BEDROOM

4.33M X 5.09M 14'2" X 16'8"

BEDROOM 2

2.67M X 3.86M 8'9" X 12'8" BEDROOM 3

3.10M X 3.86M 10'2" X 12'8" UTILITY CUPBOARD

1.00M X 1.90M 3'3" X 6'2" SHOWER ROOM

2.28M X 1.80M 7'5" X 5'10"

ENSUITE 2.28M X 2.00M 7'5" X 6'6"

# KEY

REDUCED CEILING HEIGHT STORE ST

WD WARDROBE

SKYLIGHT UTILITY CUPBOARD

## **DIMENSIONS**

KITCHEN 2.29M X 2.71M 7'6" X 8'11"

LIVING/DINING ROOM 5.70M X 6.96M 18'8" X 22'10"

MASTER BEDROOM 3.00M X 4.97M 9'10" X 16'4"

BEDROOM 2

3.50M X 3.87M 11'6" X 12'8"

UTILITY CUPBOARD 1.62M X 2.58M

SHOWER ROOM 1.80M X 2.28M

ENSUITE

2.28M X 2.00M 7'5" X 6'6"

UC UTILITY CUPBOARD

KEY

ST

WD

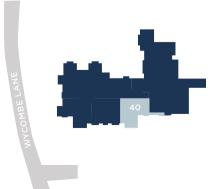
REDUCED

WARDROBE

SKYLIGHT

STORE

CEILING HEIGHT



98.69 M<sup>2</sup> 1062.3 FT<sup>2</sup> TOTAL AREA

TOTAL AREA

121.37 M<sup>2</sup>

1306.4 FT<sup>2</sup>

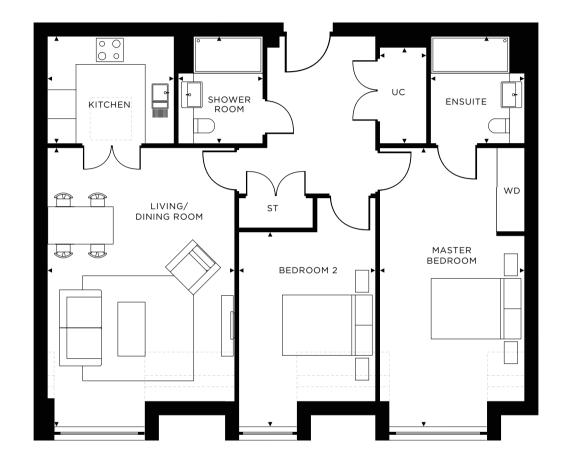
# APARTMENT 41 THIRD FLOOR

N N

# APARTMENT 42 THIRD FLOOR

N

2 BEDROOM HOME



# 1 BEDROOM HOME



### **DIMENSIONS**

KITCHEN
2.29M X 2.71M 7'6" X 8'11"

LIVING/DINING ROOM
3.97M X 5.37M 13'0" X 17'7"

MASTER BEDROOM

3.08M X 5.37M 10'1" X 17'7" BEDROOM 2

2.88M X 3.57M 9'5" X 11'9"

KEY

UTILITY CUPBOARD

SHOWER ROOM

ENSUITE

1.00M X 2.28M 3'3" X 7'5"

1.80M X 2.28M 5'10" X 7'5"

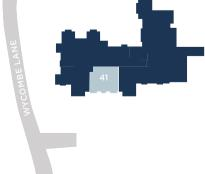
2.00M X 2.28M 6'6" X 7'5"

REDUCED
CEILING HEIGHT

ST STORE WD WARDROBE

SKYLIGHT UC UTILITY

CUPBOARD



# DIMENSIONS

KITCHEN
2.29M X 2.71M 7'6" X 8'11"

LIVING/DINING ROOM
5.21M X 6.93M 17'1" X 22'9"

BEDROOM 3.39M X 5.38M 11'2" X 17'8" UTILITY CUPBOARD 1.80M X 1.00M 5'10" X 3'3" SHOWER ROOM

2.28M X 2.10M 7'5" X 6'10"

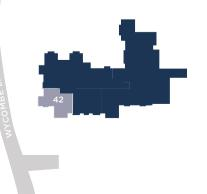
# KEY

REDUCED CEILING HEIGHT

ST STORE

WD WARDROBE
[[]] SKYLIGHT

UC UTILITY CUPBOARD



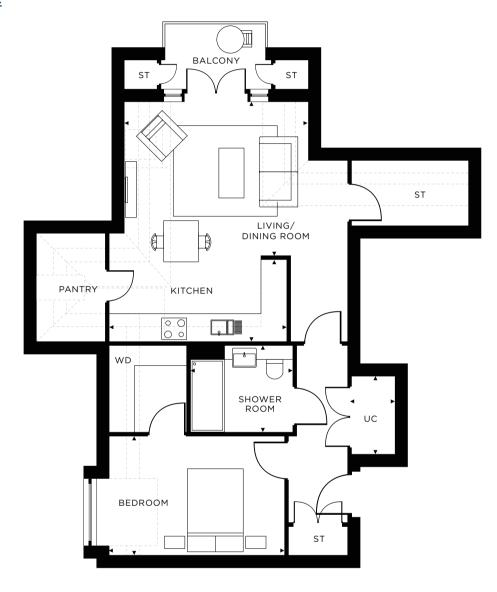
TOTAL AREA 80.38 M<sup>2</sup> 865.2 FT<sup>2</sup>

TOTAL AREA 77.02 M<sup>2</sup> 829.0 FT<sup>2</sup>

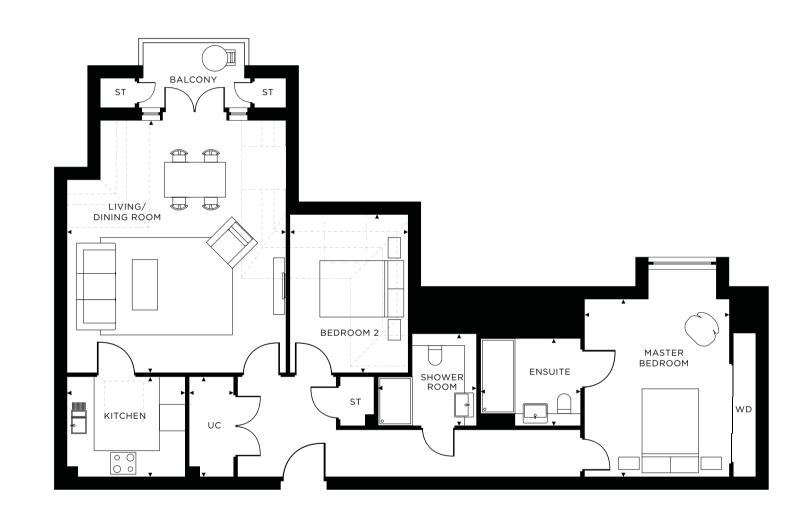
# **APARTMENT 43** THIRD FLOOR

# APARTMENT 44 THIRD FLOOR

# 1 BEDROOM HOME



# 2 BEDROOM HOME



### **DIMENSIONS**

KITCHEN 1.90M X 4.04M 6'3" X 13'3" LIVING/DINING ROOM

5.06M X 3.61M 16'7" X 11'10"

BEDROOM

2.77M X 3.98M 9'1" X 13'1"

# KEY

UTILITY CUPBOARD

SHOWER ROOM

1.00M X 1.80M 3'3" X 5'10"

2.28M X 2.00M 7'5" X 6'6"

REDUCED CEILING HEIGHT STORE ST

WD WARDROBE

SKYLIGHT UTILITY CUPBOARD



### **DIMENSIONS**

KITCHEN 2.29M X 2.71M 7'6" X 8'11" LIVING/DINING ROOM

5.02M X 5.75M 16'6" X 18'10" MASTER BEDROOM

3.36M X 3.96M 11'0" X 12'12"

BEDROOM 2 2.74M X 3.58M 8'12" X 11'9" UTILITY CUPBOARD 1.00M X 2.28M 3'3" X 7'5"

SHOWER ROOM 2.26M X 2.14M 7'4" X 7'0"

ENSUITE

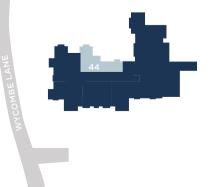
2.28M X 2.00M 7'5" X 6'6"

# KEY

REDUCED CEILING HEIGHT ST STORE

WARDROBE WD SKYLIGHT

UTILITY CUPBOARD



84.12 M<sup>2</sup> 905.5 FT<sup>2</sup> TOTAL AREA

TOTAL AREA 58.92 M<sup>2</sup> 634.2 FT<sup>2</sup>

# OUR ASSURANCE TO YOU

\_\_\_

We at Pegasus take care of the external building maintenance, buildings insurance and communal utility bills, all covered by your service charge. We also ensure the shared areas are meticulously cleaned and maintained.

Our dedicated team of friendly and approachable Lifehosts work to ensure the support provided is always tailored to customers' needs. The Property Management team makes regular visits to our communities and conducts annual service-charge meetings – all with complete transparency.

We strive to deliver the highest standard of service, and passionately believe that transparency is fundamental to maintaining our customers' peace of mind.

# **CONTACT INFORMATION**

\_

# LIFESTORY ADDRESS

\_

If you'd like to find out more about Wooburn Bales and keep up with the latest news, please contact:

01628 918 062 lifestory.group/wooburn-bales

10 Wycombe Lane, Wooburn Green, High Wycombe, HP10 OHE

wooburnbales@lifestory.group

# IMPORTANT NOTICE:

These details are intended to give a general indication of the proposed development and floor layouts and are believed to be correct at the time of printing. Lifestory reserves the right to make any changes thought necessary to the development, individual specifications or floor layouts at any time. The content of this brochure does not constitute an offer or form any contract or an inducement of any such contract. All dimensions are scaled from the architect's drawings. Final dimensions may vary slightly. Floorplans are for illustrative purposes only. Room measurements are taken from the floor plans and are to be used as a guide only.

