

Introducing... Lavender Fields

Lavender Fields will offer something for an array of different buyers. These 2, 3, 4 & 5 bed homes have a delightful location with beautiful rural surroundings.

Langley is a charming rural village with a unique real ale pub with an open fire and beer garden, perfect for a sit down after a long walk in the countryside! Langley borders Macclesfield Forest and is only three miles from Macclesfield itself. Macclesfield is home to a large array of high street shops, markets, a silk museum and art gallery, Golf Club and Macclesfield Town F.C.

Seddon Homes.co.uk

Arrangement of the homes

2, 3, 4 & 5 bedroom homes





The Alderley

2 bedroom semi detached bungalow with parking spaces Plots 52, 53, 54 & 55





The Shelley

3 bedroom semi detached house with parking spaces Plots 40 & 41





The Bowland

3 bedroom detached house with parking spaces

Plots 30, 34, 37, 38, & 48





The Lawton

3 bedroom detached house with integral single garage

Plots 8, 9, 15, 47, 66, 68 & 72





The Denshaw

3 bedroom mews house with parking spaces

Plots 22, 23, 24, 25, 26 & 27





The Ilkley

4 bedroom detached house with detached single garage/parking spaces

Plots 5, 17, 42, 64, 65 & 69





The Carron

4 bedroom detached house with integral single garage

Plots 14 & 35





The Brearley

4 bedroom detached house with integral single garage

Plots 3, 4, 12, 13, 16 & 70





The Hartford

4 bedroom detached house with integral single garage

Plots 10, 39, 44, 58 & 62





The Marsden

4 bedroom detached house with detached double garage

Plots 2, 49, 51, 59, 63 & 74





The Tatton

4 bedroom detached house with integral single garage

Plots 6, 46 & 75

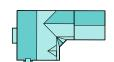




The Bramhall

5 bedroom detached house with integral double garage

Plots 11, 45, 56, 60 & 71





The Grizedale

5 bedroom detached house with integral double garage

Plots 7, 43, 50, 57, 61 & 73

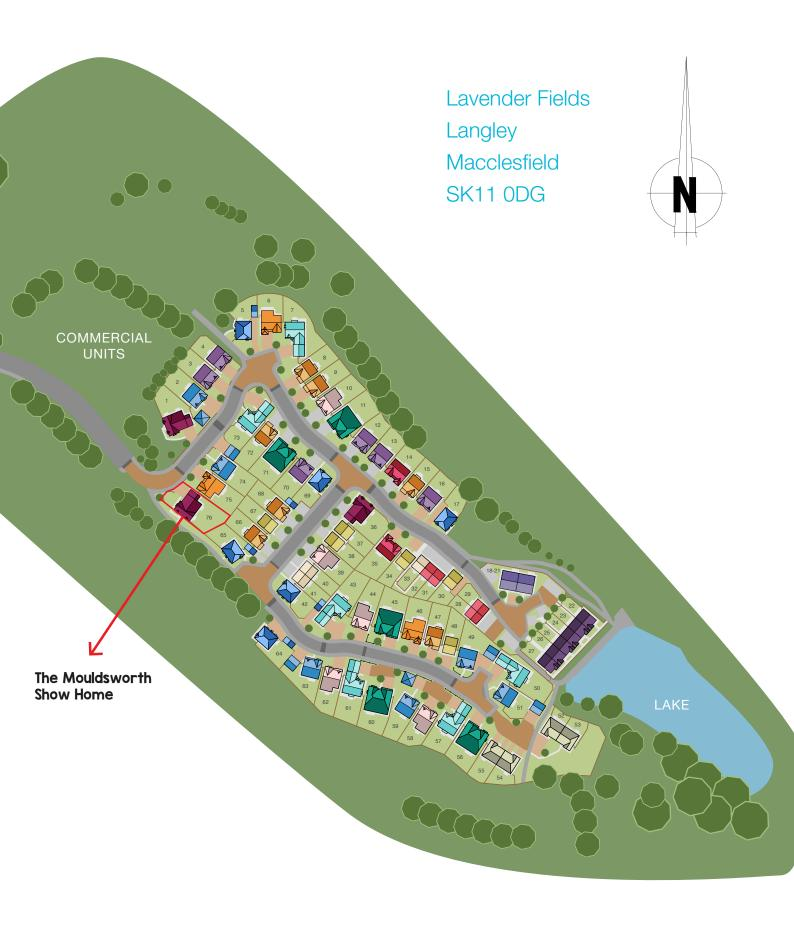




The Mouldsworth

5 bedroom detached house with integral double garage

Plots 1, 36 & 76



N.B. Plots 18-21, 28, 29 & 31-33 are Affordable Rented properties. Plots 37, 38, 40, 41 & 67 are Affordable properties.

The Alderley

2 bedroom semi detached bungalow with parking spaces



Ground floor



Lounge	10'7" x 15'6"	
Kitchen	10'7" x 11'4"	
Master Bedroom	10'3" x 9'1"	
En Suite	7'1" x 4'7"	
Bedroom 2	8'2" x 10'5"	
Bathroom	6'11" x 6'6"	

The Shelley



3 bedroom semi detached house with parking spaces



Ground floor



Lounge	13'8" x 12'3"
Kitchen/Dining	12'8" x 10'3"
Utility	4'2" x 5'3"
WC	4'2" x 4'7"

First floor



Master Bedroom	10'0" x 12'5"
Bedroom 2	10'0" x 10'0"
Bedroom 3	6'11" x 6'1"
Bathroom	6'11" x 6'6"

The Bowland

3 bedroom detached house with parking spaces



Ground floor



Lounge	14'4" x 13'9"	
Kitchen/Dining	13'5" x 10'11"	
Utility	4'1" x 5'7"	
WC	4'1" x 4'3"	

First floor



Master Bedroom	10'9" x 9'8"
En Suite	7'8" x 4'7"
Bedroom 2	10'9" x 10'1"
Bedroom 3	6'11" x 7'4"
Bathroom	6'11" x 6'6"

The Lawton

3 bedroom detached house with integral single garage



Ground floor



Lounge	13'1" x 12'1"
Kitchen	9'0" x 12'1"
Dining Room	8'1" x 12'3" (into bay)
WC	5'3" x 3'10"
Garage	9'9" x 15'10"

First floor



Master Bedroom	14'1" x 11'2"
En Suite	8'7" x 4'7"
Bedroom 2	12'2" x 10'9"
Bedroom 3	9'11" x 12'3"
Bathroom	8'0" x 7'2"

The Denshaw

3 bedroom mews house with parking spaces



Lower ground floor



 Kitchen
 8'2" x 17'6"

 Family / Dining Area
 17'9" x 11'11"

 Utility
 9'2" x 5'2"

Ground floor



Lounge	17'9" x 11'11"
WC	8'2" x 3'10"
Dining Room	8'2" x 13'0"
Store	2'4" x 4'3"

First floor



Master Bedroom	9'11" x 11'11"
En Suite	7'6" x 4'0"
Bedroom 2	8'11" x 10'0"
Bedroom 3	8'6" x 12'1"
Bathroom	5'7" x 6'11"
Store	2'3" x 3'1"

The Ikley

4 bedroom detached house with detached single garage/parking spaces



First floor

Ground floor



Lounge (into bay)	12'4" x 25'5"
Kitchen/Dining Area (into bay)	9'11" x 25'5"
Utility	6'9" x 5'11"
WC	6'9" x 4'5"



Master Bedroom	10'6" x 12'11"
En Suite	5'11" x 3'10"
Bedroom 2	10'2" x 10'11"
Bedroom 3	10'6" x 9'11"
Bedroom 4 (into bay)	11'11" × 11'11"
Bathroom	6'11" x 5'7"

The Carron

4 bedroom detached house with integral single garage



Ground floor



Lounge	11'4" x 14'10"
Kitchen/Family Area	29'10" x 9'11"
WC	3'6" x 6'6"
Garage	8'8" x 18'0"

First floor



Master Bedroom	12'4" x 11'2"
En Suite	8'3" x 4'7"
Bedroom 2	9'10" x 10'0"
Bedroom 3	11'4" x 9'0"
Bedroom 4	8'11" x 10'2"
Bathroom	6'11" x 6'6"

The Brearley

4 bedroom detached house with integral single garage



Ground floor



Lounge	11'0" x 18'3" (into bay)
Kitchen/Dining	21'9" x 11'3"
Utility	4'8" x 5'11"
WC	4'8" x 5'2"
Garage	7'11" x 17'4"

First floor



Master Bedroom	11'1" x 18'0" (into bay)
En Suite 1	6'3" x 5'10"
Bedroom 2	11'5" x 11'2"
En Suite 2	8'2" x 4'7"
Bedroom 3	11'4" x 9'9"
Bedroom 4	7'6" x 11'6"
Bathroom	6'11" x 8'0"

The Hartford

4 bedroom detached house with integral single garage



Ground floor



Lounge	11'0" x 18'3" (into bay)
Kitchen/Dining	21'9" x 11'3"
Family Area	17'9" x 7'9"
Utility	4'8" x 5'11"
WC	4'8" x 5'2"
Garage	7'11" x 17'4"

First floor



Master Bedroom	11'1" x 18'0" (into bay)
En Suite 1	6'3" x 5'10"
Bedroom 2	11'5" x 11'2"
En Suite 2	8'2" x 4'7"
Bedroom 3	11'4" x 9'9"
Bedroom 4	7'6" x 11'6"
Bathroom	6'11" x 8'0"

The Totton

4 bedroom detached house with integral single garage



Ground floor



Lounge	11'5" x 14'10"
Kitchen	12'2" x 10'00"
Family Area	17'8" x 17'10"
WC	3'6" x 6'6"
Garage	8'8" x 18'1"

First floor



Master Bedroom	11'2" x 10'5"
En Suite	7'6" x 10'5"
Bedroom 2	10'1" x 9'10"
Bedroom 3	9'0" x 11'5"
Bedroom 4	10'3" x 8'11"
Bathroom	5'7" x 6'11"

The Marsden

4 bedroom detached house with detached double garage



Ground floor



Lounge	11'0" x 18'3" (into bay)
Kitchen/Family Are	a 26'6" x 11'1"
Study	8'0" x 6'4"
Utility	8'0" x 6'2"
WC	8'0" x 3'5"

First floor



Master Bedroom	11'1" x 18'0" (into bay)
En Suite 1	6'3" x 5'10"
Bedroom 2	11'5" x 11'2"
En Suite 2	8'2" x 4'7"
Bedroom 3	11'4" x 9'9"
Bedroom 4	7'6" x 11'6"
Bathroom	6'11" x 8'0"

The Grizedale

5 bedroom detached house with integral double garage



Ground floor



Lounge	18'9" x 11'5"
Kitchen/Dining Area	9'11" x 22"
Utility	5'6" x 12'7"
Dining Room	9'6" x 11"
WC	4'3" x 3'6"
Study	8'6" x 6'11"
Garage	16'3" x 17'5"

First floor



Master Bedroom	14'4" x 11"
En Suite 1	4'8" x 8'6"
Bedroom 2	9'8" x 12'8"
En Suite 2	6'9" x 7'5"
Bedroom 3	10'6" x 11'4"
Bedroom 4	9'8" x 9'10"
Bedroom 5	8'4" x 7'10"
Bathroom	8'6" x 7'1"

The Bramhall

5 bedroom detached house with integral double garage



Ground floor



Lounge	12'10" x 18'5"
Kitchen	10'7" x 12'7"
Family/Dining Area	28'6" x 18'3"
Study	8'1" x 7'2"
Utility	6'0" x 6'11"
WC	6'0" x 4'5"
Garage	16'5" x 18'5"



First floor

Master Bedroom	16'7" x 10'5"
Dressing Room	7'7" x 7'9"
En Suite 1	8'7" x 5'2"
Bedroom 2	12'10" x 12'1"
En Suite 2	9'9" x 5'2"
Bedroom 3	10'0" x 11'7"
Bedroom 4	8'7" x 12'11"
Bedroom 5	9'6" x 7'0"
Bathroom	7'9" x 7'0"

The Mouldsworth

5 bedroom detached house with integral double garage



Ground floor

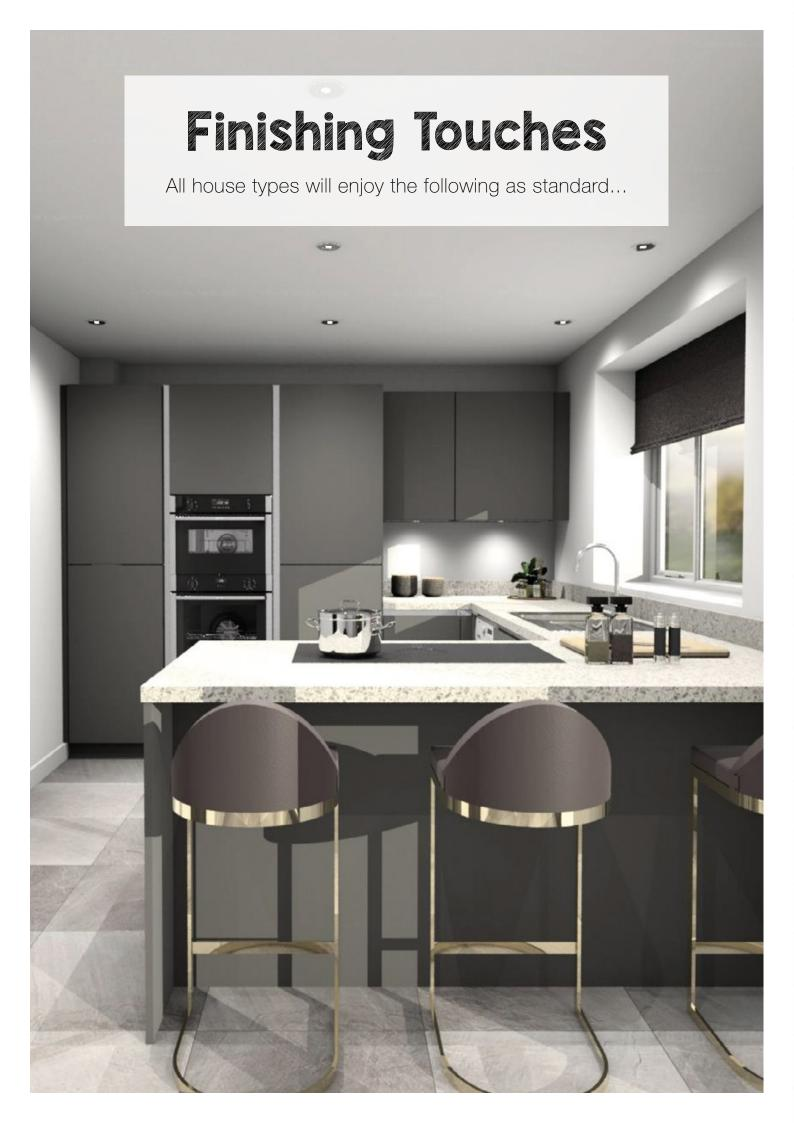


Lounge (into bay)	11'0" x 17'1"
Dining Room (into bay)	11'0" x 14'3"
Kitchen/Dining	11'0" x 18'9"
Study	8'5" x 7'1"
WC	6'8" x 3'3"
Garage	17'0" x 17'11"

First floor



Master Bedroom	14'7" x 13'2"
En Suite 1	8'3" x 8'1"
Bedroom 2	11'1" x 10'7"
En Suite 2	11'1" x 4'8"
Bedroom 3	12'2" x 8'6"
Bedroom 4	11'1" x 10'5"
Bedroom 5	11'1" x 7'8"
Bathroom	6'7" x 7'1"



Construction All the homes will be traditionally built using brick and block construction with a concrete tile roof. Foundations are to be traditional strip or piled. First floors will receive moisture resistant boarding.

Comfort and Security Dual zone thermostatically controlled central heating with energy efficient combi-boilers to 2 & 4 bedroom properties. Traditional central heating system to 5 bedrooms. (Alderley type to receive single zone control). Glass fibre roof insulation. Highly insulated walls. Locking uPVC windows with energy saving glazing. Multi point lock to front and rear doors. Gas point and fused spur to receive buyers own fire if need be to 4 bedroom homes. Fuse spur only to 2 bedroom properties. Class one flue to 5 bedroom properties.

Finishing Touches Contemporary skirting board and architrave. Modern panelled internal doors with a white satin finish. Built in robes to all master bedrooms or dressing rooms where applicable, to 4 and 5 bedroom homes only. Chrome sockets and switch plates to kitchen, bathroom and en suite/s. Hand built German SieMatic kitchens by Stuart Frazer.

Paintwork Front, rear, personnel and garage doors finished in accordance with architect's specification. White gloss to all internal timbers including stair spindles. Plastered walls and ceilings will receive white matt emulsion.

Bathrooms, En Suites and Cloakrooms Stylish white sanitary ware from Ideal Standard mostly incorporated within a tiled boxed unit with laminate over shelf to selected house types only. Glazed shower cubicles with thermostatic mains showers with rainfall shower head to master en suite and electric shower to second en suite (all 5 bedroom homes will feature rainfall shower head to second en suite as standard). Mixers to all baths. Chromium plated ceramic disk taps. Half height Villeroy & Boch wall tiling around bath and full height to shower cubicles with splash back elsewhere to tiler's discretion. Chrome LED downlights and heated towel rail to all en suites & bathrooms (excludes cloakrooms).

Electrical TV points to lounge and master bedroom. BT socket outlets to lounge, master bedroom and study (where applicable). Shaver points to bathroom and en suite. USB charging sockets to kitchen & master bedroom. Loft light point switched to landing. All internal light points low energy. LED dual porch light. Chrome effect door bell and chimes.

External Black uPVC fascia, ventilated soffit and rainwater goods. Turfed front & rear gardens. Where there is an existing tree within the plot boundary we would typically not turf under the circumference of the canopy. Tarmacadam driveway. Timber close boarded fencing & gate. Light and power point to garage. Garden tap. Estate landscaping in accordance with architect's approved layout. Some plots to receive PV panels – please speak to your Sales Advisor for more information.

Warranty All homes carry the NHBC 10-year warranty (from date of CML sign off).

Tenure Freehold. Maintenance fee is estimated £350 per annum.

General Seddon Homes operates under the Consumer Code for Home Builders guidance. A copy of the Code is available from any member of our team and will be given to all buyers at point of reservation or can be downloaded from our website **www.seddonhomes.co.uk/consumercode.**Due to global supply chain issues, it may be necessary to substitute appliances with an alternative brand or model

number.





Kitchen Finishing Touches	Alderley		Shelley Bowland Lawton		Denshaw	IIkley	Carron	Brearley	Hartford	Tatton	Marsden	Bramhall	Grizedale	Bramhall Grizedale Mouldsworth
Hand built SieMatic kitchen by Stuart Frazer	>	>	>	>	>	>	>	>	>	>	>	>	>	>
Bora Induction Hob with built in extraction					>	>	>	>	>	>	>	>	>	>
Neff 80cm Induction Hob	>	>												
Neff 60cm Induction Hob			>	>										
Neff Slide & Hide Oven		>	>	>	>	>	>	>	>	>	>	>	>	>
Neff Double Oven	>													
Neff Microwave				>	>	>	>	>	>	>	>	>	>	>
Integrated 50:50 Fridge Freezer	^	>	/	>	/	1	/	/	^	/	/	>	>	>
Integrated Dishwasher	>	>	>	>	>	>	>	>	>	>	>	>	>	>
Intagrated Washer/Dryer	^	>		>			1			/				>
90cm Stainless Steel Chimney Cooker Hood	^	>	/	>										
Hard wearing high quality laminate worktops	^	>	/	>	/	1	1	/	^	/	/	>	/	>
Glass Splashback behind hob only	>	>	>	>										
Under cupboard lighting	1	>	>	>	>	~	1	~	~	1	1	>	~	>
Soft close doors & drawers	1	>	/	^	/	1	1	^	^	1	1	>	^	>
Ceramic floor tiling to kitchen area only	~	>	>	>	>	^	1	~	~	1	1	>	1	>
Chrome LED ceiling lights	>	>	>	>	>	>	>	>	>	>	>	>	>	>

*Subject to build stage

This specification is for general guidance only and purchasers are requested to satisfy themselves fully of the specification applicable to the home of their choice before reservation. Seddon Homes pursues a policy of continuous improvement so whilst every effort has been made to ensure this information is correct, it is intended only as a guide and the company reserves the right to alter the specification as necessary and without prior notice. This does not form any part of a contract or sale. Please speak to your Sales Advisor for more information. Due to global supply chain issues, it may be necessary to substitute appliances with an alternative brand or model number.



















Cake Meetings

Buying a new build home is an exciting experience that will be one of the biggest decisions you'll ever make. At Seddon Homes we want to take the stress out of the home buying process and make your experience as enjoyable as possible. That's why our Sales Advisors are on hand to help you understand every stage of the home buying process and assist with the move to your new home.

We don't believe in simply sending large amounts of information by email and then leaving you to make all the difficult decisions. For this reason, Seddon Homes include cake meetings as part of the home buying process. This is a chance for our Sales Advisors to sit down with you and discuss your new home whilst enjoying some sweet treats. We will help break down the jargon involved in the conveyancing process and discuss any questions you might have regarding your new home. Our Sales advisors will even help you choose the fixtures, fittings and extras that will complete your home.

Moving into your new home shouldn't feel like a chore. Together we can make every step of the way as exciting as the first ensuring your happy memories of your new home begin on the day you decided to make it a Seddon Home.









Langley

Macclesfield is home to the second largest manufacturing site and European centre for packaging for global pharmaceutical company, AstraZeneca. The Macclesfield site alone employs around 1,800 people and distributes medicines to 130 global markets.

Tytherington Business Park is only around 5 miles from Lavender Fields.

We're available
Thursday to Monday
10am - 5pm
01625 447 054

lavenderfields@seddonhomes.co.uk

Langley is home to St Dunstan Inn, a unique real ale pub with an open fire and beer garden, perfect for a sit down after a long walk in the countryside!

The nearest schools are St James Pre School and Hollihey Primary in nearby Sutton. Ash Grove Primary School and Nursery is located in Macclesfield together with a good local secondary school, The Macclesfield Academy.










Find us

Lavender Fields, Langley, Macclesfield, SK11 0DG







Birchwood One Business Park, Dewhurst Road, Birchwood Warrington, WA3 7GB













