



















The vast shopping and retail destination, Bluewater, is a 25 minute drive via the A2. Indulge amongst the tempting range of 330 shops including Hugo Boss, Dune London, Lacoste, Tommy Hilfiger, Gant, Fred Perry, LK Bennett, Karen Millen, Michael Kors, Whistles and Zara; as well as a cinema complex, restaurants and seasonal events.

Maidstone is well served with stylish department stores, well-known high street brands and spacious shopping centres as well as a thriving twice-weekly market at Lockmeadow. Fremlin Walk shopping centre houses an array of premium brands and high street names that exceed the everyday shopping experience.

Pudding Lane and Union Street are hosts to quirky, unique shops for something a little bit different. Just across the River Medway, St Peters Wharf retail park offers yet more shopping opportunities. A wide range of supermarkets are within easy reach with a comprehensive choice for all everyday needs.











Michelin guide.

Springfield Park.

The centre of Maidstone is a hive of activity in the evenings with party goers, theatre and

Theatre goers will enjoy a variety of entertainment from drama to dance and comedy to music. Since 1955 The Hazlitt Theatre has been a stage to entertain. With its proscenium arch and intimate auditorium it hosts productions to entertain the whole family. Lockmeadow Centre provides a one stop place of entertainment including a multi-screen cinema, ten pin bowling, a gym and a pool as well as a trampoline park and when you have worked up an appetite there are a selection of eateries to enjoy.

For those interested in fitness, Maidstone Leisure Centre is only 2 miles away. The centre offers a variety of sporting activities including a gym, swimming pool with diving boards, workout studios and sports hall with courts. There are two golf courses to choose from, the Marriott Tudor Park Golf Course and the Cobtree Manor Park Golf Course, both of which are within 5 miles of

cinema enthusiasts and diners. With over 80 different restaurants, bistros, coffee shops and fast food outlets, the choice of cuisine is endless with any taste, budget or style catered for. A short 15 minute walk will reveal the delights of Buenos Aires Nights Steakhouse or La Villetta, an authentic Italian restaurant voted No. 1 on TripAdvisor. A little further afield is the renowned, two rosette award-winning Fish on the Green restaurant which is listed in the















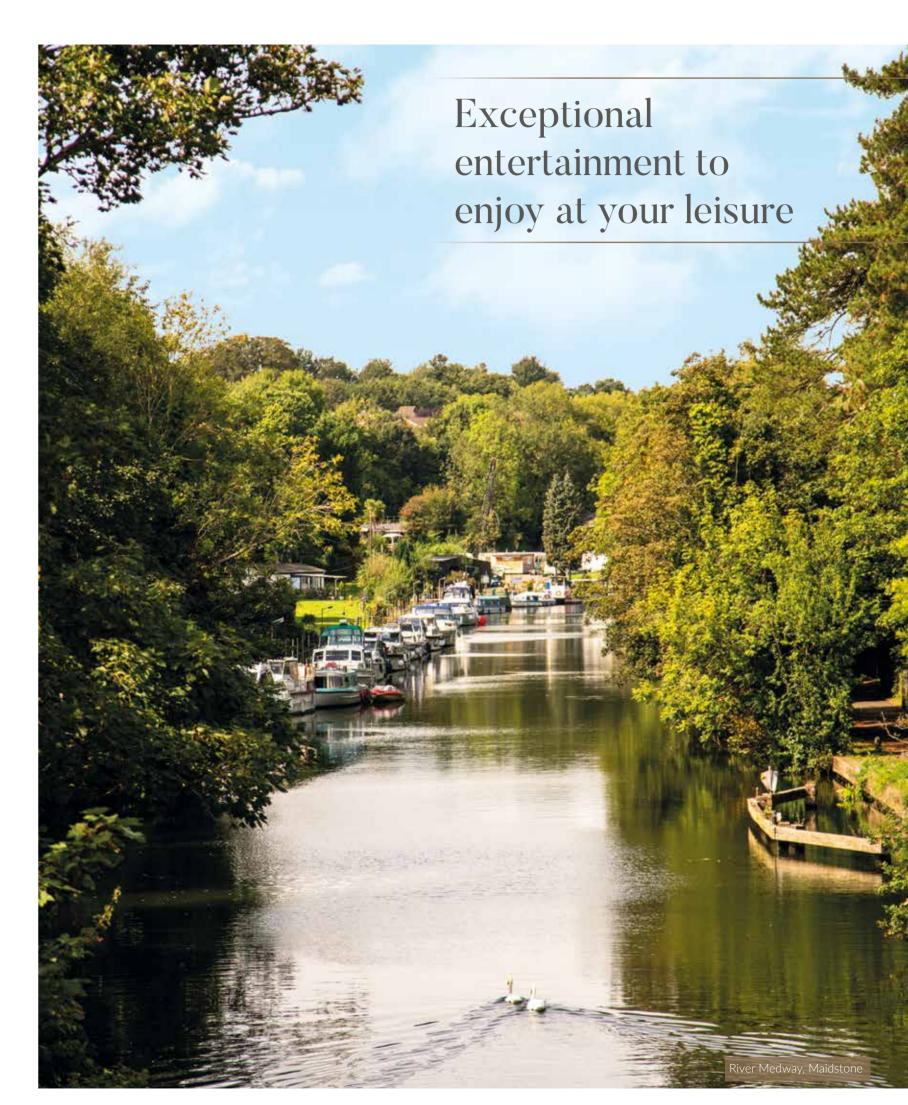





























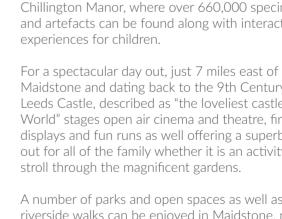




summer months is to take a walk or cycle along the Medway Tow Path by the river. Alternatively, take a boat trip from Teston to the medieval Archbishop's Palace in Maidstone and enjoy the Mediterranean cuisine at Maidstone's only floating restaurant, Embankments Bar and Grill. For something completely different why not pay a visit to Maidstone's All Saints Church which is the site of the memorial to Lawrence Washington, a relative of the first president of the United States, George Washington.



Maidstone Museum and Bentlif Art Gallery are housed in the beautiful Elizabethan manor house, Chillington Manor, where over 660,000 specimens and artefacts can be found along with interactive



Maidstone and dating back to the 9th Century, Leeds Castle, described as "the loveliest castle in the World" stages open air cinema and theatre, firework displays and fun runs as well offering a superb day out for all of the family whether it is an activity or a

A number of parks and open spaces as well as riverside walks can be enjoyed in Maidstone, notably the historic Mote Park spanning over 180 hectares; a freely accessible facility which includes a lake, childrens play areas, woodlands, heathland and grasslands as well as activities for all the family and a café for refreshments.



The development sits on the edge of the River Medway alongside the stunning Whatman Park. Holding a Green Flag Award for Excellence with two nature reserves, a skate park, adventure play areas, a treetop walk and riverstage open-air arena, Whatman Park is a tranquil yet appealing place to spend some downtime.

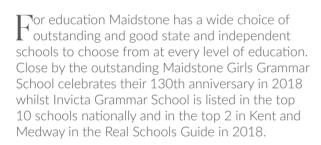












Mid Kent College of Higher and Further Education, which benefited from a £25 million investment for major redevelopment work in 2014, offers a variety of academic and vocational courses. To the north in Medway is the renowned University of Kent; a highly regarded research facility.

As part of the North Kent Enterprise Zone the Kent Medical Campus in Maidstone is an integrated centre of excellence for health, science and education and will provide 4,000 employment opportunities. Innovation Park Medway has confirmed it will receive £4.4 million government funding and will attract engineering and digital technology companies. The development of Ebbsfleet Garden City will also provide up to 30,000 jobs. Springfield Park is located just 51 minutes from central London by train, so the employment opportunities are endless. The City of London also offers a plethora of renowned universities and educational facilities including Kings College and Imperial College London.



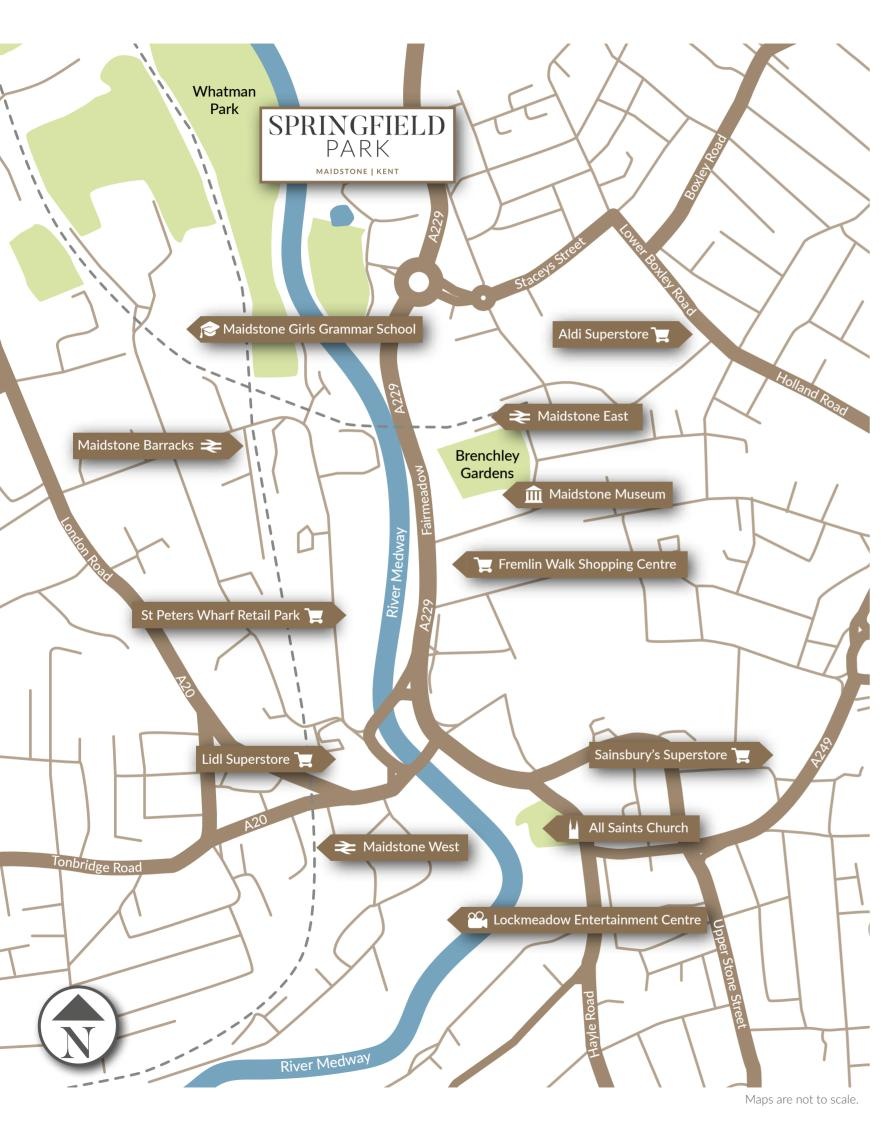












It's all about the location

Springfield Park is situated a mere 1.5 miles from the M20, which leads directly to the M25 London circular and takes only 18 minutes to reach by car. Commuters can be in central London in an hour from Maidstone West train station, just a 6 minute drive from Springfield Park.

Maidstone is in a prime location for travel links, with Gatwick Airport 40.7 miles from your new home. To the Southeast, Ashford Eurotunnel is a short 29 minute drive and Dover Port is only 44 miles away.



Springfield Park to



Maidstone West Train Station to



Maidstone East Train Station to





Specifications with you in mind

Designer Kitchens

- Zanussi stainless steel electric fan oven
- Zanussi ceramic hob and Caple stainless steel chimney extractor
- Zanussi integrated fridge/freezer, washer/dryer and dishwasher
- Choice of designer units by Oakwood Kitchens*
- Choice of quartz stone worktops and upstands*
- Stainless steel splashback to hob
- Fascino stainless steel sink with oversized single bowl and integrated removable chopping board
- Fascino designer curved tap with clipped hose-spray extension
- Fascino instant boiling water tap
- Integrated stainless steel soap dispenser
- LED lighting under kitchen wall units

Luxury Bathrooms & En-Suites

- Fascino digitally controlled Smart Tap
- Smart Mirror with LED lighting, shaver socket, digital clock and de-mist pad
- Walnut vanity unit with integrated storage space and black porcelain worktop
- RAK Ceramics basin
- RAK Ceramics Hygiene+ WC with RAKRimless™ pan and soft close ergonomic design seat
- Fascino Smart Shower and Smart Bath
- Heated chrome towel rails
- Choice of RAK Ceramics porcelain wall and floor tile colour with polished and matt finishes*
- Low-level LED strip lighting to bath

 $^{^{\}ast}$ Choices from developer's range and subject to stage of construction.



























Finer details for luxury living

General Specifications

- Forest oak doors with polished chrome ironmongery, matching wrapped door-lining, architraves
 and skirtings.
- Choice of white oak or ebony oak strip wood flooring to entrance hall, living area, dining area, kitchen and cloakrooms/cupboards*
- Choice of carpets with underlay to bedrooms*
- Fitted wardrobes to master bedroom
- Television and telephone points to living area and master bedroom
- USB double power sockets to living room, kitchen and master bedroom
- Gas fired heating system via radiators
- Smoke alarm and CO detectors
- Double-glazed uPVC windows
- Audio/visual entry system
- Sprinkler system installed to all plots

^{*} Choices from developer's range and subject to stage of construction.

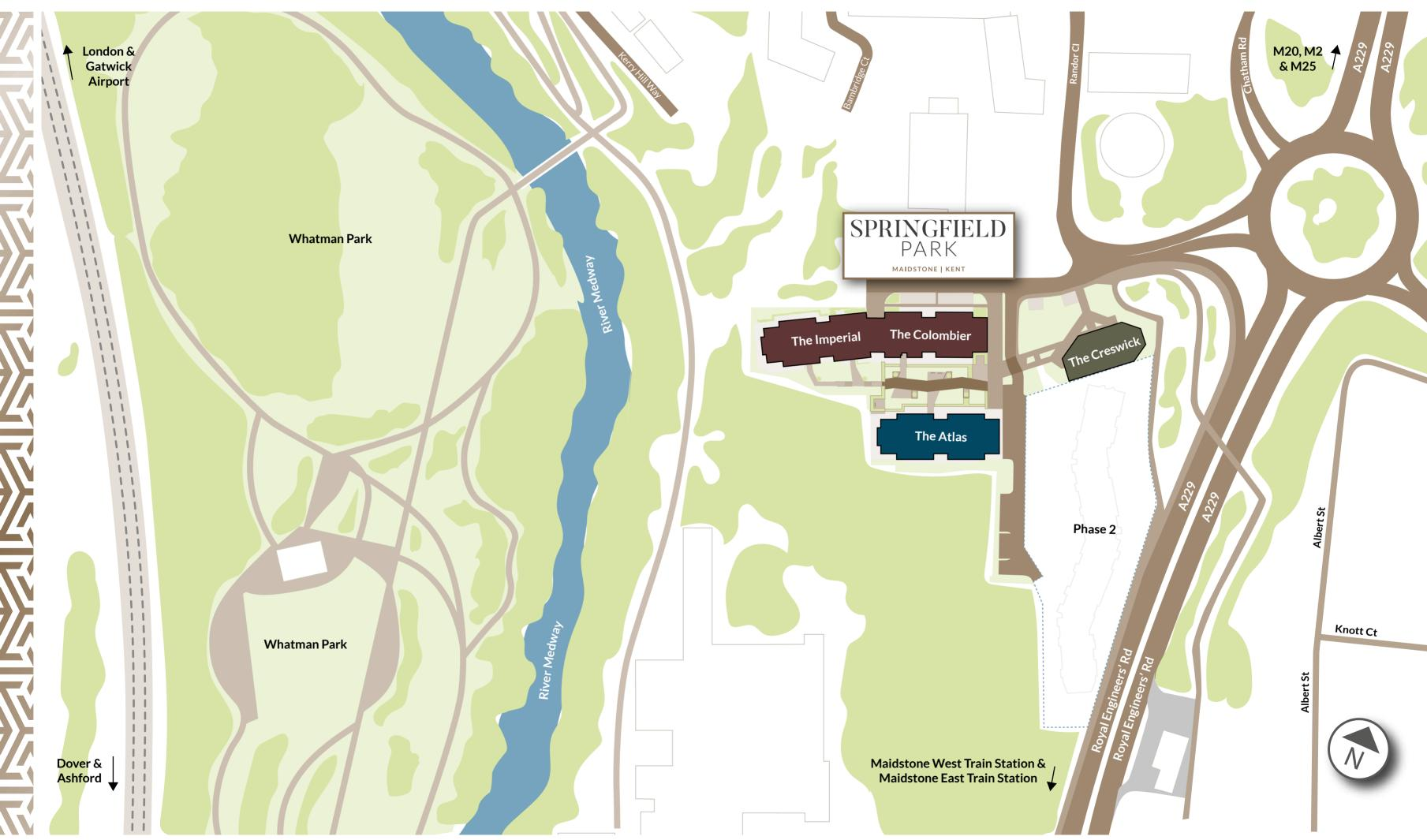














Map is not to scale.













 \mathcal{LL}









1 Bedroom

Plots 141, 148(h), 204 & 211(h)

Overall Size - 54.2 m² | 582.9 ft²



Kitchen/Living/Dining Area Master Bedroom 8.6m x 4.3m 4.0m x 2.9m 28'3" x 14'2" 13'1" x 9'4"

Plots 204 & 211 have a different width window to living area.

	THE ATLAS	THE COLOMBIER	THE IMPERIAL	
FLOOR 6				FLOOR 6
FLOOR 5	148 141	211 204		FLOOR 5
FLOOR 4				FLOOR 4
FLOOR 3				FLOOR 3
FLOOR 2				FLOOR 2
FLOOR 1				FLOOR 1
GROUND FLOOR				GROUND FLOOR
LOWER GROUND 1				LOWER GROUND 1
LOWER GROUND 2				LOWER GROUND 2

Floor plans, dimensions and configurations are included for guidance only, may be subject to revision during construction,

please refer to current drawings with a Sales Consultant. Dimensions listed are not inclusive of balcony and terrace areas.

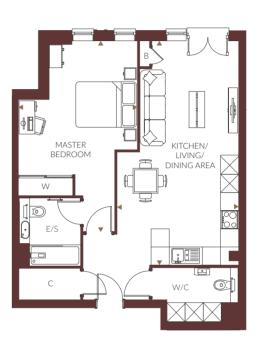
C - Cupboard, B - Boiler, W - Wardrobe, E/S - En-suite. Dimensions taken from ▶

Type 16

1 Bedroom

Plot 154

Overall Size - 62.7 m² | 675.4 ft²



Kitchen/Living/Dining Area Master Bedroom 7.4m x 4.0m 6.3m x 3.9m 24'3" x 13'1" 20'8" x 12'10"

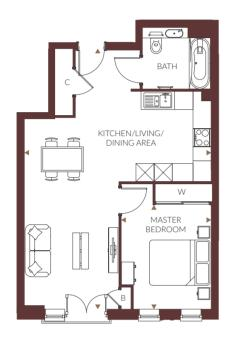
	THE ATLAS	THE COLOMBIER	THE IMPERIAL	
FLOOR 6				FLOOR 6
FLOOR 5				FLOOR 5
FLOOR 4				FLOOR 4
FLOOR 3				FLOOR 3
FLOOR 2				FLOOR 2
FLOOR 1				FLOOR 1
GROUND FLOOR		154		GROUND FLOOR
LOWER GROUND 1				LOWER GROUND 1
LOWER GROUND 2				LOWER GROUND 2



1 Bedroom

Plot 155

Overall Size - 53.0 m² | 570.7 ft²



Kitchen/Living/Dining Area Master Bedroom 8.6m x 6.2m 3.4m x 3.0m 28'3" x 20'4" 11'2" x 9'10"

	THE ATLAS	THE COLOMBIER	THE IMPERIAL	
FLOOR 6				FLOOR 6
FLOOR 5				FLOOR 5
FLOOR 4				FLOOR 4
FLOOR 3				FLOOR 3
FLOOR 2				FLOOR 2
FLOOR 1				FLOOR 1
GROUND FLOOR		155		GROUND FLOOR
LOWER GROUND 1				LOWER GROUND 1
LOWER GROUND 2				LOWER GROUND 2

Type 21

1 Bedroom

Plots 161(h), 220, 229, 236(h), 241, 248(h), 253, 260(h), 265 & 272(h) Overall Size - 58.0 m² | 624.4 ft²



Kitchen/Living/Dining Area Master Bedroom 8.6m x 5.5m 4.0m x 3.4m 28'3" x 18'4" 13'1" x 11'2"

Plots 161 has a terrace instead of two balconies.

Plots 236 & 229 have two single windows instead of a double window to dining area.

	THE ATLAS	THE COLOMBIER	THE IMPERIAL	
FLOOR 6				FLOOR 6
FLOOR 5				FLOOR 5
FLOOR 4				FLOOR 4
FLOOR 3			265 272	FLOOR 3
FLOOR 2			253 260	FLOOR 2
FLOOR 1			241 248	FLOOR 1
GROUND FLOOR		161	229 236	GROUND FLOOR
LOWER GROUND 1			220	LOWER GROUND 1
LOWER GROUND 2				LOWER GROUND 2

Floor plans, dimensions and configurations are included for guidance only, may be subject to revision during construction, please refer to current drawings with a Sales Consultant. Dimensions listed are not inclusive of balcony and terrace areas.

C - Cupboard, B - Boiler, W - Wardrobe, E/S - En-suite. Dimensions taken from ▶



1 Bedroom

Plots 162, 165(h), 172, 175(h), 182, 185(h), 192 & 195(h)

Overall Size - 57.2 m² | 615.8 ft²



Kitchen/Living/Dining Area Master Bedroom 6.1m x 4.5m 4.9m x 3.1m 19'11" x 14'9" 16'1" x 10'1"

Plot 165 has two single windows instead of a double window to dining area. Plots 165, 175, 185 & 195 do not have a sidelight on balcony doors to living area. Plots 172, 182 & 185 have a different width window to master bedroom. Plot 175 has two single windows instead of a double window to master bedroom.

	THE ATLAS	THE COLOMBIER	THE IMPERIAL	
FLOOR 6				FLOOR 6
FLOOR 5				FLOOR 5
FLOOR 4		192 195		FLOOR 4
FLOOR 3		182 185		FLOOR 3
FLOOR 2		172 175		FLOOR 2
FLOOR 1		162 165		FLOOR 1
GROUND FLOOR				GROUND FLOOR
LOWER GROUND 1				LOWER GROUND 1
LOWER GROUND 2				LOWER GROUND 2

Type 23

1 Bedroom

Plots 163, 164(h), 173, 174(h), 183, 184(h), 193 & 194(h)

Overall Size - 53.0 m² | 570.7 ft²



Kitchen/Living/Dining Area Master Bedroom 8.6m x 6.2m 4.1m x 3.0m 28'1" x 20'4" 13'5" x 9'10"

Plots 193 & 194 do not have a sidelight on balcony doors to living area.

	THE ATLAS	THE COLOMBIER	THE IMPERIAL	
FLOOR 6				FLOOR 6
FLOOR 5				FLOOR 5
FLOOR 4		193 194		FLOOR 4
FLOOR 3		183 184		FLOOR 3
FLOOR 2		173 174		FLOOR 2
FLOOR 1		163 164		FLOOR 1
GROUND FLOOR				GROUND FLOOR
LOWER GROUND 1				LOWER GROUND 1
LOWER GROUND 2				LOWER GROUND 2

Floor plans, dimensions and configurations are included for guidance only, may be subject to revision during construction, please refer to current drawings with a Sales Consultant. Dimensions listed are not inclusive of balcony and terrace areas.

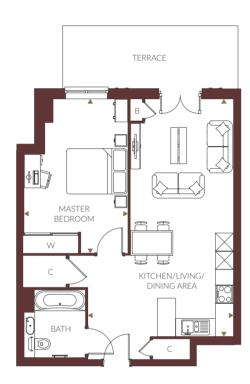
C - Cupboard, B - Boiler, W - Wardrobe, E/S - En-suite. Dimensions taken from ▶



1 Bedroom

Plot 215

Overall Size - 57.8 m² | 621.7 ft²



Kitchen/Living/Dining Area Master Bedroom 7.9m x 4.8m 5.2m x 3.5m 25'11" x 15'9" 17'0" x 11'6"

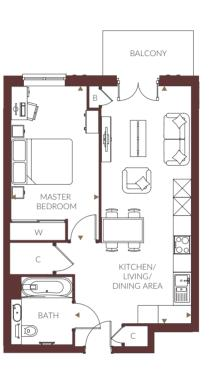
	THE ATLAS	THE COLOMBIER	THE IMPERIAL	
FLOOR 6				FLOOR 6
FLOOR 5				FLOOR 5
FLOOR 4				FLOOR 4
FLOOR 3				FLOOR 3
FLOOR 2				FLOOR 2
FLOOR 1				FLOOR 1
GROUND FLOOR				GROUND FLOOR
LOWER GROUND 1				LOWER GROUND 1
LOWER GROUND 2			215	LOWER GROUND 2

Type 31

1 Bedroom

Plots 222, 231, 243 & 255

Overall Size - 50.9 m² | 548.2 ft²



Kitchen/Living/Dining Area Master Bedroom 7.9m x 3.9m 5.1m x 2.9m 25'11" x 12'10" 16'9" x 9'6"

Plot 222 has a different width window to master bedroom.

Plot 231 has two single windows instead of a double window to master bedroom.

	THE ATLAS	THE COLOMBIER	THE IMPERIAL	
FLOOR 6				FLOOR 6
FLOOR 5				FLOOR 5
FLOOR 4				FLOOR 4
FLOOR 3				FLOOR 3
FLOOR 2			255	FLOOR 2
FLOOR 1			243	FLOOR 1
GROUND FLOOR			231	GROUND FLOOR
LOWER GROUND 1			222	LOWER GROUND 1
LOWER GROUND 2				LOWER GROUND 2



1 Bedroom

Plot 227

Overall Size - 62.0 m² | 667.5 ft²



Kitchen/Living/Dining Area Master Bedroom 6.1m x 5.9m 4.9m x 3.2m

19'11" x 19'4" 16'1" x 10'6"

	THE ATLAS	THE COLOMBIER	THE IMPERIAL	
FLOOR 6				FLOOR 6
FLOOR 5				FLOOR 5
FLOOR 4				FLOOR 4
FLOOR 3				FLOOR 3
FLOOR 2				FLOOR 2
FLOOR 1				FLOOR 1
GROUND FLOOR				GROUND FLOOR
LOWER GROUND 1			227	LOWER GROUND 1
LOWER GROUND 2				LOWER GROUND 2

Type 33

1 Bedroom

Plot 228

Overall Size - 60.4 m² | 650.3 ft²



Kitchen/Living/Dining Area Master Bedroom 8.6m x 4.1m 4.9m x 3.1m 28'3" x 13'5" 16'1" x 10'2"

	THE ATLAS	THE COLOMBIER	THE IMPERIAL	
FLOOR 6				FLOOR 6
FLOOR 5				FLOOR 5
FLOOR 4				FLOOR 4
FLOOR 3				FLOOR 3
FLOOR 2				FLOOR 2
FLOOR 1				FLOOR 1
GROUND FLOOR				GROUND FLOOR
LOWER GROUND 1			228	LOWER GROUND 1
LOWER GROUND 2				LOWER GROUND 2

Floor plans, dimensions and configurations are included for guidance only, may be subject to revision during construction,

please refer to current drawings with a Sales Consultant. Dimensions listed are not inclusive of balcony and terrace areas.

C - Cupboard, B - Boiler, W - Wardrobe, E/S - En-suite. Dimensions taken from



1 Bedroom

Plots 234, 246 & 258

Overall Size - 51.9 m² | 559.1 ft²



Kitchen/Living/Dining Area Master Bedroom 8.6m x 3.6m 5.4m x 2.8m 28'3" x 11'11" 17'9" x 9'2"

Plot 234 has two single windows instead of a double window to master bedroom.

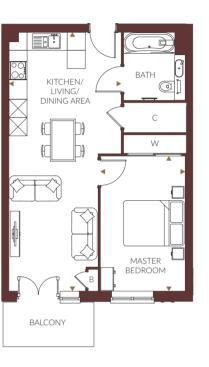
	THE ATLAS	THE COLOMBIER	THE IMPERIAL	
FLOOR 6				FLOOR 6
FLOOR 5				FLOOR 5
FLOOR 4				FLOOR 4
FLOOR 3				FLOOR 3
FLOOR 2			258	FLOOR 2
FLOOR 1			246	FLOOR 1
GROUND FLOOR			234	GROUND FLOOR
LOWER GROUND 1				LOWER GROUND 1
LOWER GROUND 2				LOWER GROUND 2

Type 36

1 Bedroom

Plots 237, 240(h), 249, 252(h), 261, 264(h), 273 & 276(h)

Overall Size - 50.8 m² | 546.4 ft²



Kitchen/Living/Dining Area Master Bedroom 8.5m x 3.7m 4.5m x 2.8m 27'11" x 12'2" 14'9" x 9'2"

Plots 240 & 237 have a different width window to master bedroom.

Plots 249 & 252 have two single windows instead of a double window to master bedroom.

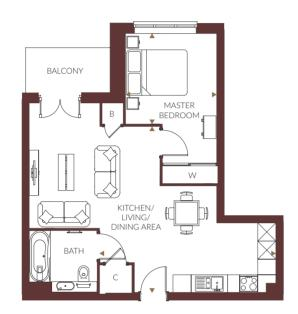
	THE ATLAS	THE COLOMBIER	THE IMPERIAL	
FLOOR 6				FLOOR 6
FLOOR 5				FLOOR 5
FLOOR 4				FLOOR 4
FLOOR 3			276 273	FLOOR 3
FLOOR 2			264 261	FLOOR 2
FLOOR 1			252 249	FLOOR 1
GROUND FLOOR			240 237	GROUND FLOOR
LOWER GROUND 1				LOWER GROUND 1
LOWER GROUND 2				LOWER GROUND 2



1 Bedroom


Plots 266 & 271(h)

Overall Size - 51.4 m² | 553.3 ft²



Kitchen/Living/Dining Area Master Bedroom 5.8m x 5.5m 3.1m x 3.0m 19'0" x 18'1" 10'2" x 9'10"

	THE ATLAS	THE COLOMBIER	THE IMPERIAL	
FLOOR 6				FLOOR 6
FLOOR 5				FLOOR 5
FLOOR 4				FLOOR 4
FLOOR 3			266 271	FLOOR 3
FLOOR 2				FLOOR 2
FLOOR 1				FLOOR 1
GROUND FLOOR				GROUND FLOOR
LOWER GROUND 1				LOWER GROUND 1
LOWER GROUND 2				LOWER GROUND 2





2 Bedroom

Plot 91

Overall Size - 63.9 m² | 688.0 ft²



Kitchen/Living/Dining Area Master Bedroom Bedroom 2 8.5m x 3.1m 3.5m x 3.0m

4.2m x 2.8m

27'11" x 10'2" 10'0" x 11'5" 13'9" x 9'2"

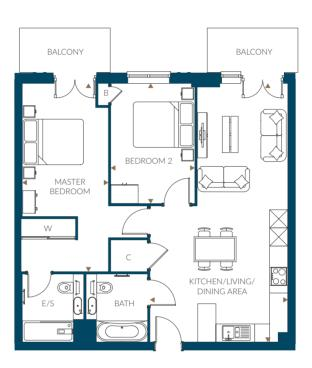
	THE ATLAS	THE COLOMBIER	THE IMPERIAL	
FLOOR 6				FLOOR 6
FLOOR 5				FLOOR 5
FLOOR 4				FLOOR 4
FLOOR 3				FLOOR 3
FLOOR 2				FLOOR 2
FLOOR 1				FLOOR 1
GROUND FLOOR	91			GROUND FLOOR
LOWER GROUND 1				LOWER GROUND 1
LOWER GROUND 2				LOWER GROUND 2

Type 2

2 Bedroom

Plots 92(h), 95, 102(h), 105, 112(h), 115, 122(h), 125, 132(h), 135, 167(h), 170, 177(h), 180, 187(h), 190, 197(h) & 200

Overall Size - 77.1 m² | 829.6 ft²



 Kitchen/Living/Dining Area
 8.6m x 4.6m
 28'3" x 15'1"

 Master Bedroom
 6.2m x 2.9m
 20'4" x 9'6"

 Bedroom 2
 4.0m x 2.8m
 13'1" x 9'2"

Plots 92 & 95 have a terrace instead of a balcony and have a double window instead of doors to master bedroom.

Plots 102, 112, 115, 105, 167, 170, 177, 197 & 200 have a different width window to bedroom 2.

	THE ATLAS	THE COLOMBIER	THE IMPERIAL	
FLOOR 6				FLOOR 6
FLOOR 5				FLOOR 5
FLOOR 4	135 132	200 197		FLOOR 4
FLOOR 3	125 122	190 187		FLOOR 3
FLOOR 2	115 112	180 177		FLOOR 2
FLOOR 1	105 102	170 167		FLOOR 1
GROUND FLOOR	95 92			GROUND FLOOR
LOWER GROUND 1				LOWER GROUND 1
LOWER GROUND 2				LOWER GROUND 2

Floor plans, dimensions and configurations are included for guidance only, may be subject to revision during construction, please refer to current drawings with a Sales Consultant. Dimensions listed are not inclusive of balcony and terrace areas.

C - Cupboard, B - Boiler, W - Wardrobe, E/S - En-suite. Dimensions taken from

42



Type 3

2 Bedroom

Plots 93, 94(h), 103, 104(h), 113, 114(h), 123, 124(h), 133, 134(h), 168, 169(h), 178, 179(h), 188, 189(h), 198 & 199(h)

Overall Size - 69.9 m² | 752.5 ft²



 Kitchen/Living/Dining Area
 7.0m x 4.7m
 23'0" x 15'5"

 Master Bedroom
 6.1m x 2.8m
 20'0" x 9'2"

 Bedroom 2
 3.8m x 2.8m
 12'6" x 9'2"

Plots 93 & 94 have a terrace instead of a balcony and do not have additional triple window to living area. Plots 103, 104 & 168 have two single windows instead of a double window to master bedroom.

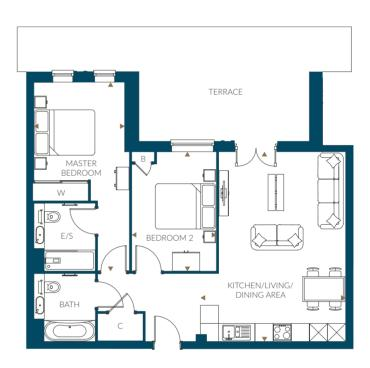
	THE ATLAS	THE COLOMBIER	THE IMPERIAL	
FLOOR 6				FLOOR 6
FLOOR 5				FLOOR 5
FLOOR 4	134 133	199 198		FLOOR 4
FLOOR 3	124 123	189 188		FLOOR 3
FLOOR 2	114	179 178		FLOOR 2
FLOOR 1	104	169 168		FLOOR 1
GROUND FLOOR	94 93			GROUND FLOOR
LOWER GROUND 1				LOWER GROUND 1
LOWER GROUND 2				LOWER GROUND 2

Type 4

2 Bedroom

Plot 96

Overall Size - 73.4 m² | 790.5 ft²



 Kitchen/Living/Dining Area
 6.3m x 4.9m
 20'8" x 16'2"

 Master Bedroom
 6.5m x 3.0m
 21'2" x 9'10"

 Bedroom 2
 4.2m x 2.8m
 13'8" x 9'2"

	THE ATLAS	THE COLOMBIER	THE IMPERIAL	
FLOOR 6				FLOOR 6
FLOOR 5				FLOOR 5
FLOOR 4				FLOOR 4
FLOOR 3				FLOOR 3
FLOOR 2				FLOOR 2
FLOOR 1				FLOOR 1
GROUND FLOOR	96			GROUND FLOOR
LOWER GROUND 1				LOWER GROUND 1
LOWER GROUND 2				LOWER GROUND 2

Floor plans, dimensions and configurations are included for guidance only, may be subject to revision during construction, please refer to current drawings with a Sales Consultant. Dimensions listed are not inclusive of balcony and terrace areas.

C - Cupboard, B - Boiler, W - Wardrobe, E/S - En-suite. Dimensions taken from

of balcony and terrace areas.



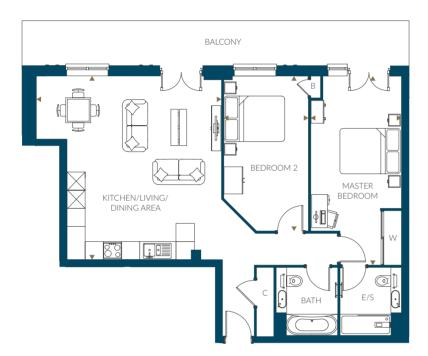




2 Bedroom

Plots 97, 107, 110(h), 117, 120(h), 127, 130(h), 137 & 140(h)

Overall Size - 86.3 m² | 929.0 ft²



 Kitchen/Living/Dining Area
 6.1m x 6.1m
 20'0" x 20'0"

 Master Bedroom
 6.3m x 3.0m
 20'8" x 9'10"

 Bedroom 2
 5.1m x 2.8m
 16'9" x 9'2"

Plot 97 has a terrace instead of two balconies.

Plots 107 & 110 have two single windows instead of a double window to dining area and a different width of window to bedroom 2.

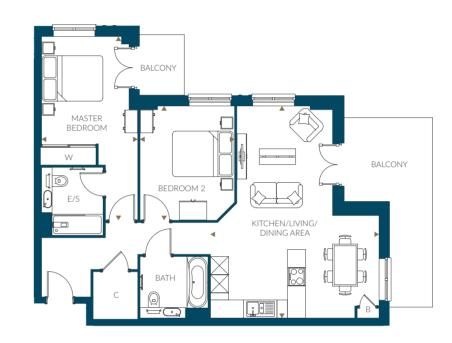
Plots 117 & 120 have two single windows instead of a double window to bedroom 2.

	THE ATLAS	THE COLOMBIER	THE IMPERIAL	
FLOOR 6				FLOOR 6
FLOOR 5				FLOOR 5
FLOOR 4	137 140			FLOOR 4
FLOOR 3	127 130			FLOOR 3
FLOOR 2	117 120			FLOOR 2
FLOOR 1	107 110			FLOOR 1
GROUND FLOOR	97			GROUND FLOOR
LOWER GROUND 1				LOWER GROUND 1
LOWER GROUND 2				LOWER GROUND 2

Type 6

2 Bedroom

Plots 98, 99(h), 108, 109(h), 118, 119(h), 128, 129(h), 138 & 139(h) Overall Size - 78.7 m² | 847.0 ft²



Plots 98 & 99 have a terrace instead of a balcony.

Plots 96 & 99 have two single windows instead of a double window to master bedroom. Plots 128 & 129 have a different width of window to master bedroom.

	THE ATLAS	THE COLOMBIER	THE IMPERIAL	
FLOOR 6				FLOOR 6
FLOOR 5				FLOOR 5
FLOOR 4	138 139			FLOOR 4
FLOOR 3	128 129			FLOOR 3
FLOOR 2	118 119			FLOOR 2
FLOOR 1	108 109			FLOOR 1
GROUND FLOOR	98			GROUND FLOOR
LOWER GROUND 1				LOWER GROUND 1
LOWER GROUND 2				LOWER GROUND 2

Floor plans, dimensions and configurations are included for guidance only, may be subject to revision during construction, please refer to current drawings with a Sales Consultant. Dimensions listed are not inclusive of balcony and terrace areas.

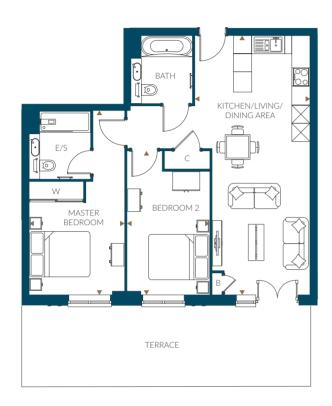
C - Cupboard, B - Boiler, W - Wardrobe, E/S - En-suite. Dimensions taken from ▶



2 Bedroom

Plot 100

Overall Size - 73.0 m² | 785.8 ft²



 Kitchen/Living/Dining Area
 8.6m x 3.8m
 28'3" x 12'6"

 Master Bedroom
 6.1m x 3.2m
 20'0" x 10'6"

 Bedroom 2
 4.8m x 2.7m
 15'9" x 8'10"

	THE ATLAS	THE COLOMBIER	THE IMPERIAL	
FLOOR 6				FLOOR 6
FLOOR 5				FLOOR 5
FLOOR 4				FLOOR 4
FLOOR 3				FLOOR 3
FLOOR 2				FLOOR 2
FLOOR 1				FLOOR 1
GROUND FLOOR	100			GROUND FLOOR
LOWER GROUND 1				LOWER GROUND 1
LOWER GROUND 2				LOWER GROUND 2

Type 8

2 Bedroom

Plots 101, 106(h), 111, 116(h), 121, 126(h), 131, 136(h), 166, 171(h), 176, 181(h), 186, 191(h), 196 & 201(h)

Overall Size - 73.4 m² | 790.5 ft²



 Kitchen/Living/Dining Area
 6.3m x 4.9m
 20'8" x 16'1"

 Master Bedroom
 6.5m x 3.0m
 21'4" x 9'10"

 Bedroom 2
 4.2m x 2.9m
 13'9" x 9'5"

Plots 121 & 126 have a different width of window to master bedroom.

	THE ATLAS	THE COLOMBIER	THE IMPERIAL	
FLOOR 6				FLOOR 6
FLOOR 5				FLOOR 5
FLOOR 4	136 131	20 <u>1</u> 196		FLOOR 4
FLOOR 3	126 121	191 186		FLOOR 3
FLOOR 2	116 111	181 176		FLOOR 2
FLOOR 1	106 101	171 166		FLOOR 1
GROUND FLOOR				GROUND FLOOR
LOWER GROUND 1				LOWER GROUND 1
LOWER GROUND 2				LOWER GROUND 2

Floor plans, dimensions and configurations are included for guidance only, may be subject to revision during construction, please refer to current drawings with a Sales Consultant. Dimensions listed are not inclusive of balcony and terrace areas.

C - Cupboard, B - Boiler, W - Wardrobe, E/S - En-suite. Dimensions taken from



2 Bedroom

Plots 142, 147(h), 205 & 210(h)

Overall Size - 81.3 m² | 875.3 ft²



 Kitchen/Living/Dining Area
 8.5m x 4.7m
 27'11" x 15'5"

 Master Bedroom
 6.0m x 3.3m
 19'8" x 10'10"

 Bedroom 2
 4.8m x 2.7m
 15'9" x 8'10"

Plots 205 & 210 do not have a sidelight on balcony doors to master bedroom and a different width of window to living area.

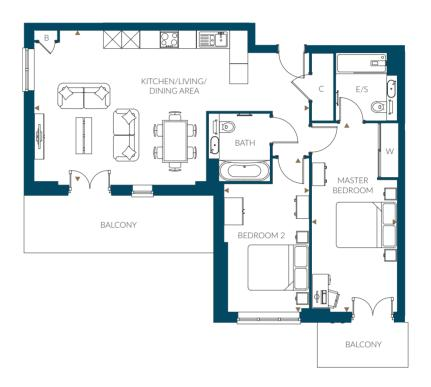
	THE ATLAS	THE COLOMBIER	THE IMPERIAL	
FLOOR 6				FLOOR 6
FLOOR 5	147 142	210 205		FLOOR 5
FLOOR 4				FLOOR 4
FLOOR 3				FLOOR 3
FLOOR 2				FLOOR 2
FLOOR 1				FLOOR 1
GROUND FLOOR				GROUND FLOOR
LOWER GROUND 1				LOWER GROUND 1
LOWER GROUND 2				LOWER GROUND 2

Type 12

2 Bedroom

Plots 144, 145(h), 207 & 208(h)

Overall Size - 81.8 m² | 880.6 ft²



Kitchen/Living/Dining Area9.1m x 5.1mMaster Bedroom6.2m x 2.9mBedroom 25.1m x 2.8m

29'10" x 16'9" 20'4" x 9'6" 20'4" x 9'6" 16'9" x 9'2"

Plots 207 & 208 have a different width of window to bedroom 2.

	THE ATLAS	THE COLOMBIER	THE IMPERIAL	
FLOOR 6				FLOOR 6
FLOOR 5	145 144	208 207		FLOOR 5
FLOOR 4				FLOOR 4
FLOOR 3				FLOOR 3
FLOOR 2				FLOOR 2
FLOOR 1				FLOOR 1
GROUND FLOOR				GROUND FLOOR
LOWER GROUND 1				LOWER GROUND 1
LOWER GROUND 2				LOWER GROUND 2

Floor plans, dimensions and configurations are included for guidance only, may be subject to revision during construction, please refer to current drawings with a Sales Consultant. Dimensions listed are not inclusive of balcony and terrace areas.

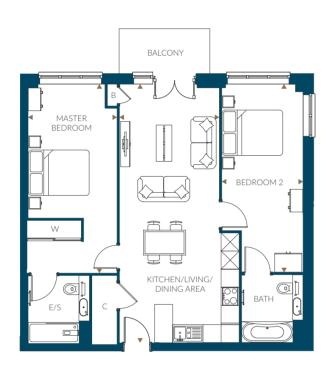
C - Cupboard, B - Boiler, W - Wardrobe, E/S - En-suite. Dimensions taken from



2 Bedroom

Plots 149 & 151(h)

Overall Size - 78.1 m² | 840.2 ft²



Kitchen/Living/Dining Area Master Bedroom Bedroom 2 8.6m x 3.3m 6.3m x 2.9m

6.2m x 2.7m

28'3" x 10'10" 20'8" x 9'6" 20'4" x 8'10"

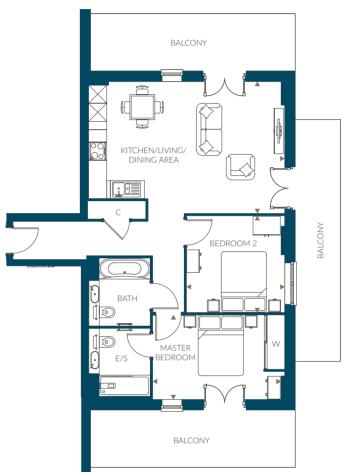
	THE ATLAS	THE COLOMBIER	THE IMPERIAL	
FLOOR 6				FLOOR 6
FLOOR 5	149 151			FLOOR 5
FLOOR 4				FLOOR 4
FLOOR 3				FLOOR 3
FLOOR 2				FLOOR 2
FLOOR 1				FLOOR 1
GROUND FLOOR				GROUND FLOOR
LOWER GROUND 1				LOWER GROUND 1
LOWER GROUND 2				LOWER GROUND 2

Type 14

2 Bedroom

Plot 150

Overall Size - 71.1 m² | 765.2 ft²



Kitchen/Living/Dining Area Master Bedroom Bedroom 2 6.5m x 4.4m 4.4m x 2.8m 3.3m x 3.2m 21'4" x 14'5" 14'5" x 9'2" 10'10" x 10'6"

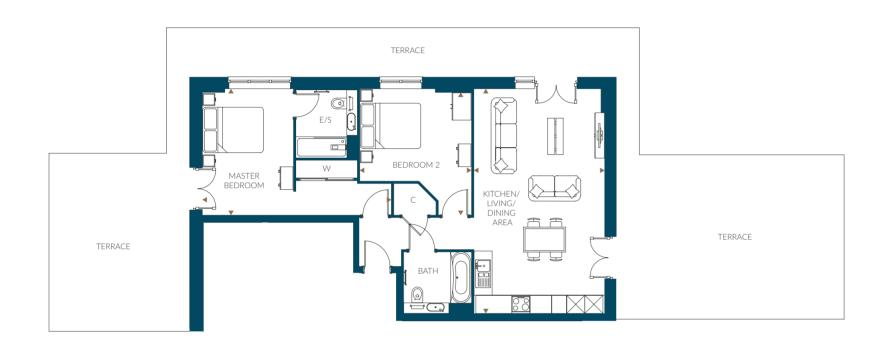
	THE ATLAS	THE COLOMBIER	THE IMPERIAL	
FLOOR 6				FLOOR 6
FLOOR 5	150			FLOOR 5
FLOOR 4				FLOOR 4
FLOOR 3				FLOOR 3
FLOOR 2				FLOOR 2
FLOOR 1				FLOOR 1
GROUND FLOOR				GROUND FLOOR
LOWER GROUND 1				LOWER GROUND 1
LOWER GROUND 2				LOWER GROUND 2



2 Bedroom

Plots 152 & 153(h)

Overall Size - 79.8 m² | 858.6 ft²



 Kitchen/Living/Dining Area
 7.4m x 4.3m
 24'3" x 14'1"

 Master Bedroom
 6.3m x 4.2m
 20'8" x 13'9"

 Bedroom 2
 4.2m x 3.7m
 13'9" x 12'2"

	THE ATLAS	THE COLOMBIER	THE IMPERIAL	
FLOOR 6	152 153			FLOOR 6
FLOOR 5				FLOOR 5
FLOOR 4				FLOOR 4
FLOOR 3				FLOOR 3
FLOOR 2				FLOOR 2
FLOOR 1				FLOOR 1
GROUND FLOOR				GROUND FLOOR
LOWER GROUND 1				LOWER GROUND 1
LOWER GROUND 2				LOWER GROUND 2

Floor plans, dimensions and configurations are included for guidance only, may be subject to revision during construction,

please refer to current drawings with a Sales Consultant. Dimensions listed are not inclusive of balcony and terrace areas.

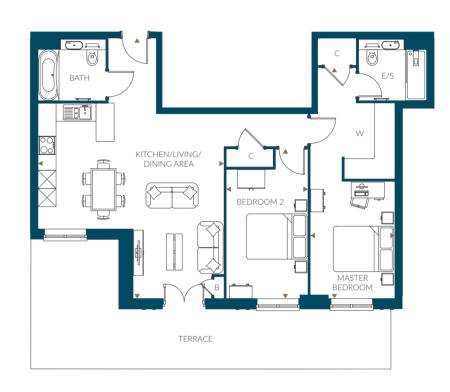
C - Cupboard, B - Boiler, W - Wardrobe, E/S - En-suite. Dimensions taken from ▶

Type 18

2 Bedroom

Plot 156

Overall Size - 83.4 m² | 897.5 ft²



Kitchen/Living/Dining Area Master Bedroom Bedroom 2 8.6m x 6.2m 7.6m x 2.8m 2.24 4.9m x 2.7m

28'3" x 20'4" 24'11" x 9'2" 16'1" x 8'10"

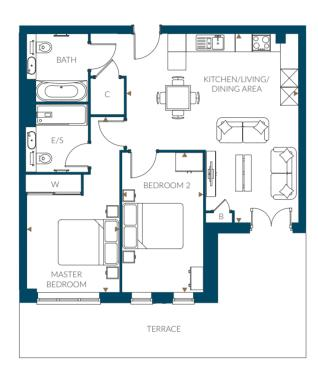
	THE ATLAS	THE COLOMBIER	THE IMPERIAL	
FLOOR 6				FLOOR 6
FLOOR 5				FLOOR 5
FLOOR 4				FLOOR 4
FLOOR 3				FLOOR 3
FLOOR 2				FLOOR 2
FLOOR 1				FLOOR 1
GROUND FLOOR		156		GROUND FLOOR
LOWER GROUND 1				LOWER GROUND 1
LOWER GROUND 2				LOWER GROUND 2



2 Bedroom

Plots 157, 160(h) & 221

Overall Size - 70.7 m² | 761.2 ft²



 Kitchen/Living/Dining Area
 6.2m x 5.7m
 20'4" x 18'8"

 Master Bedroom
 5.8m x 3.1m
 19'0" x 10'2"

 Bedroom 2
 4.6m x 2.7m
 15'1" x 8'10"

Plot 221 has a double window instead of two single windows to bedroom 2 and doors in master bedroom to balcony instead of a window.

Plot 221 has two balconies, one to the living area and one to the master bedroom instead of a terrace.

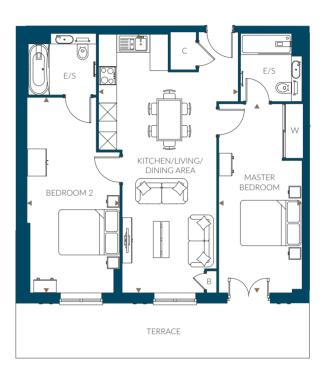
	THE ATLAS	THE COLOMBIER	THE IMPERIAL	
FLOOR 6				FLOOR 6
FLOOR 5				FLOOR 5
FLOOR 4				FLOOR 4
FLOOR 3				FLOOR 3
FLOOR 2				FLOOR 2
FLOOR 1				FLOOR 1
GROUND FLOOR		160 157		GROUND FLOOR
LOWER GROUND 1			221	LOWER GROUND 1
LOWER GROUND 2				LOWER GROUND 2

Type 20

2 Bedroom

Plots 158 & 159(h)

Overall Size - 78.1 m² | 841.0 ft²



 Kitchen/Living/Dining Area
 8.6m x 4.6m
 28'3" x 15'1"

 Master Bedroom
 6.2m x 2.8m
 20'4" x 9'2"

 Bedroom 2
 6.5m x 3.1m
 21'4" x 10'2"

	THE ATLAS	THE COLOMBIER	THE IMPERIAL	
FLOOR 6				FLOOR 6
FLOOR 5				FLOOR 5
FLOOR 4				FLOOR 4
FLOOR 3				FLOOR 3
FLOOR 2				FLOOR 2
FLOOR 1				FLOOR 1
GROUND FLOOR		159 158		GROUND FLOOR
LOWER GROUND 1				LOWER GROUND 1
LOWER GROUND 2				LOWER GROUND 2

Floor plans, dimensions and configurations are included for guidance only, may be subject to revision during construction, please refer to current drawings with a Sales Consultant. Dimensions listed are not inclusive of balcony and terrace areas.

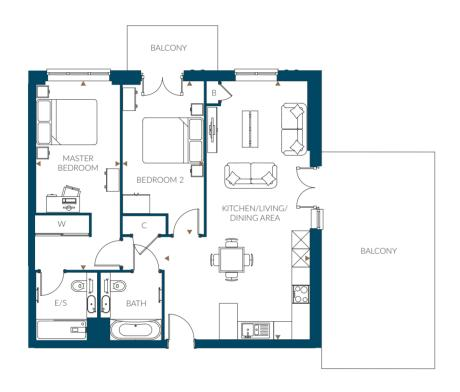
C - Cupboard, B - Boiler, W - Wardrobe, E/S - En-suite. Dimensions taken from



2 Bedroom

Plots 202 & 203(h)

Overall Size - 78.3 m² | 842.6 ft²



Kitchen/Living/Dining Area Master Bedroom Bedroom 2 8.6m x 4.8m 6.3m x 2.8m

5.1m x 2.7m

28'3" x 15'9" 20'8" x 9'2"

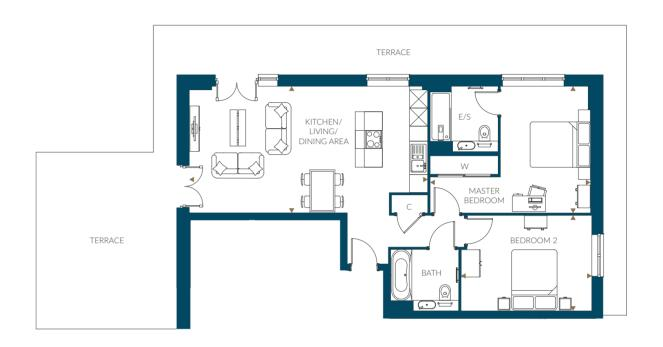
16'9" x 8'10"

THE THE THE ATLAS COLOMBIER IMPERIAL FLOOR 6 FLOOR 6 FLOOR 5 FLOOR 5 FLOOR 4 FLOOR 4 FLOOR 3 FLOOR 3 FLOOR 2 FLOOR 2 FLOOR 1 FLOOR 1 GROUND FLOOR GROUND FLOOR LOWER GROUND 1 LOWER GROUND 1 LOWER GROUND 2 LOWER GROUND 2 Type 25

2 Bedroom

Plots 212 & 213(h)


Overall Size - 80.1 m² | 862.4 ft²



Kitchen/Living/Dining Area Master Bedroom Bedroom 2 7.9m x 4.2m 5.3m x 4.2m 4.3m x 3.2m 25'11" x 13'9" 17'5" x 13'9" 14'1" x 10'6"

	THE ATLAS	THE COLOMBIER	THE IMPERIAL	
FLOOR 6		212 213		FLOOR 6
FLOOR 5				FLOOR 5
FLOOR 4				FLOOR 4
FLOOR 3				FLOOR 3
FLOOR 2				FLOOR 2
FLOOR 1				FLOOR 1
GROUND FLOOR				GROUND FLOOR
LOWER GROUND 1				LOWER GROUND 1
LOWER GROUND 2				LOWER GROUND 2



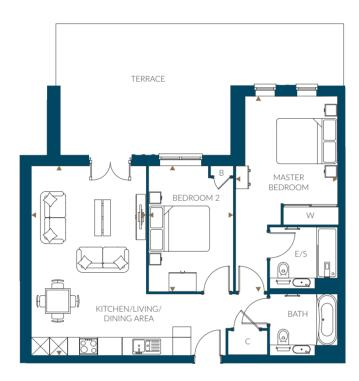




2 Bedroom

Plot 214

Overall Size - 72.3 m² | 777.8 ft²



Kitchen/Living/Dining Area Master Bedroom Bedroom 2 6.3m x 3.8m 6.5m x 3.4m

4.2m x 2.8m

20'8" x 12'6" 21'4" x 11'2" 13'9" x 9'2"

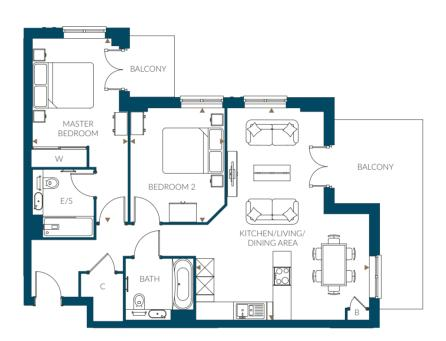
THE THE THE ATLAS COLOMBIER IMPERIAL FLOOR 6 FLOOR 6 FLOOR 5 FLOOR 5 FLOOR 4 FLOOR 4 FLOOR 3 FLOOR 3 FLOOR 2 FLOOR 2 FLOOR 1 FLOOR 1 GROUND FLOOR GROUND FLOOR LOWER GROUND 1 LOWER GROUND 1 LOWER GROUND 2 LOWER GROUND 2

Type 28

2 Bedroom

Plots 216, 217(h), 223, 224(h), 232, 233(h), 244, 245(h), 256 & 257(h)

Overall Size - 78.4 m² | 844.4 ft²



 Kitchen/Living/Dining Area
 7.0m x 5.7m
 23'0" x 18'8"

 Master Bedroom
 6.1m x 3.2m
 20'0" x 10'6"

 Bedroom 2
 3.8m x 3.1m
 12'6" x 10'2"

Plots 216 & 217 have a terrace instead of a balcony.

Plots 223 & 224 have two single windows instead of a double window to master bedroom.

	THE ATLAS	THE COLOMBIER	THE IMPERIAL	
FLOOR 6				FLOOR 6
FLOOR 5				FLOOR 5
FLOOR 4				FLOOR 4
FLOOR 3				FLOOR 3
FLOOR 2			256 257	FLOOR 2
FLOOR 1			244 245	FLOOR 1
GROUND FLOOR			232 233	GROUND FLOOR
LOWER GROUND 1			223 224	LOWER GROUND 1
LOWER GROUND 2			216 217	LOWER GROUND 2

Floor plans, dimensions and configurations are included for guidance only, may be subject to revision during construction, please refer to current drawings with a Sales Consultant. Dimensions listed are not inclusive of balcony and terrace areas.

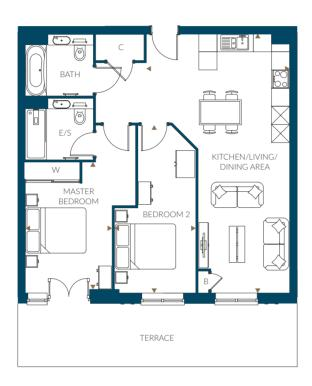
C - Cupboard, B - Boiler, W - Wardrobe, E/S - En-suite. Dimensions taken from



2 Bedroom

Plots 218 & 225

Overall Size - 75.8 m² | 815.7 ft²



 Kitchen/Living/Dining Area
 8.6m x 4.8m
 28'3" x 15'9"

 Master Bedroom
 4.3m x 2.9m
 14'1" x 9'6"

 Bedroom 2
 5.5m x 2.7m
 18'1" x 8'10"

Plot 225 has a mirrored entrance door, mirrored doors leading to master bedroom balcony and a different width of window to bedroom 2. It also has doors from the living area to the balcony instead of a double window.

Plot 225 has two balconies, one to the living area and one to the master bedroom instead of a terrace.

	THE ATLAS	THE COLOMBIER	THE IMPERIAL	
FLOOR 6				FLOOR 6
FLOOR 5				FLOOR 5
FLOOR 4				FLOOR 4
FLOOR 3				FLOOR 3
FLOOR 2				FLOOR 2
FLOOR 1				FLOOR 1
GROUND FLOOR				GROUND FLOOR
LOWER GROUND 1			225	LOWER GROUND 1
LOWER GROUND 2			218	LOWER GROUND 2

Floor plans, dimensions and configurations are included for guidance only, may be subject to revision during construction,

please refer to current drawings with a Sales Consultant. Dimensions listed are not inclusive of balcony and terrace areas.

C - Cupboard, B - Boiler, W - Wardrobe, E/S - En-suite. Dimensions taken from

Type 30

2 Bedroom

Plots 219 & 226

Overall Size - 72.2 m² | 777.5 ft²



 Kitchen/Living/Dining Area
 6.3m x 3.8m
 20'8" x 12'6"

 Master Bedroom
 6.5m x 3.4m
 21'4" x 11'2"

 Bedroom 2
 4.2m x 2.8m
 13'9" x 9'2"

Plot 226 has a balcony instead of a terrace. It also has a double window instead of two single windows to master bedroom.

	THE ATLAS	THE COLOMBIER	THE IMPERIAL	
FLOOR 6				FLOOR 6
FLOOR 5				FLOOR 5
FLOOR 4				FLOOR 4
FLOOR 3				FLOOR 3
FLOOR 2				FLOOR 2
FLOOR 1				FLOOR 1
GROUND FLOOR				GROUND FLOOR
LOWER GROUND 1			226	LOWER GROUND 1
LOWER GROUND 2			219	LOWER GROUND 2



2 Bedroom

Plots 230, 235(h), 242, 247(h), 254 & 259(h)

Overall Size - 70.7 m² | 761.5 ft²



 Kitchen/Living/Dining Area
 6.3m x 5.7m
 20'8" x 18'8"

 Master Bedroom
 6.3m x 3.1m
 20'8" x 10'2"

 Bedroom 2
 4.6m x 2.7m
 15'1" x 8'10"

Plots 242 & 247 have a different width of window to bedroom 2.

	THE ATLAS	THE COLOMBIER	THE IMPERIAL	
FLOOR 6				FLOOR 6
FLOOR 5				FLOOR 5
FLOOR 4				FLOOR 4
FLOOR 3				FLOOR 3
FLOOR 2			25 <u>4</u> 259	FLOOR 2
FLOOR 1			242 247	FLOOR 1
GROUND FLOOR			230 235	GROUND FLOOR
LOWER GROUND 1				LOWER GROUND 1
LOWER GROUND 2				LOWER GROUND 2

Type 37

2 Bedroom

Plots 238, 250, 262, 274 & 278

Overall Size - 72.8 m² | 783.5 ft²



Plots 262 & 278 have a different width of window to bedroom 2.

	THE ATLAS	THE COLOMBIER	THE IMPERIAL	
FLOOR 6				FLOOR 6
FLOOR 5				FLOOR 5
FLOOR 4			278	FLOOR 4
FLOOR 3			274	FLOOR 3
FLOOR 2			262	FLOOR 2
FLOOR 1			250	FLOOR 1
GROUND FLOOR			238	GROUND FLOOR
LOWER GROUND 1				LOWER GROUND 1
LOWER GROUND 2				LOWER GROUND 2

Floor plans, dimensions and configurations are included for guidance only, may be subject to revision during construction, please refer to current drawings with a Sales Consultant. Dimensions listed are not inclusive of balcony and terrace areas.

C - Cupboard, B - Boiler, W - Wardrobe, E/S - En-suite. Dimensions taken from



2 Bedroom

Plots 239, 251, 263, 275 & 279

Overall Size - 82.5 m² | 887.7 ft²



Kitchen/Living/Dining Area Master Bedroom Bedroom 2

7.9m x 3.9m 5.6m x 2.9m 5.5m x 2.9m 25'11" x 12'10" 18'4" x 9'6" 18'1" x 9'6"

Plot 239 has a terrace instead of a balcony.
Plots 263 & 279 have a different width of window to bedroom 2.

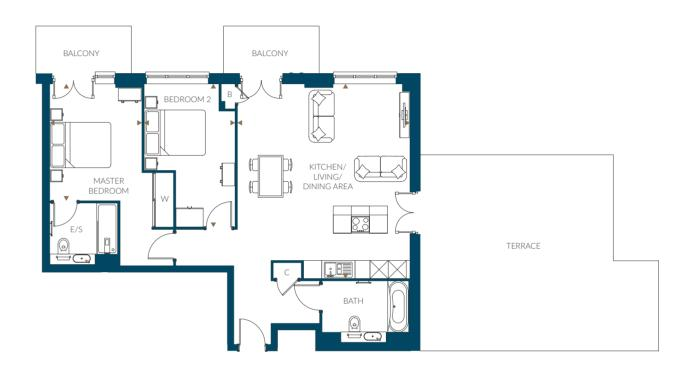
	THE ATLAS	THE COLOMBIER	THE IMPERIAL	
FLOOR 6				FLOOR 6
FLOOR 5				FLOOR 5
FLOOR 4			279	FLOOR 4
FLOOR 3			275	FLOOR 3
FLOOR 2			263	FLOOR 2
FLOOR 1			251	FLOOR 1
GROUND FLOOR			239	GROUND FLOOR
LOWER GROUND 1				LOWER GROUND 1
LOWER GROUND 2				LOWER GROUND 2

Type 41

2 Bedroom

Plot 268

Overall Size - 85.5 m² | 920.4 ft²



Kitchen/Living/Dining Area Master Bedroom Bedroom 2 6.4m x 5.7m 3.9m x 3.0m 4.7m x 3.0m 21'0" x 18'8" 12'10" x 9'10" 15'5" x 9'10"

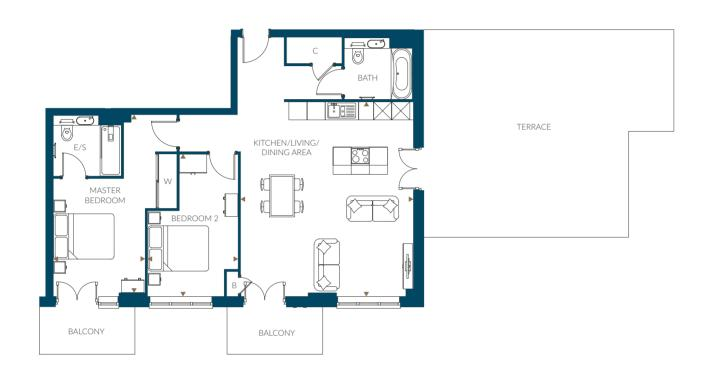
	THE ATLAS	THE COLOMBIER	THE IMPERIAL	
FLOOR 6				FLOOR 6
FLOOR 5				FLOOR 5
FLOOR 4				FLOOR 4
FLOOR 3			<u>268</u>	FLOOR 3
FLOOR 2				FLOOR 2
FLOOR 1				FLOOR 1
GROUND FLOOR				GROUND FLOOR
LOWER GROUND 1				LOWER GROUND 1
LOWER GROUND 2				LOWER GROUND 2



2 Bedroom

Plot 269

Overall Size - 86.7 m² | 932.7 ft²



 Kitchen/Living/Dining Area
 6.4m x 5.7m
 21'0" x 18'8"

 Master Bedroom
 5.9m x 3.0m
 19'4" x 9'10"

 Bedroom 2
 4.7m x 3.0m
 15'5" x 9'10"

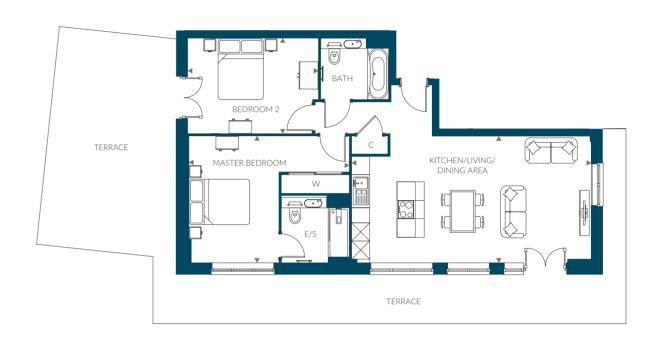
	THE ATLAS	THE COLOMBIER	THE IMPERIAL	
FLOOR 6				FLOOR 6
FLOOR 5				FLOOR 5
FLOOR 4				FLOOR 4
FLOOR 3			269	FLOOR 3
FLOOR 2				FLOOR 2
FLOOR 1				FLOOR 1
GROUND FLOOR				GROUND FLOOR
LOWER GROUND 1				LOWER GROUND 1
LOWER GROUND 2				LOWER GROUND 2

Type 44

2 Bedroom

Plots 281 & 282(h)

Overall Size - 80.1 m² | 862.4 ft²



 Kitchen/Living/Dining Area
 7.9m x 4.2m
 25'11" x 13'9"

 Master Bedroom
 5.3m x 4.2m
 17'5" x 13'9"

 Bedroom 2
 4.3m x 3.2m
 14'1" x 10'6"


	THE ATLAS	THE COLOMBIER	THE IMPERIAL	
FLOOR 6				FLOOR 6
FLOOR 5			282 281	FLOOR 5
FLOOR 4				FLOOR 4
FLOOR 3				FLOOR 3
FLOOR 2				FLOOR 2
FLOOR 1				FLOOR 1
GROUND FLOOR				GROUND FLOOR
LOWER GROUND 1				LOWER GROUND 1
LOWER GROUND 2				LOWER GROUND 2

Floor plans, dimensions and configurations are included for guidance only, may be subject to revision during construction, please refer to current drawings with a Sales Consultant. Dimensions listed are not inclusive of balcony and terrace areas.

C - Cupboard, B - Boiler, W - Wardrobe, E/S - En-suite. Dimensions taken from







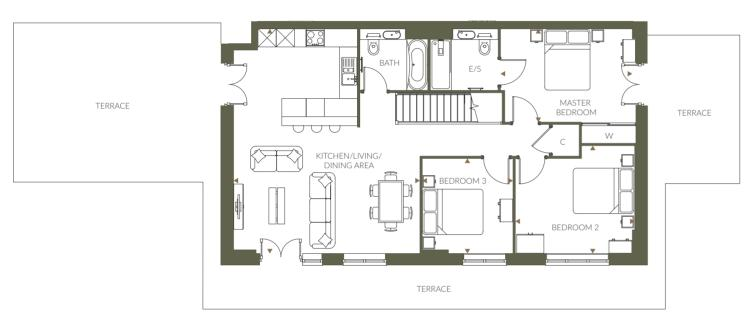


3 Bedroom

Plots 143, 146(h), 206 & 209(h)

Overall Size - 98.5 m² | 1060.3 ft²





 Kitchen/Living/Dining Area
 7.4m x 6.2m
 24'3" x 20'3"

 Master Bedroom
 4.4m x 3.1m
 14'5" x 10'2"

 Bedroom 2
 4.0m x 3.6m
 13'1" x 11'10"

 Bedroom 3
 3.1m x 3.0m
 10'2" x 9'10"

Plots 146 & 209 have a slightly larger terrace leading from master bedroom.

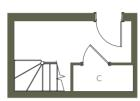
	THE ATLAS	THE COLOMBIER	THE IMPERIAL	
FLOOR 6	146 143	209 206		FLOOR 6
FLOOR 5				FLOOR 5
FLOOR 4				FLOOR 4
FLOOR 3				FLOOR 3
FLOOR 2				FLOOR 2
FLOOR 1				FLOOR 1
GROUND FLOOR				GROUND FLOOR
LOWER GROUND 1				LOWER GROUND 1
LOWER GROUND 2				LOWER GROUND 2

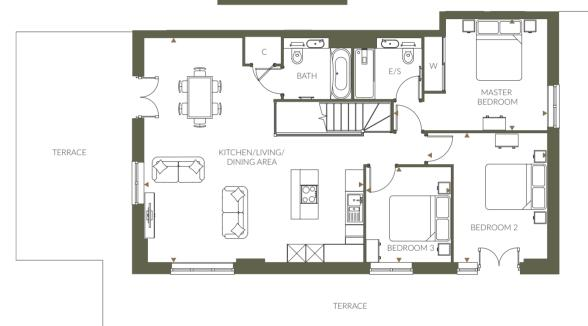
Type 40

3 Bedroom

Plot 270

Overall Size - 98.5 m² | 1060.3. ft²





Kitchen/Living/Dining Area	7.4m x 7.3m	24'3" x 23'11"
Master Bedroom	5.1m x 3.7m	16'9" x 12'2"
Bedroom 2	4.3m x 4.0m	14'1" x 13'1"
Bedroom 3	3.2m x 2.8m	10'6" x 9'2"

	THE ATLAS	THE COLOMBIER	THE IMPERIAL	
FLOOR 6				FLOOR 6
FLOOR 5				FLOOR 5
FLOOR 4			270	FLOOR 4
FLOOR 3				FLOOR 3
FLOOR 2				FLOOR 2
FLOOR 1				FLOOR 1
GROUND FLOOR				GROUND FLOOR
LOWER GROUND 1				LOWER GROUND 1
LOWER GROUND 2				LOWER GROUND 2

Floor plans, dimensions and configurations are included for guidance only, may be subject to revision during construction, please refer to current drawings with a Sales Consultant. Dimensions listed are not inclusive of balcony and terrace areas.

C - Cupboard, B - Boiler, W - Wardrobe, E/S - En-suite. Dimensions taken from ▶



3 Bedroom

Plots 277 & 280(h)

Overall Size - 88.6 m² | 953.4 ft²



6.2m x 6.1m	20'2" x 20'0"
6.2m x 2.9m	20'4" x 9'6"
4.1m x 2.7m	13'5" x 8'10"
4.1m x 2.4m	13'5" x 7'10"
	6.2m x 2.9m 4.1m x 2.7m

Plot 280 has a slightly larger terrace.

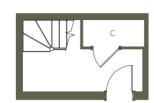
	THE ATLAS	THE COLOMBIER	THE IMPERIAL	
FLOOR 6				FLOOR 6
FLOOR 5				FLOOR 5
FLOOR 4			280 277	FLOOR 4
FLOOR 3				FLOOR 3
FLOOR 2				FLOOR 2
FLOOR 1				FLOOR 1
GROUND FLOOR				GROUND FLOOR
LOWER GROUND 1				LOWER GROUND 1
LOWER GROUND 2				LOWER GROUND 2

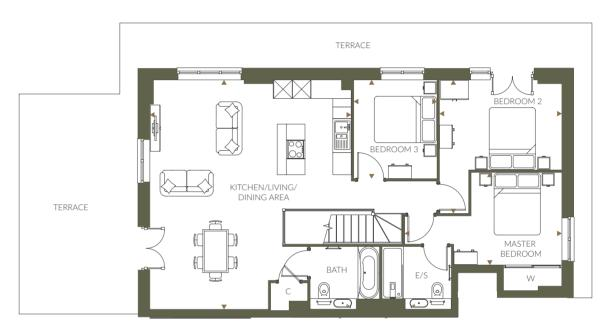
Type 45

3 Bedroom

Plot 267

Overall Size - 95.1 m² | 1023.8 ft²





Kitchen/Living/Dining Area	7.4m x 6.5m	24'3" x 21'4"
Master Bedroom	5.1m x 3.0m	16'9" x 9'10"
Bedroom 2	4.3m x 4.0m	14'1" x 13'1"
Bedroom 3	3.2m x 2.7m	10'6" x 8'10"

	THE ATLAS	THE COLOMBIER	THE IMPERIAL	
FLOOR 6				FLOOR 6
FLOOR 5				FLOOR 5
FLOOR 4			267	FLOOR 4
FLOOR 3				FLOOR 3
FLOOR 2				FLOOR 2
FLOOR 1				FLOOR 1
GROUND FLOOR				GROUND FLOOR
LOWER GROUND 1				LOWER GROUND 1
LOWER GROUND 2				LOWER GROUND 2

Floor plans, dimensions and configurations are included for guidance only, may be subject to revision during construction, please refer to current drawings with a Sales Consultant. Dimensions listed are not inclusive of balcony and terrace areas.

C - Cupboard, B - Boiler, W - Wardrobe, E/S - En-suite. Dimensions taken from ▶




THE COLOMBIER








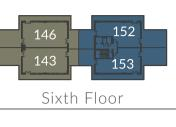




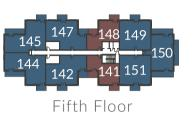


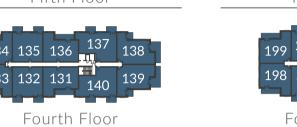


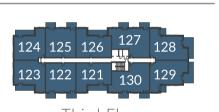


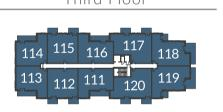


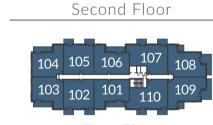
THE ATLAS





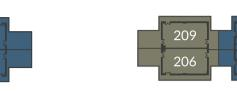


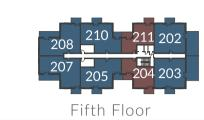







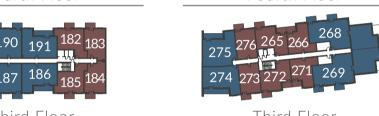


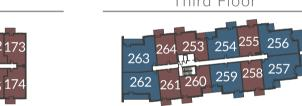




Ground Floor



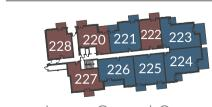


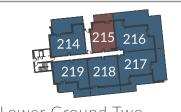












1 Bedroom

2 Bedroom


3 Bedroom


Lower Ground Two

Weston Homes







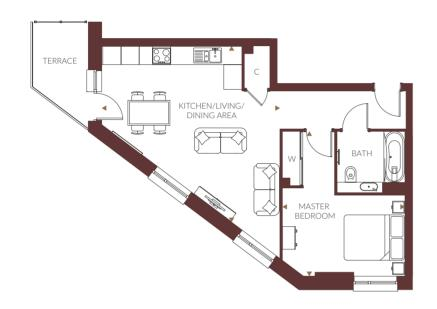




1 Bedroom

Plots 4, 12, 18, 24, 30, 36, 42, 48, 54, 60, 66, 72, 78 & 86

Overall Size - 53.7 m² | 578.0 ft²



Kitchen/Living/Dining Area Master Bedroom 5.9m x 5.8m 4.8m x 4.1m 19'4" x 19'1" 15'9" x 13'5"

THE CRESWICK (Floors 1 - 6)	THE CRESWICK (Floors 7 - 12)	THE CRESWICK (Floors 13 - 17)
FLOOR 6	FLOOR 12 72	
FLOOR 5	FLOOR 11	FLOOR 17
FLOOR 4	FLOOR 10	FLOOR 16
FLOOR 3	FLOOR 9 54	FLOOR 15
FLOOR 2	FLOOR 8 48	FLOOR 14
FLOOR 1	FLOOR 7	FLOOR 13



Plot 6

Overall Size - 58.3 m² | 627.5 ft²



Kitchen/Living/Dining Area Master Bedroom 7.4m x 4.8m 3.6m x 3.5m 24'3" x 15'9" 11'10" x 11'6"

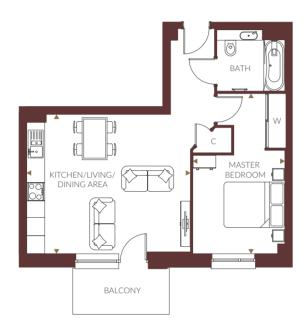
THE CRESWICK (Floors 1 - 6)	THE CRESWICK (Floors 7 - 12)	THE CRESWICK (Floors 13 - 17)
FLOOR 6	FLOOR 12	
FLOOR 5	FLOOR 11	FLOOR 17
FLOOR 4	FLOOR 10	FLOOR 16
FLOOR 3	FLOOR 9	FLOOR 15
FLOOR 2	FLOOR 8	FLOOR 14
FLOOR 1	FLOOR 7	FLOOR 13



1 Bedroom

Plots 71 & 77

Overall Size - 50.7 m² | 545.7 ft²



Kitchen/Living/Dining Area Master Bedroom 5.4m x 4.6m 5.3m x 3.0m 17'9" x 15'1" 17'5" x 9'10"

THE CRESWICK (Floors 1 - 6)	THE CRESWICK (Floors 7 - 12)	THE CRESWICK (Floors 13 - 17)
FLOOR 6	FLOOR 12 71	
FLOOR 5	FLOOR 11	FLOOR 17
FLOOR 4	FLOOR 10	FLOOR 16
FLOOR 3	FLOOR 9	FLOOR 15
FLOOR 2	FLOOR 8	FLOOR 14
FLOOR 1	FLOOR 7	FLOOR 13

Type 11

1 Bedroom

Plot 74

Overall Size - 50.5 m² | 543.6 ft²



Kitchen/Living/Dining Area Master Bedroom 5.9m x 4.4m 5.1m x 2.8m 19'4" x 14'5" 16'9" x 9'2"

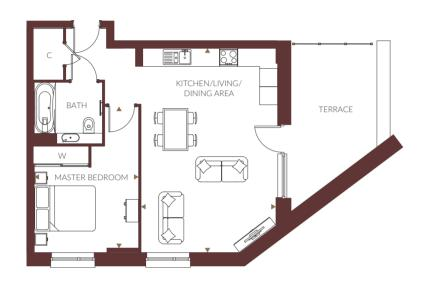
THE CRESWICK (Floors 1 - 6)	THE CRESWICK (Floors 7 - 12)	THE CRESWICK (Floors 13 - 17)
FLOOR 6	FLOOR 12	
FLOOR 5	FLOOR 11	FLOOR 17
FLOOR 4	FLOOR 10	FLOOR 16
FLOOR 3	FLOOR 9	FLOOR 15
FLOOR 2	FLOOR 8	FLOOR 14
FLOOR 1	FLOOR 7	FLOOR 13 74



1 Bedroom

Plot 76

Overall Size - 56.0 m² | 602.8 ft²



Kitchen/Living/Dining Area Master Bedroom 6.8m x 4.5m 4.8m x 3.4m 22'4" x 14'9" 15'9" x 11'2"

THE CRESWICK (Floors 1 - 6)	THE CRESWICK (Floors 7 - 12)	THE CRESWICK (Floors 13 - 17)
FLOOR 6	FLOOR 12	
FLOOR 5	FLOOR 11	FLOOR 17
FLOOR 4	FLOOR 10	FLOOR 16
FLOOR 3	FLOOR 9	FLOOR 15
FLOOR 2	FLOOR 8	FLOOR 14
FLOOR 1	FLOOR 7	FLOOR 13

Type 18

Plot 85

Overall Size - 57.5 m² | 618.9 ft²




Kitchen/Living/Dining Area Master Bedroom 6.2m x 4.7m 4.6m x 3.2m 20'4" x 15'5" 15'1" x 10'6"

THE CRESWICK (Floors 1 - 6)	THE CRESWICK (Floors 7 - 12)	THE CRESWICK (Floors 13 - 17)
FLOOR 6	FLOOR 12	
FLOOR 5	FLOOR 11	FLOOR 17
FLOOR 4	FLOOR 10	FLOOR 16
FLOOR 3	FLOOR 9	FLOOR 15 85
FLOOR 2	FLOOR 8	FLOOR 14
FLOOR 1	FLOOR 7	FLOOR 13



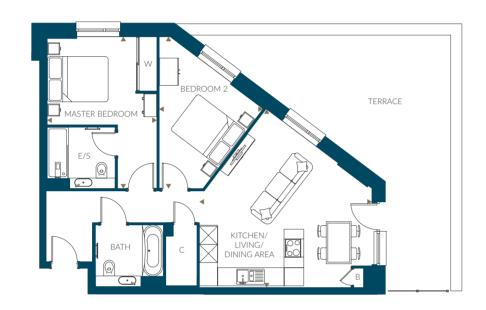






Plot 1

Overall Size - 71.5 m² | 769.6 ft²



 Kitchen/Living/Dining Area
 5.8m x 5.7m
 19'0" x 18'8"

 Master Bedroom
 5.0m x 3.6m
 16'5" x 11'10"

 Bedroom 2
 5.0m x 3.4m
 16'5" x 11'2"

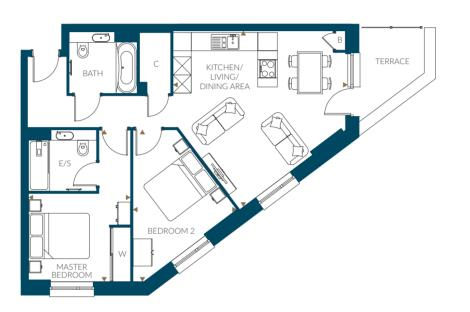
THE CRESWICK (Floors 1 - 6)	THE CRESWICK (Floors 7 - 12)	THE CRESWICK (Floors 13 - 17)
FLOOR 6	FLOOR 12	
FLOOR 5	FLOOR 11	FLOOR 17
FLOOR 4	FLOOR 10	FLOOR 16
FLOOR 3	FLOOR 9	FLOOR 15
FLOOR 2	FLOOR 8	FLOOR 14
FLOOR 1	FLOOR 7	FLOOR 13

Type 2

2 Bedroom

Plots 2, 9(h), 10, 15(h), 16, 21(h), 22, 27(h), 28, 33(h), 34, 39(h), 40, 45(h), 46, 51(h), 52, 57(h), 58, 63(h) & 64

Overall Size - 69.7 m² | 750.2 ft²



Kitchen/Living/Dining Area	5.8m x 5.7m	19'0" x 18'8"
Master Bedroom	5.0m x 3.4m	16'5" x 11'2"
Bedroom 2	5.0m x 3.4m	16'5" x 11'2"

THE CRESWICK (Floors 1 - 6)	THE CRESWICK (Floors 7 - 12)	THE CRESWICK (Floors 13 - 17)
FLOOR 6 33	FLOOR 12	
FLOOR 5 27 28	FLOOR 11 63 64	FLOOR 17
FLOOR 4 21 22	FLOOR 10 57 58	FLOOR 16
FLOOR 3 15 16	FLOOR 9 51 52	FLOOR 15
FLOOR 2 9 10	FLOOR 8 45	FLOOR 14
FLOOR 1	FLOOR 7 40	FLOOR 13



2 Bedroom

Plots 3, 11, 17, 23, 29, 35, 41, 47, 53, 59 & 65

Overall Size - 72.8 m² | 783.6 ft²



18'8" x 14'9"

17'5" x 9'6"

13'5" x 9'2"

Kitchen/Living/Dining Area	5.7m x 4.6m
Master Bedroom	5.3m x 2.9m
Bedroom 2	4.1m x 2.8m

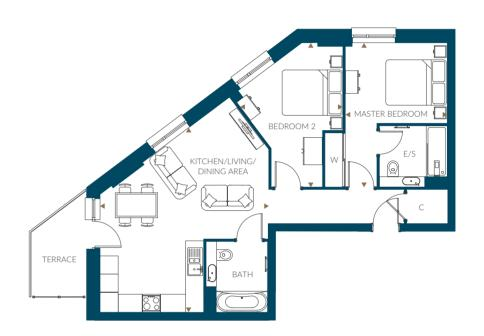
THE CRESWICK (Floors 1 - 6)	THE CRESWICK (Floors 7 - 12)	THE CRESWICK (Floors 13 - 17)
FLOOR 6	FLOOR 12	
FLOOR 5	FLOOR 11 65	FLOOR 17
FLOOR 4	FLOOR 10 59	FLOOR 16
FLOOR 3	FLOOR 9 53	FLOOR 15
FLOOR 2	FLOOR 8	FLOOR 14
FLOOR 1	FLOOR 7	FLOOR 13

Type 5

2 Bedroom

Plots 5, 7, 13, 19, 25, 31, 37, 43, 49, 55, 61, 67, 73, 79 & 83

Overall Size - 69.1 m² | 743.8 ft²



Kitchen/Living/Dining Area	6.1m x 5.5m	20'0" x 18'1"
Master Bedroom	4.8m x 3.4m	15'9" x 11'2"
Bedroom 2	4.8m x 3.4m	15'9" x 11'2"

THE CRESWICK (Floors 1 - 6)	THE CRESWICK (Floors 7 - 12)	THE CRESWICK (Floors 13 - 17)
FLOOR 6	FLOOR 12	
FLOOR 5	FLOOR 11	FLOOR 17
FLOOR 4	FLOOR 10 55	FLOOR 16
FLOOR 3	FLOOR 9	FLOOR 15
FLOOR 2	FLOOR 8	FLOOR 14 79
FLOOR 1	FLOOR 7	FLOOR 13 73



2 Bedroom

Plots 8, 14, 20, 26, 32, 38, 44, 50, 56, 62 & 68

Overall Size - 70.9 m² | 763.2 ft²



 Kitchen/Living/Dining Area
 5.9m x 4.3m
 19'4" x 14'1"

 Master Bedroom
 5.3m x 2.9m
 17'5" x 9'6"

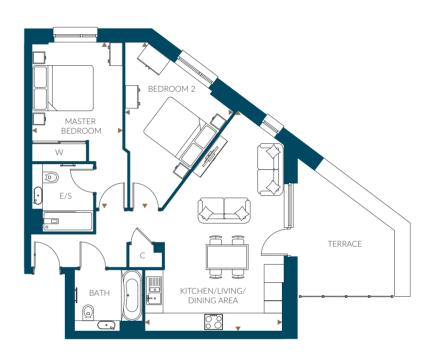
 Bedroom 2
 4.1m x 2.8m
 13'5" x 9'2"

THE CRESWICK (Floors 1 - 6)	THE CRESWICK (Floors 7 - 12)	THE CRESWICK (Floors 13 - 17)
FLOOR 6	FLOOR 12 68	
FLOOR 5	FLOOR 11	FLOOR 17
FLOOR 4	FLOOR 10	FLOOR 16
FLOOR 3	FLOOR 9	FLOOR 15
FLOOR 2	FLOOR 8	FLOOR 14
FLOOR 1	FLOOR 7	FLOOR 13



Plot 69

Overall Size - 69.8 m² | 751.3 ft²




 Kitchen/Living/Dining Area
 7.3m x 4.5m
 23'11" x 14'9"

 Master Bedroom
 5.5m x 3.0m
 18'1" x 9'10"

 Bedroom 2
 5.5m x 3.6m
 18'1" x 11'10"

THE CRESWICK (Floors 1 - 6)	THE CRESWICK (Floors 7 - 12)	THE CRESWICK (Floors 13 - 17)
FLOOR 6	FLOOR 12 69	
FLOOR 5	FLOOR 11	FLOOR 17
FLOOR 4	FLOOR 10	FLOOR 16
FLOOR 3	FLOOR 9	FLOOR 15
FLOOR 2	FLOOR 8	FLOOR 14
FLOOR 1	FLOOR 7	FLOOR 13

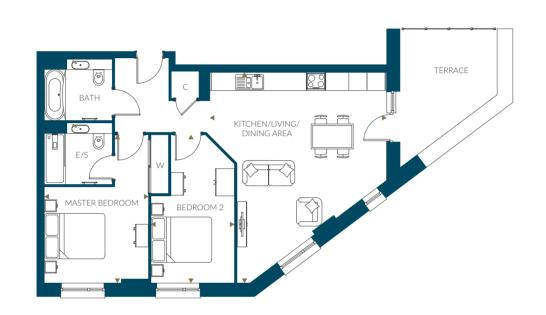






Plot 70

Overall Size - 74.1 m² | 797.6 ft²



Kitchen/Living/Dining Area	7.0m x 5.9m	23'0" x 19'4"
Master Bedroom	4.9m x 3.5m	16'1" x 11'6"
Bedroom 2	4.9m x 2.8m	16'1" x 9'2"

THE CRESWICK (Floors 1 - 6)	THE CRESWICK (Floors 7 - 12)	THE CRESWICK (Floors 13 - 17)
FLOOR 6	FLOOR 12	
FLOOR 5	FLOOR 11	FLOOR 17
FLOOR 4	FLOOR 10	FLOOR 16
FLOOR 3	FLOOR 9	FLOOR 15
FLOOR 2	FLOOR 8	FLOOR 14
FLOOR 1	FLOOR 7	FLOOR 13



2 Bedroom

Plot 75

Overall Size - 70.8 m² | 762.1 ft²



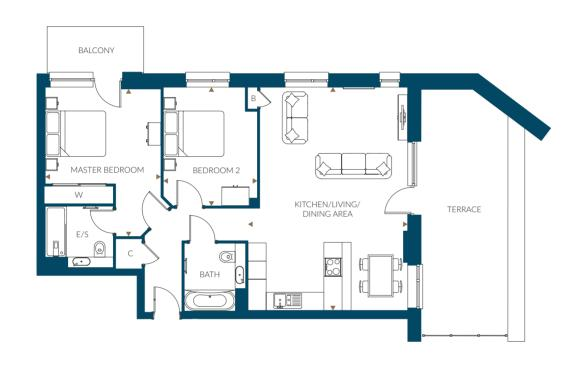
Kitchen/Living/Dining Area	6.3m x 5.7m	20'8" x 18'8"
Master Bedroom	4.4m x 3.4m	14'5" x 11'2"
Bedroom 2	3.8m x 2.8m	12'6" x 9'2"

THE CRESWICK (Floors 1 - 6)	THE CRESWICK (Floors 7 - 12)	THE CRESWICK (Floors 13 - 17)
FLOOR 6	FLOOR 12	
FLOOR 5	FLOOR 11	FLOOR 17
FLOOR 4	FLOOR 10	FLOOR 16
FLOOR 3	FLOOR 9	FLOOR 15
FLOOR 2	FLOOR 8	FLOOR 14
FLOOR 1	FLOOR 7	FLOOR 13 75



Plot 80

Overall Size - 85.6 m² | 921.4 ft²



24'3'' x 17'5''
16'1'' x 12'6''
12'10" x 10'2"
_

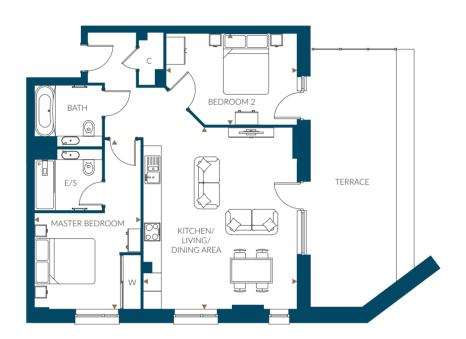
THE CRESWICK (Floors 1 - 6)	THE CRESWICK (Floors 7 - 12)	THE CRESWICK (Floors 13 - 17)
FLOOR 6	FLOOR 12	
FLOOR 5	FLOOR 11	FLOOR 17
FLOOR 4	FLOOR 10	FLOOR 16
FLOOR 3	FLOOR 9	FLOOR 15
FLOOR 2	FLOOR 8	FLOOR 14
FLOOR 1	FLOOR 7	FLOOR 13



2 Bedroom

Plot 81

Overall Size - 77.4 m² | 833.1 ft²



Kitchen/Living/Dining Area	6.0m x 5.1m	19'8" x 16'9"
Master Bedroom	5.6m x 3.5m	18'4" x 11'6"
Bedroom 2	4.3m x 3.0m	14'1" x 9'10"

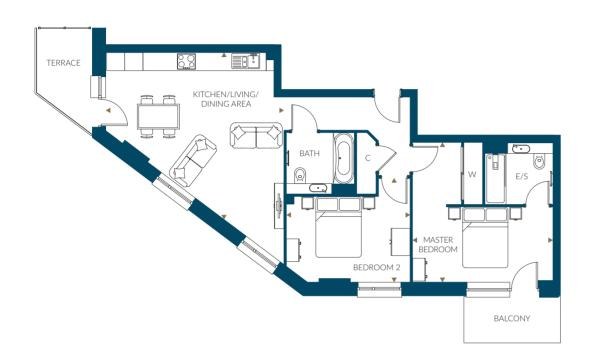
THE CRESWICK (Floors 1 - 6)	THE CRESWICK (Floors 7 - 12)	THE CRESWICK (Floors 13 - 17)
FLOOR 6	FLOOR 12	
FLOOR 5	FLOOR 11	FLOOR 17
FLOOR 4	FLOOR 10	FLOOR 16
FLOOR 3	FLOOR 9	FLOOR 15
FLOOR 2	FLOOR 8	FLOOR 14 81
FLOOR 1	FLOOR 7	FLOOR 13



2 Bedroom

Plot 82

Overall Size - 76.3 m² | 821.3 ft²



Kitchen/Living/Dining Area	5.9m x 5.5m	19'4" x 18'1"
Master Bedroom	4.6m x 4.6m	15'1" x 15'1"
Redroom 2	$4.1 \text{m} \times 3.4 \text{m}$	13'5" v 11'2"

THE CRESWICK (Floors 1 - 6)	THE CRESWICK (Floors 7 - 12)	THE CRESWICK (Floors 13 - 17)
FLOOR 6	FLOOR 12	
FLOOR 5	FLOOR 11	FLOOR 17
FLOOR 4	FLOOR 10	FLOOR 16
FLOOR 3	FLOOR 9	FLOOR 15
FLOOR 2	FLOOR 8	FLOOR 14 82
FLOOR 1	FLOOR 7	FLOOR 13



2 Bedroom

Plot 84

Overall Size - 72.3 m² | 778.2 ft²



Kitchen/Living/Dining Area	5.3m x 5.3m	17'5" x 17'5"
Master Bedroom	4.1m x 3.9m	13'5" x 12'10"
Bedroom 2	4.8m x 3.3m	15'9" x 10'10"

THE CRESWICK (Floors 1 - 6)	THE CRESWICK (Floors 7 - 12)	THE CRESWICK (Floors 13 - 17)
FLOOR 6	FLOOR 12	
FLOOR 5	FLOOR 11	FLOOR 17
FLOOR 4	FLOOR 10	FLOOR 16
FLOOR 3	FLOOR 9	FLOOR 15
FLOOR 2	FLOOR 8	FLOOR 14
FLOOR 1	FLOOR 7	FLOOR 13

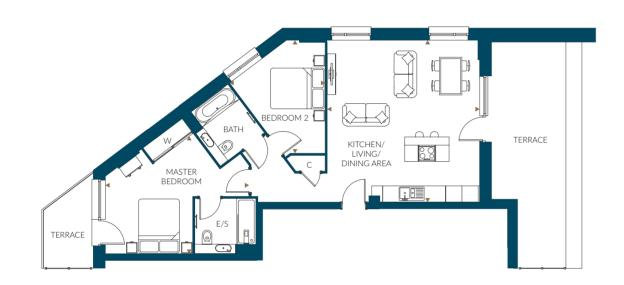




2 Bedroom

Plot 89

Overall Size - 77.4 m² | 833.1 ft²



Kitchen/Living/Dining Area	6.0m x 5.6m	19'8" x 18'4"
Master Bedroom	5.3m x 4.3m	17'5" x 14'1"
Bedroom 2	4.2m x 3.5m	13'9" x 11'6"

THE CRESWICK (Floors 1 - 6)	THE CRESWICK (Floors 7 - 12)	THE CRESWICK (Floors 13 - 17)
FLOOR 6	FLOOR 12	
FLOOR 5	FLOOR 11	FLOOR 17
FLOOR 4	FLOOR 10	FLOOR 16
FLOOR 3	FLOOR 9	FLOOR 15
FLOOR 2	FLOOR 8	FLOOR 14
FLOOR 1	FLOOR 7	FLOOR 13



Plot 90


Overall Size - 77.5 m² | 834.2 ft²




Kitchen/Living/Dining Area	6.5m x 4.6m	21'4" x 15'1"
Master Bedroom	4.4m x 3.2m	14'5" x 10'6"
Bedroom 2	4.9m x 3.7m	16'1" x 12'2"

THE CRESWICK (Floors 1 - 6)	THE CRESWICK (Floors 7 - 12)	THE CRESWICK (Floors 13 - 17)
FLOOR 6	FLOOR 12	
FLOOR 5	FLOOR 11	FLOOR 17
FLOOR 4	FLOOR 10	FLOOR 16
FLOOR 3	FLOOR 9	FLOOR 15
FLOOR 2	FLOOR 8	FLOOR 14
FLOOR 1	FLOOR 7	FLOOR 13





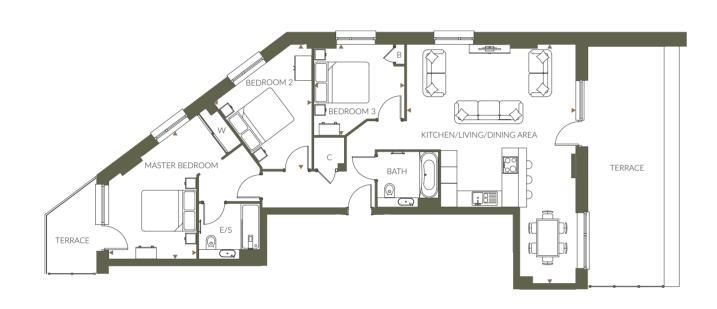




3 Bedroom

Plot 87

Overall Size - 103.7 m² | 1116.2 ft²



Kitchen/Living/Dining Area	8.8m x 6.2m	28'10" x 20'4"
Master Bedroom	4.7m x 3.2m	15'5" x 10'6"
Bedroom 2	4.6m x 3.6m	15'1" x 11'10"
Bedroom 3	3.3m x 3.4m	10'10" x 11'2"

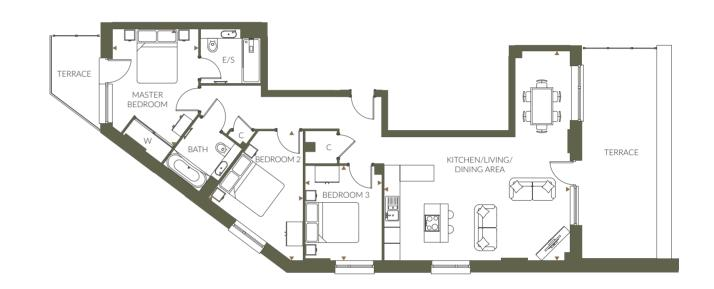
THE CRESWICK (Floors 1 - 6)	THE CRESWICK (Floors 7 - 12)	THE CRESWICK (Floors 13 - 17)
FLOOR 6	FLOOR 12	
FLOOR 5	FLOOR 11	FLOOR 17
FLOOR 4	FLOOR 10	FLOOR 16
FLOOR 3	FLOOR 9	FLOOR 15
FLOOR 2	FLOOR 8	FLOOR 14
FLOOR 1	FLOOR 7	FLOOR 13



3 Bedroom

Plot 88

Overall Size - 100.0 m² | 1076.4 ft²



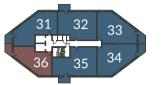
Kitchen/Living/Dining Area	7.8m x 7.0m	25'7" x 23'0"
Master Bedroom	4.4m x 3.2m	14'5" x 10'6"
Bedroom 2	4.9m x 3.6m	16'1" x 11'10"
Bedroom 3	3.6m x 2.9m	11'10" x 9'6"

THE CRESWICK (Floors 1 - 6)	THE CRESWICK (Floors 7 - 12)	THE CRESWICK (Floors 13 - 17)
FLOOR 6	FLOOR 12	
FLOOR 5	FLOOR 11	FLOOR 17
FLOOR 4	FLOOR 10	FLOOR 16
FLOOR 3	FLOOR 9	FLOOR 15
FLOOR 2	FLOOR 8	FLOOR 14
FLOOR 1	FLOOR 7	FLOOR 13

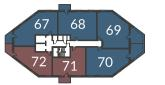




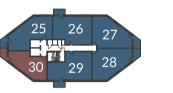


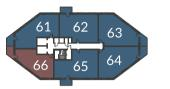


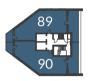
Sixth Floor



Twelfth Floor



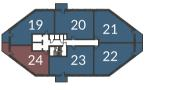


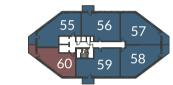


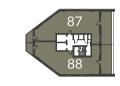
Fifth Floor

Eleventh Floor

Seventeenth Floor



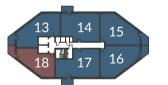




Fourth Floor

Tenth Floor

Sixteenth Floor



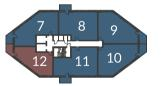


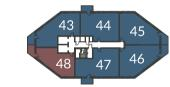


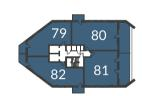
Third Floor

Ninth Floor

Fifteenth Floor



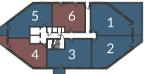


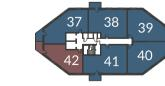


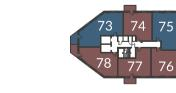
Second Floor

Eighth Floor

Fourteenth Floor







First Floor

Thirteenth Floor





113

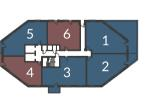










Image of existing Weston Homes developm

















Built with passion, delivered with pride

The Company was formed in 1987 by Bob Weston who took his considerable experience in the building industry to set up what has now become Weston Homes Plc, which has grown to become one of the major house builders of the South East. This is due, in no small part, to its commitment to continual reassessment of the marketplace and the provision of properties to exceed the expectations of purchasers, both in terms of quality and value for money. Always forward-looking, Weston Homes has merged the traditional skills of house building with the ever-expanding opportunities and new areas available through the use of the latest technology. Recently this has manifested itself through the company's revolutionary new 'Project Genesis' scheme.

Through Project Genesis, Weston Homes has taken house building to a new level. Many of the properties' components are pre-manufactured in factory conditions rather than on-site, allowing quality to be maintained. Strict quality controls are carried out at all stages with items including door sets, windows and kitchens, quickly and efficiently fitted on-site at an advanced stage of construction. The resultant cost saving allows for a higher specification to the property. As the Company has grown, its range of operations has expanded, with current developments stretching from the east of Essex down through London and the majority of surrounding Home Counties.

Weston Homes Plc now has an established history in London and the Home Counties. Projects are varied, ranging from select housing developments to large scale city apartment complexes of hundreds of units. As well as newbuild properties, the Company has extensive experience in the restoration and refurbishment of historic buildings.




















Terms and conditions

Deposit

A deposit of £1,000 is required to be paid, on reservation, subject to contract, which will be retained if the purchaser withdraws before exchange of contracts.

Reservation

On reservation, the selling agent will require details of the purchaser's solicitor who must be instructed immediately.

Exchange of Contracts

The exchange of contracts date will be strictly adhered to. If contracts are not exchanged on or by the appropriate date, Weston Homes Plc reserves the right to re-offer the property. It is therefore in the purchaser's interest to keep in close contact with the selling agent.

Completion

On reservation an anticipated completion date will be given and the selling agent will keep you informed as to the progress of construction. The appropriate notice of completion will be given as soon as possible wherein the purchaser will be invited to view their home. Upon completion, after the full payment has been received, the keys may be collected from the selling agent.

Please Note:

(i) The particulars are set out as a general outline only for the guidance of intending purchasers or lessees and do not constitute, nor constitute part of, an offer or contract;

(ii) all descriptions, dimensions, references to condition and necessary permissions for use and occupation, and other details are given without responsibilities and any intending purchasers or tenants should not rely on them as statements or representations of fact but must satisfy themselves by inspection or otherwise as to the correctness of each of them:

(iii) no person in the employment of the selling agent has any authority to make or give any representation of warranty whatsoever in relation to this property. All negotiations are through the selling agent.

The information contained in this brochure is for guidance only. Weston Homes Plc operates a policy of continuous product development and features may therefore vary from time to time. Floor plans and dimensions can only be given as a guide and are indicative of the type only. The computer generated images, floor plans, configuration and layouts are included for guidance only, please refer to drawings in sales office. It should be noted that the representations of Springfield Park whilst similar to the development, may not necessarily be accurate in every respect.

These particulars should not be relied on as accurately describing any of the specific matters described by any order under the Consumer Protection from Unfair Trading Regulations (2008). This information does not constitute a contract of warranty. The dimensions given are accurate within plus or minus 50mm (2 inches). They are not intended to be used for carpet sizes, appliance sizes or items of furniture. All details correct as above at time of going to press. Springfield Park is the marketing name for use until a permanent postal address has been issued.

SPRINGFIELD PARK

MAIDSTONE | KENT ME14 2LE

THE WESTON GROUP BUSINESS CENTRE
PARSONAGE ROAD, TAKELEY
ESSEX, CM22 6PU

EMAIL: SALES@WESTON-HOMES.COM VISIT: WWW.WESTON-HOMES.COM



