

18b Grafton Close

Worcester Park, Worcester Park

- A Truly Stunning Detached Family Home
- Utility Room
- Four Bedrooms & Three Bathroom
- Open Plan Kitchen/Dining/Family Room
- Free Flowing Spacious Living Accommodation
- Recently Extended & Fully Refurbished To A High Standard
- Luxury Bathroom & Separate Shower Room
- Great Transport Links to London
- Excellent Schools Position
- Sought After Location

Kaybridge Residential are delighted to welcome to the market this spacious and beautifully extended four bedroom detached family home. This house offers light, airy and open living spaces, whilst still providing welcome solutions to practical family living, all with being easy to maintain whilst having a luxury finish and is ready to move in too.

The home has been extended to a very high standard by current owner, as you enter the property you are greeted with a welcoming entrance hall. On the front of the property you will find the fifth bedroom / study and the front reception room which opens up in to the large modern and contemporary kitchen diner with bifold doors along the rear leads you onto patio area, which offers fantastic entertaining and social space for the whole family. In addition to this you have a separate utility room and WC.

On the first floor you will find four bedrooms and family bathroom with one being the master bedroom with en-suite. The home also benefits from















18b Grafton Close


Worcester Park, Worcester Park


Worcester Park's attractive & bustling High Street enjoys a host of familiar brands including:
Waitrose, Sainsburys, Pizza Express, Costa, Caffe Nero, Nandos, Boots, WH Smiths & Superdrug as well as an array of independents. There is a broad selection of pubs & bars and a diverse array of eateries to satisfy most culinary requests. Young families are attracted to Worcester Park's plethora of high performing schools and no less than seven parks.
Council Tax band: G

Tenure: Freehold





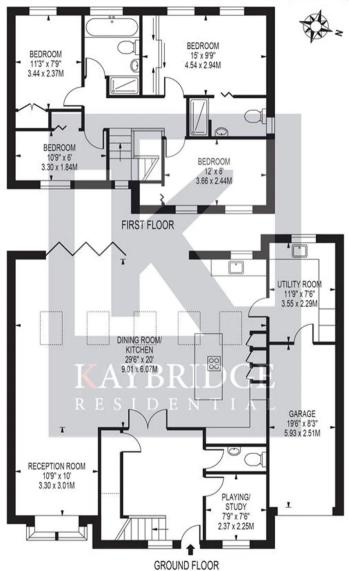




GRAFTON CLOSE

APPROXIMATE TOTAL INTERNAL FLOOR AREA: 1869 SQ FT - 173.67 SQ M (INCLUDING GARAGE)

APPROXIMATE GROSS INTERNAL FLOOR AREA OF GARAGE: 160 SQ FT - 14.88 SQ M



GROUND FLOOR FOR ILLUSTRATION PURPOSES ONLY



Kaybridge Residential Epsom

Kaybridge Residential Estate Agents, 23 Stoneleigh Broadway - KT17 2JE

02080040474 • info@kbridge.co.uk • www.kaybridgeresidential.co.uk/