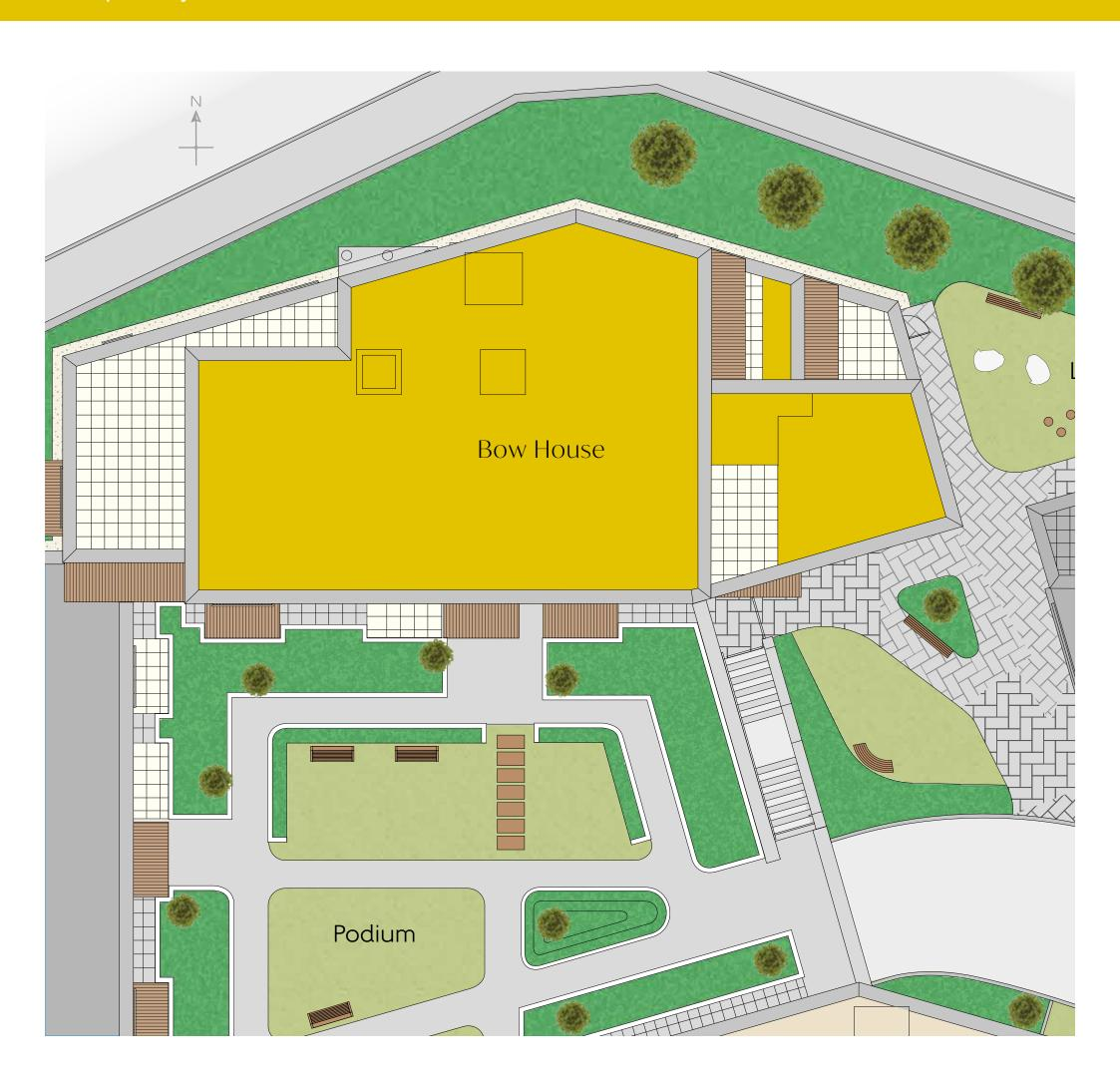
Bow House

STUDIO, ONE AND TWO BEDROOM APARTMENTS



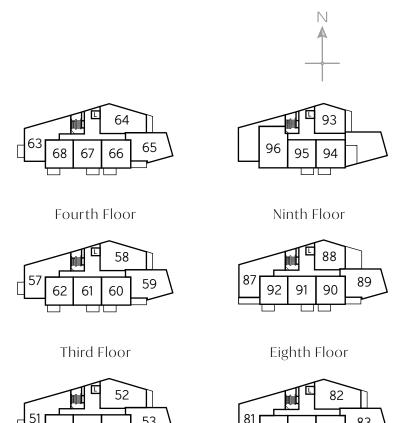


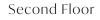


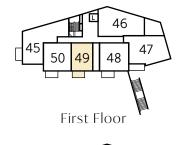


The Grainger - Plot 49

Kitchen $2.25 \text{m} \times 2.02 \text{m}$ $7'4'' \times 6'6''$ Living Area $5.39 \text{m} \times 3.60 \text{m}$ $17'7'' \times 11'8''$ Total area38.1 sq. m.410 sq. ft.





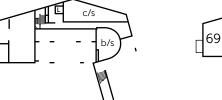


Ground Floor



Seventh Floor

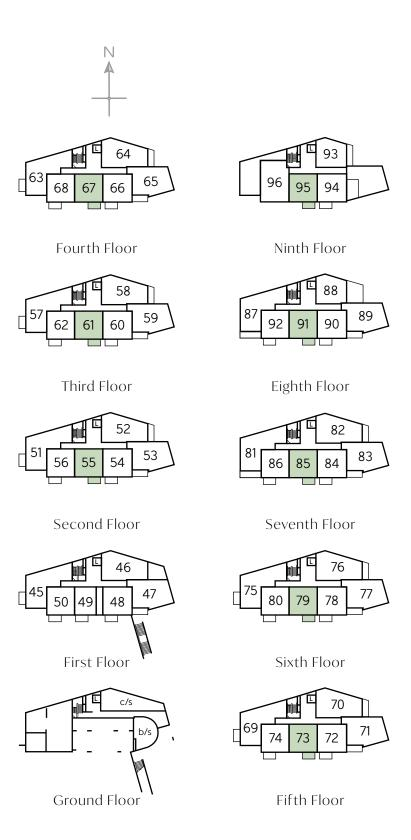




Fifth Floor

c/s - cycle store b/s - bin store L - Lift

$Furniture\ arrangements\ are\ for\ illustrative\ purposes\ only.\ Items\ are\ not\ included,\ nor\ to\ scale.$





The Gregory 1 - Plots 55, 61, 67, 73, 79, 85, 91 & 95

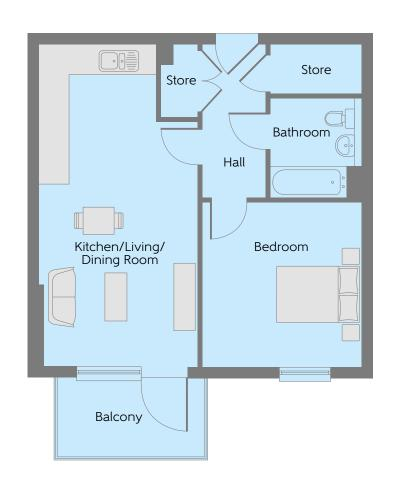
 Kitchen/Living/
 $7.02m \times 3.50m$ $23'0'' \times 11'5''$

 Bedroom
 $3.60m \times 3.53m$ $11'8'' \times 11'5''$

 Total area
 50.4 sq. m. 542 sq. ft.

c/s - cycle store b/s - bin store L - Lift

Furniture arrangements are for illustrative purposes only. Items are not included, nor to scale.



The Gregory 2 - Plots 50, 56, 62, 68, 74, 80, 86 & 92

Kitchen/Living/ Dining Room Bedroom

Total area

7.02m x 3.50m

3.60m x 3.52m

50.3 sq. m.

23'0" x 11'5" 11'8" x 11'5"

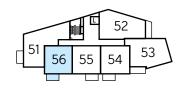
541 sq. ft.



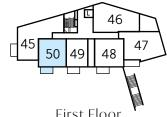




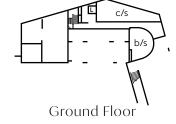
Third Floor



Second Floor

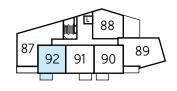


First Floor





Ninth Floor



Eighth Floor



Seventh Floor



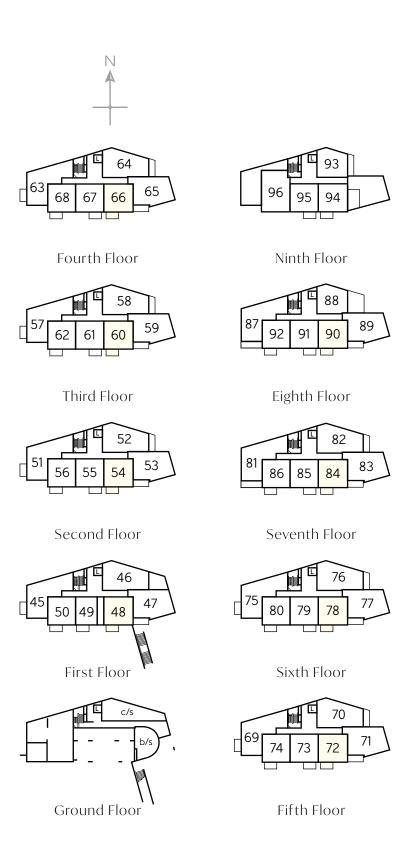
Sixth Floor



Fifth Floor

c/s - cycle store b/s - bin store L - Lift

Furniture arrangements are for illustrative purposes only. Items are not included, nor to scale.





The Regan - Plots 48, 54, 60, 66, 72, 78, 84 & 90

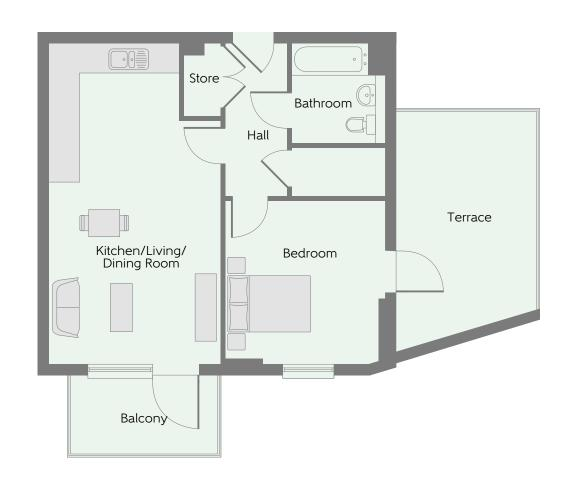
 Kitchen/Living/
 7.02m x 3.78m
 23'0" x 12'4"

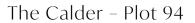
 Bedroom
 3.60m x 3.52m
 11'8" x 11'5"

 Total area
 52.2 sq. m.
 562 sq. ft.

c/s - cycle store b/s - bin store L - Lift

Furniture arrangements are for illustrative purposes only. Items are not included, nor to scale.





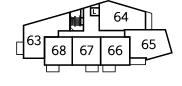
Kitchen/Living/ Dining Room

Bedroom Total area 7.02m x 3.78m 3.60m x 3.52m

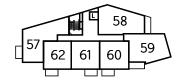
52.1 sq. m.

23'0" x 12'4" 11'8" x 11'5"

561 sq. ft.



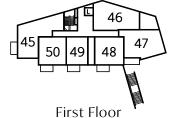
Fourth Floor

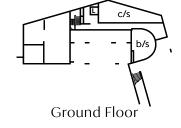


Third Floor

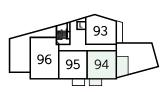


Second Floor

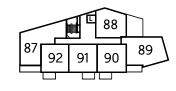




Ν



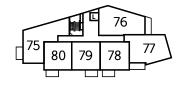
Ninth Floor



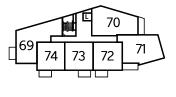
Eighth Floor



Seventh Floor



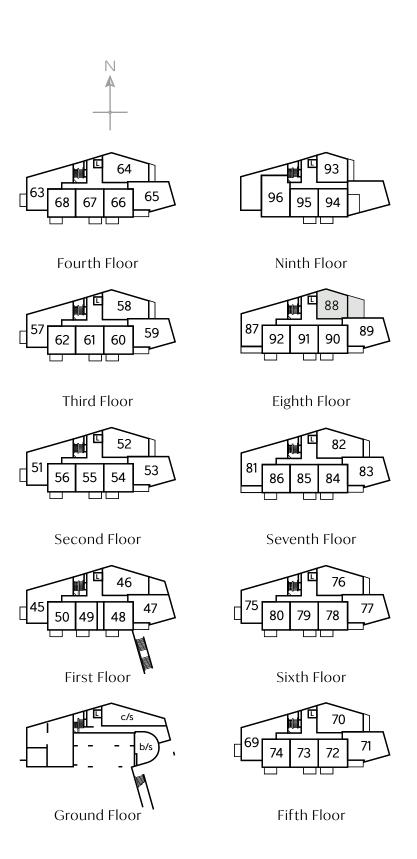
Sixth Floor

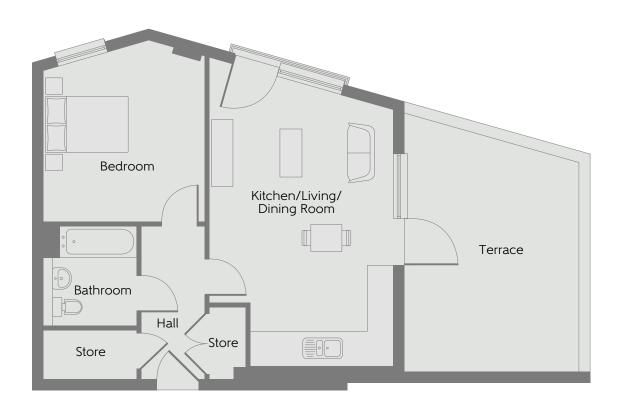


Fifth Floor

c/s - cycle store b/s - bin store L - Lift

$Furniture\ arrangements\ are\ for\ illustrative\ purposes\ only.\ Items\ are\ not\ included,\ nor\ to\ scale.$



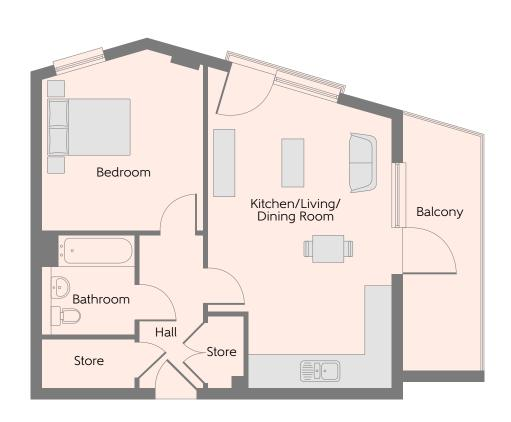


The Watkins - Plot 88

Total area	52.5 sq. m.	564 sq. ft.
Bedroom	3.82m x 3.55m	12'6" x 11'6"
Kitchen/Living/ Dining Room	6.15m x 4.12m	20′2″ x 13′5″

c/s - cycle store b/s - bin store L - Lift

$Furniture\ arrangements\ are\ for\ illustrative\ purposes\ only.\ Items\ are\ not\ included,\ nor\ to\ scale.$



The Copeland - Plot 93

Kitchen/Living/ Dining Room

Bedroom

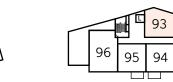
6.15m x 4.12m

3.82m x 3.55m 12'6" x 11'6"

20'2" x 13'5"

Total area 52.8 sq. m. 568 sq. ft.





Fourth Floor



Ninth Floor

Ν



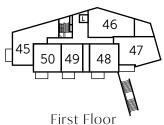
Third Floor



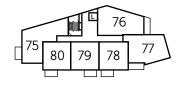
Eighth Floor



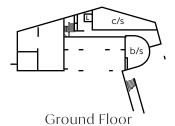
Second Floor



Seventh Floor



oor Sixth Floor

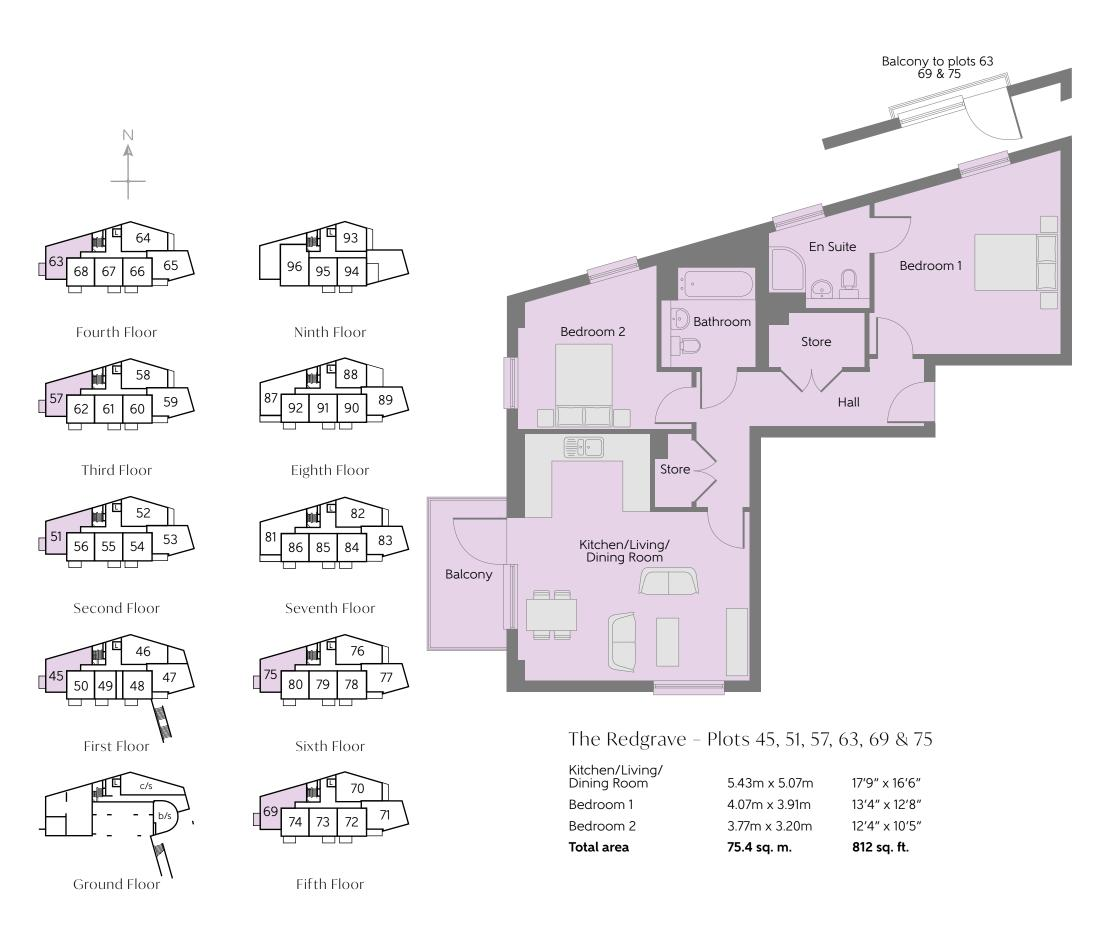




Fifth Floor

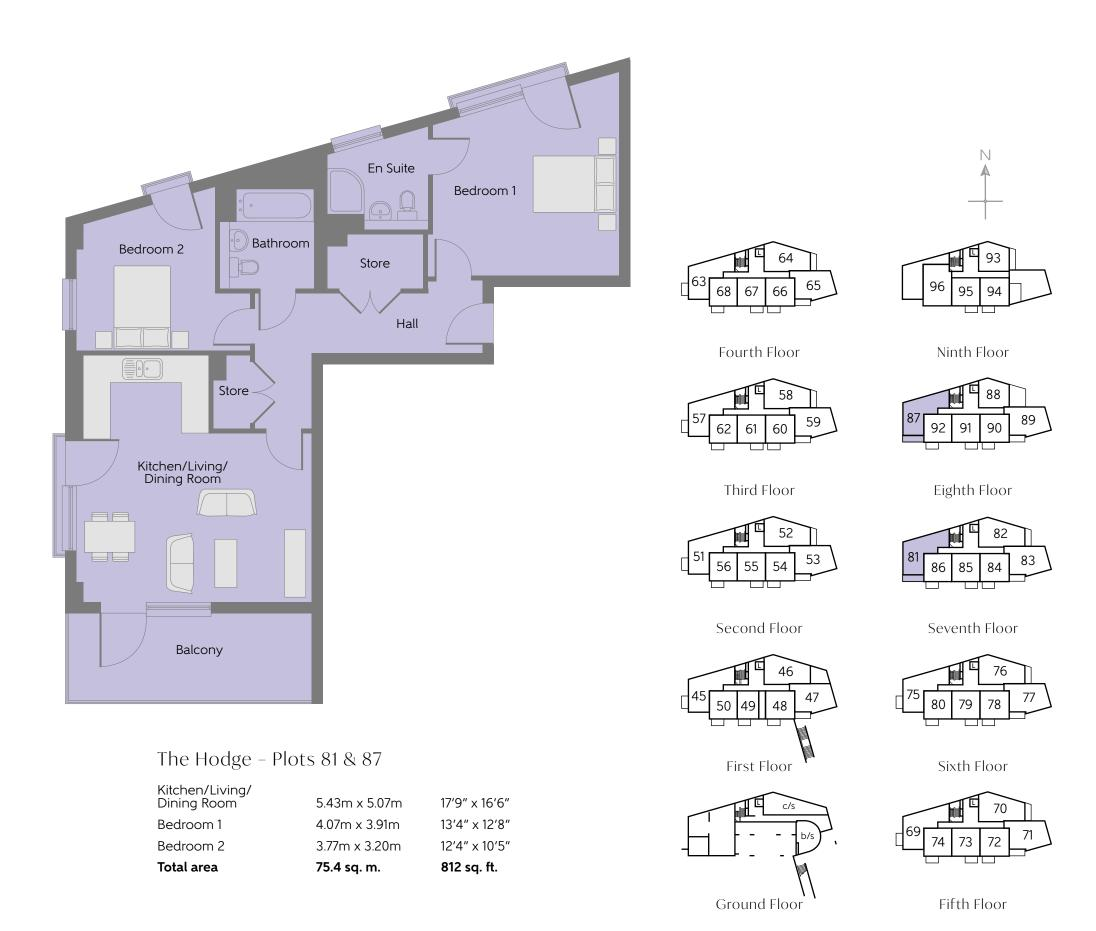
c/s - cycle store b/s - bin store L - Lift

Furniture arrangements are for illustrative purposes only. Items are not included, nor to scale.



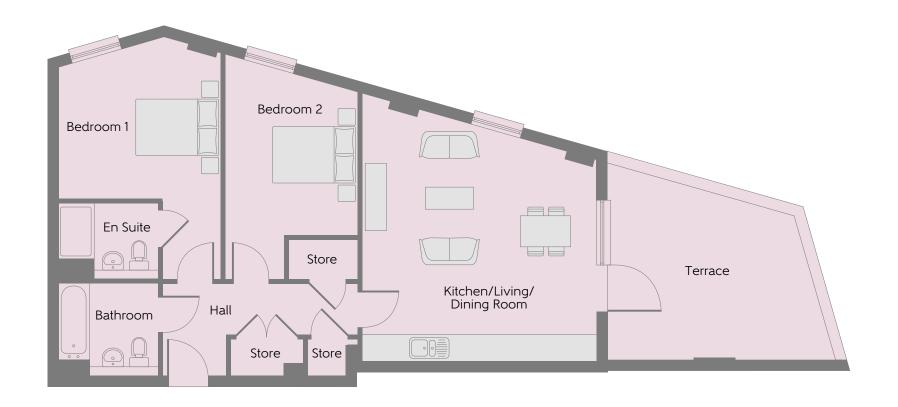
c/s - cycle store b/s - bin store L - Lift

Furniture arrangements are for illustrative purposes only. Items are not included, nor to scale.



c/s - cycle store $\,$ b/s - bin store $\,$ L - Lift

Furniture arrangements are for illustrative purposes only. Items are not included, nor to scale.



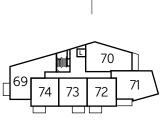
The Pinsent 1 - Plot 46

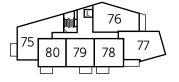
 Kitchen/Living/ Dining Room
 5.18m x 5.13m
 17'0" x 16'8"

 Bedroom 1
 3.58m x 3.41m
 11'7" x 11'2"

 Bedroom 2
 3.53m x 2.92m
 11'6" x 9'6"

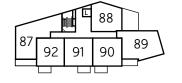
 Total area
 73.1 sq. m.
 786 sq. ft.





Sixth Floor

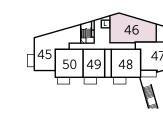




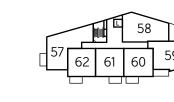
Eighth Floor



Fifth Floor



Seventh Floor



63 68 67 66 65

Ninth Floor

Ground Floor

First Floor Second Floor

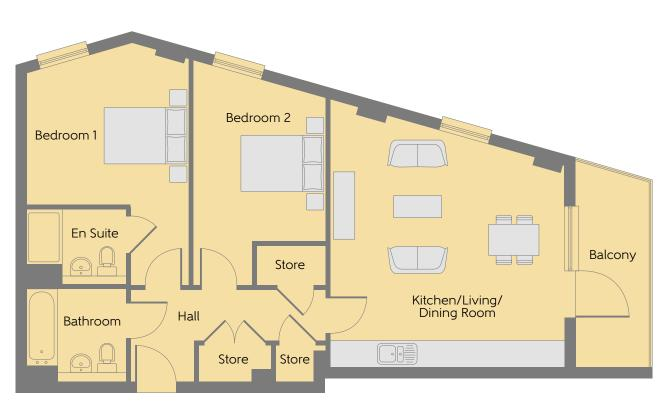
Third Floor

Fourth Floor

c/s - cycle store b/s - bin store L - Lift

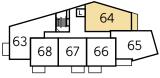
Furniture arrangements are for illustrative purposes only. Items are not included, nor to scale.


Ν



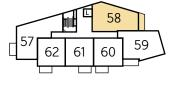
The Pinsent 2 - Plots 52, 58, 64, 70, 76 & 82

Kitchen/Living/ Dining Room	5.18m x 5.13m	17'0" x 16'8"
Bedroom 1	3.58m x 3.41m	11'7" x 11'2"
Bedroom 2	3.53m x 2.92m	11'6" x 9'6"
Total area	73.1 sq. m.	786 sq. ft.





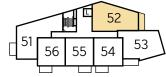
Ninth Floor

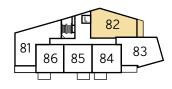




Third Floor

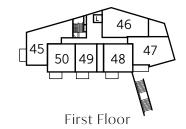
Floor Eighth Floor

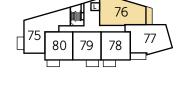




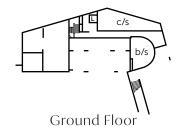
Second Floor

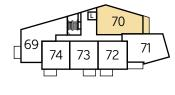
Seventh Floor





Sixth Floor

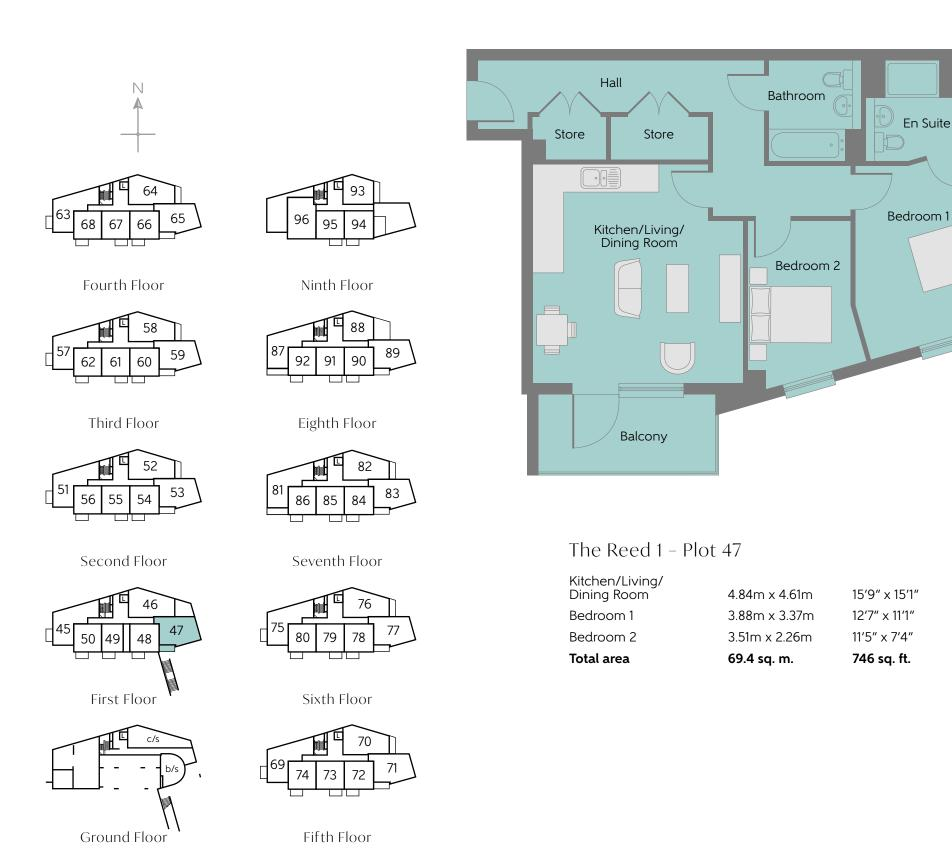




Fifth Floor

c/s - cycle store b/s - bin store L - Lift

$Furniture\ arrangements\ are\ for\ illustrative\ purposes\ only.\ Items\ are\ not\ included,\ nor\ to\ scale.$



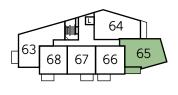
c/s - cycle store b/s - bin store L - Lift

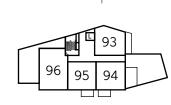
Furniture arrangements are for illustrative purposes only. Items are not included, nor to scale.



The Reed 2 - Plots 53, 59, 65, 71, 77 & 83

Total area	69.4 sq. m.	746 sq. ft.
Bedroom 2	3.51m x 2.26m	11′5" x 7′4"
Bedroom 1	3.88m x 3.37m	12′7" x 11′1"
Kitchen/Living/ Dining Room	4.84m x 4.61m	15′9" x 15′1"





Ν

Fourth Floor





Eighth Floor

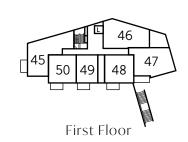
Ninth Floor

Third Floor





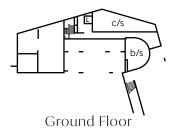
Second Floor

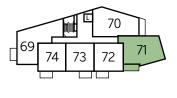




Seventh Floor

Sixth Floor

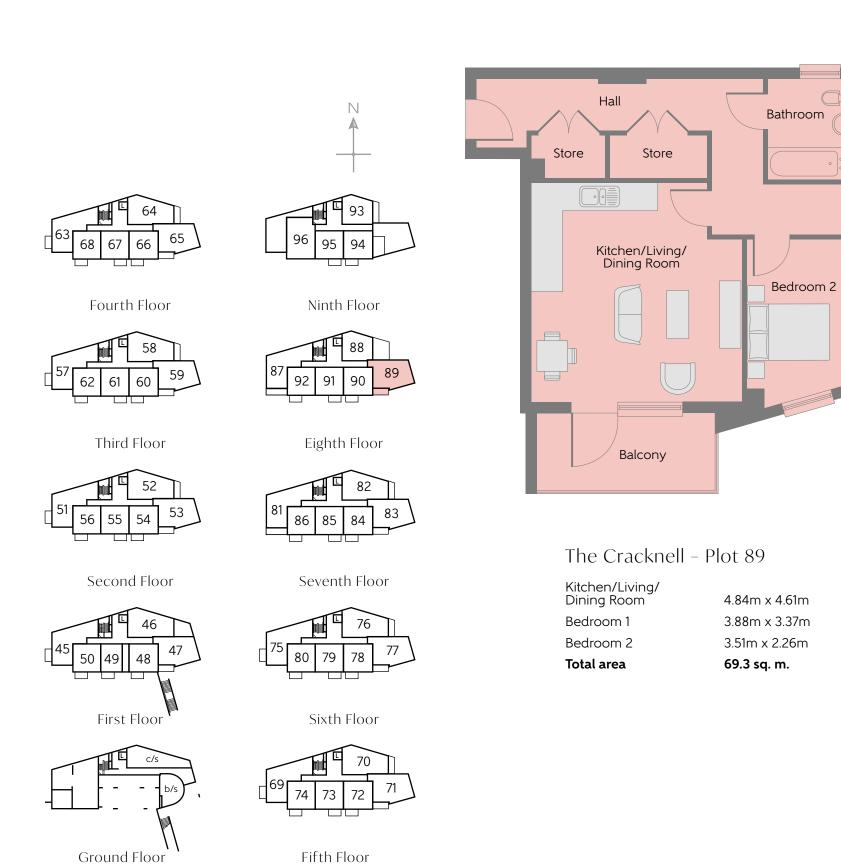




Fifth Floor

c/s - cycle store b/s - bin store L - Lift

$Furniture\ arrangements\ are\ for\ illustrative\ purposes\ only.\ Items\ are\ not\ included,\ nor\ to\ scale.$



c/s - cycle store b/s - bin store L - Lift

Furniture arrangements are for illustrative purposes only. Items are not included, nor to scale.

The items shown in this key may be subject to change, and positions could vary from those indicated on this floorplan. Please refer to Sales Advisor for details of your selected plot. External finishes and landscaping may vary. Please refer to Sales Advisor for further details. All dimensions are approximate and should not be used for carpet sizes, appliance spaces or furniture. We operate a policy of continuous improvement and individual features such as kitchen and bathroom layouts, doors, windows, garages and elevational treatments may vary from time to time. Consequently these particulars should be treated as general guidance only and do not constitute a contract or a warranty.

En Suite

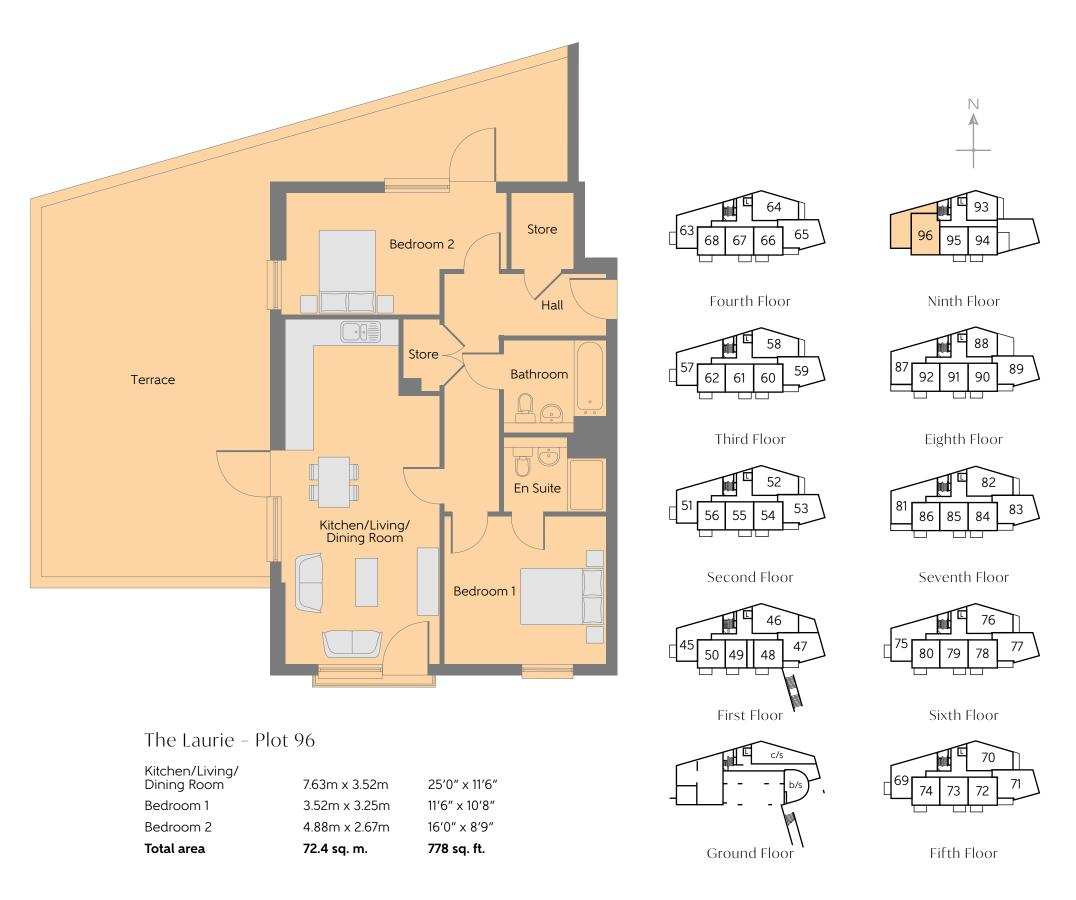
Bedroom 1

15'9" x 15'1"

12'7" x 11'1"

11′5" x 7′4"

745 sq. ft.



c/s - cycle store $\,$ b/s - bin store $\,$ L - Lift

Furniture arrangements are for illustrative purposes only. Items are not included, nor to scale.

Specification

FINISHES

Ceilings

Skirting Architrave

Entrance Doors Internal Doors

Ironmongery

Walls Window Cills Apartments

1 & App.	3 Be Apa	
•	•	
•	•	
•	•	
•	•	
•	•	

KITCHEN

Appliance Extractor	System 3 - MEV Ceiling Mounted Fan inc Humidistat	•	•
Carcass	Premium Grade 18 colour matched carcass.	•	•
Frontals	Bellway Group "Band B" Choice	•	•
Units	Frontal Matching Table Ends	•	•
Worktops	40mm Square Edge worktops with upstands	•	•
Splashback	S/S Over Hob 600mm wide from worktop to underside of extractor Hood	•	•
Kitchens Sink	Linear (EL9502/TAF3CM) 1 bowl S/S sink with waste kit & Chrome tap	•	•
Appliances Oven	Under counter Oven (ZHC 60156X)	•	•
Appliances Hob	4 Burner Electric Hob	•	•
Dishwasher	Dishwasher included	•	•
Extract Hood	Integrated Chimney Hood (ZHC 60156X)	•	•
Appliance Fridge Freezer	Fridge Freezer included	•	•
Appliance Washing Machine	Washing machine included	•	•

WETROOMS

Bathroom - WC	Roca DEBBA (A347996000) Back to wall Concealed Cistern Duplo WC L 820 4.51 Flush	•	•
Bathroom - Basin	Roca Debba 500 x 420 basin, one tap hole - Semi pedestal	•	•
Bathroom - Bath	Roca Debba Malaga 1700 x 700 2TH	•	•
Bathroom - Brassware	Bristan Chrome (BWY PS BAS C) Pisa Basin Kixwer with Clicker Waste	•	•

MECHANICAL

Boiler	Electric Boiler	•	•
Controls	Myson Touch 2 Wifi Thermostat	•	•
Radiators	Underfloor heating circuits	•	•
Heated Towel Rails	Electric Only - 1200mm x 600mm (Bathrooms) & 1200mm x 500mm (En Suites)	•	•
Ventilation	Window Trickle Ventilators with Mechanical Extract Fans (system 3) CMEV	•	•

ELECTRICS

Safety - Fire	Deta white (1163) Mains Connected Smoke alarms	•	•
Safety - Heat	Deta White (1165) Heat Detector - Kitchen	•	•
Consumer Units	Electrium white (NUMB10HIFWNR/NMB15HIFWNR)	•	•
Sockets & Switches	Electrium VOLEX or DETA White fittings	•	•
Shaver Point	En suites & Bathroom	•	•
Lighting	Electrium (D6677NR) Pendant Fitting to Habitable Rooms	•	•
Lighting - Kitchen	Downlighters Electrium Appleby (D1065WHNR-W)	•	•
Lighting Bathroom & En Suites	Downlighters Electrium Appleby (D1065WHNR-W)	•	•
Media	Electrium - 1x Satellite, 2x Aerial, 1x BT, 1x DAB, 2x Double Sockets & 1x CAT5 E**	•	•
Communications - TV	TV Point to Lounge & Bed 1	•	•
Communications - Voice	Telephone Point to Lounge/Diner	•	•
Communications - Data	CAT 5 Network Point to Lounge	•	•
Communications - Access	Audio Entry System	•	•
Broadband	Ultrafast Fibre Connectivity Openreach	•	•

EXTERNALS

Shared Parking Areas	Bitmac Black *	•	•
Balcony	Balcony **	•	•

Crown White Matt Emulsion
Crown White Matt Emulsion

White Satinwood MDF Single Grooved 94 x 14.5mm

White Satinwood Vertical 5 Panel Door (Check Fire Rating)


Apartment - White Satinwood inner & Grey (RAL 7047) (Fire Rated Solid Core)

White Satinwood MDF Single Grooved 69 x 18mm

White Gloss MDF

SAA Door Furniture

Make your new home as individual as you are with Additions







Every Bellway home comes with high quality fittings as standard, but to add that personal touch you can also choose to upgrade from our range of options to make sure your new home feels distinctly different.

Most important of all, because we recognise that you want your new home to reflect your personal taste from day one, we will make sure that all your Additions choices are expertly fitted and finished by the time you move in.

Choose from our range of Additions options covering:

Kitchens

- Upgraded integrated or freestanding washer/dryer
- Upgraded integrated fridge/freezer
- Upgraded integrated or freestanding dishwasher
- Upgraded integrated or freestanding washing machine
- Upgrade to composite worktops
- Double oven
- Upgrade hob

Flooring

• Selection of carpets, Vinyl or laminate

Tiling

- Full and half height tiling
- Comprehensive upgrade options

Electrical

- Additional sockets
- Additional switches
- Chrome sockets
- Chrome switches
- Under-unit lighting
- Recessed lighting
- BT and TV points

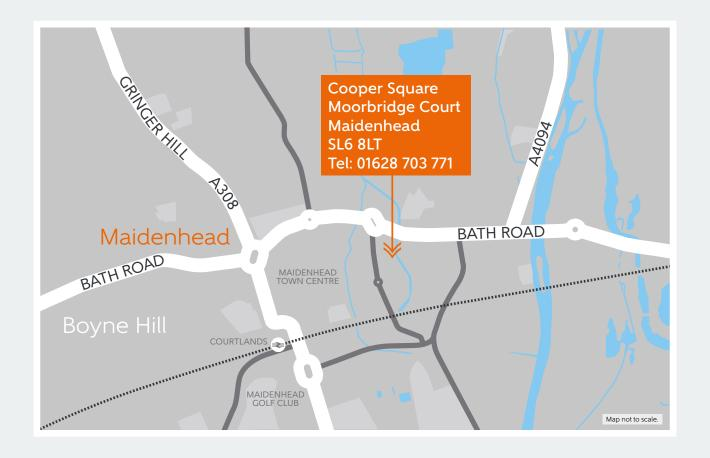
Miscellaneous

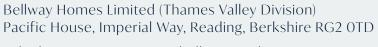
Wardrobes

Although we make every effort to ensure that as many Additions choices as possible are available to you, not every development offers all the range shown. Please be aware that orders can only be accepted up to certain stages of the construction process. Therefore we recommend that you consult our Sales Advisor.



How to find us





Telephone: 0118 933 8021 bellway.co.uk

