



THE STORY OF

## Thek Hai

East Winch Road, Ashwicken, Norfolk PE32 1NA

Detached Family Home
Four Bedrooms
Generous Mature Plot with Field Views
Desirable Location
Double Garage
Chain Free

SOWERBYS KING'S LYNN OFFICE 01553 766741 kingslynn@sowerbys.com



# "Down a quiet country road, you're nestled comfortably in a well-established plot."

A fine example of a long-lived and valued family home, Thek Hai joins the market in readiness for the new owners to enjoy.

Turning into a private gravel driveway from a quiet country road, the characterful facade of this mid-century home reveals itself, nestled comfortably in its well-established plot.

A stylish timber-framed front door welcomes you in to a light and spacious central hallway, telling of the property's era with a classic parquet floor. The hallway gives access to all of the rooms on the ground floor and an open tread staircase to upstairs.














A light and spacious ambiance endures throughout this home and Thek Hai's layout is ideal for modern family life.

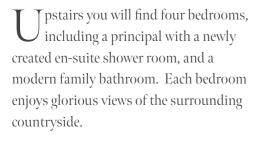
There is a well-appointed kitchen/breakfast room with generous storage and ample worktops, perfect for preparing meals, and a central island for the family to gather around. The bi-fold doors, which span the end of the room, open onto the patio and brings the beautiful garden into view. There is also a doorway out to the attached double garage and an additional area which would serve as a useful utility space, plus doors to the front and rear gardens.

Adjacent to the kitchen is a spacious L-shaped lounge which has large picture windows to enjoy views of the garden behind, and a wood-burning stove for cosy evenings.

Should you require a separate space, at the front of the house there is a second reception room, which would be ideal as either a study to work from home, a snug or play room. Completing the ground floor is a WC.

SOWERBYS






What makes this property notably special is the plot, with its largely lawned elevated rear garden, edged with mature shrubs and trees. It is a generous size and reaches back to meet the fields behind. At the front of the property is a further lawn with trees which provide screening from the road. The driveway provides parking for several vehicles and a double garage.





















Whilst every attempt has been made to ensure the accuracy of the floor plan contained here, measurements of doors, windows, rooms and any other items are approximate and no responsibility is taken for any error, omission, or mis-statement. This plan is for illustrative purposes only and should be used as such by any prospective purchaser or tenant. The services, systems and appliances shown have not been tested and no guarantee as to their operability or efficiency can be given.

Copyright V360 Ltd 2023 | www.houseviz.com

S ituated in the heart of West
Norfolk, Ashwicken is a lovely quiet village where you can enjoy the tranquillity of

countryside living. The village itself offers a 14th century church and a Primary school for those with young children.

There are many scenic walking routes nearby around the lakes in Leziate and Sandringham Estate with the house, the gardens and woodland walks is just a short drive away. Slightly further away is the popular north Norfolk coast with its beautiful cliffs and beaches. For keen golfers there are courses in King's Lynn and the links courses of Hunstanton and Royal West Norfolk at Brancaster.

Less than eight miles away, is this market town of King's Lynn. Perched on the banks of the River Ouse, King's Lynn has been a centre of trade and industry since the Middle Ages, and its rich history is reflected in the many beautiful buildings which still line the historic quarter.

With Cambridge, Peterborough and Norwich all within an hour's drive and a direct rail line into London King's Cross arriving in the capital in just 1 hour 40 minutes, King's Lynn continues to attract a growing number of professionals seeking an easy commuter route. It's easy to see the appeal of this central location with a clutch of high street retailers and independent restaurants in the town's Vancouver Centre. The Majestic Cinema and King's Lynn Alive Corn Exchange are the place to catch a film or show, or check out what's on at St George's Guildhall, the UK's largest surviving medieval guildhall, today a vibrant arts centre.

Ashwicken is perfectly located for those looking for a quieter way of life, whilst remaining close to the thriving town of King's Lynn and all of the amenities it has to offer.





"A generous plot which reaches back to the fields behind, a true feeling of countryside."

SOWERBYS



#### SERVICES CONNECTED

Mains water, electricity and drainage. Oil fired central heating.

### COUNCIL TAX Band F.

#### **ENERGY EFFICIENCY RATING**

To be confirmed.

To retrieve the Energy Performance Certificate for this property please visit https://find-energy-certificate.digital.communities.gov.uk/find-a-certificate/search-by-reference-number and enter in the reference number above.

Alternatively, the full certificate can be obtained through Sowerbys.

### TENURE Freehold.

#### LOCATION

What3words: ///mandolin.trying.mobile

These particulars and measurements whilst believed to be accurate, are set out as a general outline only for guidance and do not constitute any part of an offer or contract. Intending purchasers should not rely on them as statements of representation of fact, but must satisfy themselves by inspection or otherwise as to their accuracy. No person in this firm's employment has the authority to make or give representation or warranty in respect of the property.

## SOWERBYS

