JOURNEYS' END GRAINTHORPE LN117JA



•



JOURNEY'S END, HIGH STREET, GRAINTHORPE, LOUTH, LINCOLNSHIRE LN117JA

A superbly presented and hugely improved detached, individual bungalow with large, landscaped gardens (plot approximately quarter of an acre - STS), long driveway providing ample parking space and hardstanding to the side, stylish and contemporary three-bedroom accommodation. Superb, fitted kitchen, conservatory, dining-lounge, re-fitted bathroom and shower room. Impressive range of garden outbuildings, including log cabin workshop, log store and garden store, summer house and a large greenhouse. Oil-fired central heating system and uPVC double-glazed windows.




Directions

Proceed away from Louth along Brackenborough Road and then follow the lane through open countryside for several miles to the village of Yarburgh and at the Tjunction, turn left into Yarburgh village centre. Take the right turn along King Street and again, travel for several miles through open countryside to Grainthorpe.

After passing the primary school on the left, at the crossroads carry straight on. Go past the church on the right, around the left bend and then follow the lane into the village centre. Continue until Journey's End is found standing well back from the lane, behind the deep front garden and driveway.





ABOUT JOURNEY'S END

The Property

This individual detached bungalow is thought to date back to the 1970's but has been subjected to a dramatic improvement scheme resulting in a contemporary village home with turn-key stylish accommodation. The property stands on a large plot with deep front garden and long driveway creating a spacious parking area with gated access to a secure hardstanding. The rear garden is particularly attractive and features an impressive range of garden and workshop outbuildings which will greatly appeal to those with hobbies and outdoor interests.

The property has re-rendered and insulated cavity walls under a main pitched and hipped roof with projecting front gable and covered in concrete tiles. There are small flat roof sections now covered in fibreglass and featuring a double-glazed lantern over the kitchen cooking area. The windows are uPVC double-glazed in white with complementary fascias and soffits. There is a white uPVC double-glazed conservatory at the rear and central heating is by an oil-fired Worcester Bosch boiler located in a boiler house at the side of the building. In addition, there is a multifuel stove in the main reception room. The domestic hot water system is pressurised and there is a 4-way kitchen tap with filtered hot and instant boiling water as well as standard hot and cold supply.

There are oak-veneered internal doors, composite front door in two colourways and new floor coverings to include quality oak style Karndean vinyl tiling with a textured finish. The superb, fitted kitchen includes an LPG hob with hood over and a multi-function Neff oven with tilt and slide-away glazed door. The bathroom and shower room have both been re-fitted with built-in bathroom furniture around the new suites and the whole property is superbly presented. A more detailed account follows below.







ACCOMMODATION

(Approximate room dimensions are shown on the floor plans which are indicative of the room layout and not to specific scale)

The main entrance is at the front of the bungalow, where a recessed porch has wide uPVC panelled ceiling, the electricity meter cabinet at the side and an LED downlighter with matching downlighters along the uPVC soffit to the front elevation. The front door is uPVC with a black external finish and white interior finish, together with a decorative arched, double-glazed centre pane and inner blind. This door opens into the:

Entrance Hall

With oak style textured Karndean flooring, radiator, three LED downlighters to the coved ceiling and a metal-cased, high-level consumer unit with MCBs. Large trap access with dropdown ladder to the roof void which has floorboarding for storage, electric light and within which is the foam-lagged hot water cylinder with immersion heater, together with expansion vessels for the pressurised central heating system and domestic hot water system.

Oak-veneered, three-panel doors lead off to the living accommodation, master bedroom and bathroom. There is then a walk-through opening to the inner lobby which leads to bedroom two and the shower room.

Dining Lounge

An impressive and spacious room with a cast iron Skagen 5 multi-fuel stove positioned on a feature surround with a deep and wide quarry-tiled hearth and natural brick floor-to-ceiling fire back. Two radiators, coved ceiling with thirteen LED downlighters and two ceiling light points operating on four dimmer switches, and aerial point with two double power points for a high-level, wall-mounted TV. There is an internal double-glazed rear window onto the conservatory beyond and a white uPVC, sliding double-glazed patio door and side panel providing lovely views across the garden towards the attractive log cabin outbuildings. Square walk-through opening to the:
















Breakfast Kitchen

An impressive room fitted with a very extensive range of built-in furniture from the Wicks range, finished in matt grey with long metal handles. There are many base cupboard units, a wide drawer unit with deep pan drawers, tall built-in units for larder and general storage around a recess suitable for an American style fridge freezer and including a curved corner unit.

Matching range of wall cupboards with LED downlighters beneath, illuminating the extensive oak block work surfaces and upstands with an inset Blanco acrylic double bowl, single drainer sink unit. Centrally positioned is the chrome four-way mixer tap with standard hot and cold supply and filtered, boiling and cold drinking water from the Hanström unit beneath. The work surfaces extend to form a breakfast bar with panels beneath complementing the kitchen units and one of which conceals the cold water stop cock. A double door base unit to the left of the sink provides space and plumbing for a concealed washing machine.

Built-in, mid-level, Neff electric fan assisted oven incorporating grill and having multi-function facility with digital display and a tilt and slideaway glazed front door. Black glass LPG five-ring hob and AEG cooker hood with two downlighters. The rear kitchen area features a double-glazed lantern to the ceiling over, surrounded by eight LED downlighters with a further eight downlighters to the coved ceiling in



the inner kitchen, all controlled by six switches. There are two windows to the side elevation with Venetian blinds and a rear window with Venetian blind above the sink providing lovely views across the main garden. Karndean textured oak flooring, anthracite grey designer tall radiator and side uPVC-framed, double-glazed door to outside with blind. Walk-through opening to the:

Conservatory

With textured Karndean oak-effect flooring extending through from the kitchen, double-glazed roof, uPVC double-glazed windows and French doors all from floor level and four top opening window lights. Radiator and LED strip lighting around the room. The French doors open out onto a spacious patio and the conservatory enjoys some splendid views across the attractive, long rear garden.





Bedroom 1

Positioned at the front of the bungalow, this spacious double bedroom has a window overlooking the main approach to the property. Radiator, coved ceiling with LED downlighters and centre ceiling light. Oak veneered three - panel door to a built-in wardrobe/store cupboard with coat hooks and shelving to each side and at high level, together with an LED light.

The inner lobby off the hallway has the digital controller for the central heating system and domestic hot water system and a high-level immersion heater switch for the hot cylinder within the roof space. The ceiling is coved with downlighter spotlights and there are oak veneered three-panel doors leading off to the second bedroom and shower room.

Bedroom 2

Also positioned at the front of the property, this bright and airy double bedroom has a large window to the front and side elevation, each with white Venetian blinds. Radiator, coved ceiling and ceiling light point.









Shower Room

Fully refitted in 2023 and featuring a white suite with contrasting high-gloss, light grey built-in bathroom furniture. There is a white vanitory unit with an inset rectangular wash hand basin and corner chrome pillar mixer tap, low-level WC with concealed cistern and dual-flush control with sparkle quartz style plinth over. A good size splash-boarded shower cubicle and matching splash-boarded walls in two tones of contrasting grey, which extend into the side window reveal. The shower cubicle has a glazed screen and curved, glazed double doors with wall grip and a thermostatic shower mixer connected to a handset and drench head. Tall, built-in cupboard unit, chrome ladder-style radiator/towel rail, Karndean textured oak-effect flooring extending into the room from the lobby and silver-framed surround to the side window.





Bathroom

Re-fitted around 2020/21, the bathroom has a white suite and contrasting part-tiled walls in grey metro style. There is a low-level, dual-flush WC and a vanity unit in grey with a white inset washbasin having mixer tap and double cupboard beneath. Matching tall cupboard unit to the side with centre display shelves and mirror-fronted cabinet over the wash basin. Feature roll-top, double-ended Period style bath with chrome claw feet and a shower mixer tap with handset. Karndean textured oak-effect flooring, coved ceiling with downlighters and chrome ladder style radiator/towel rail. Window on the side elevation with pine surround and roller blind.

Bedroom 3

Also positioned at the front of the property adjacent to the kitchen and currently used by the present owners as a snug/study. There is a window to the front elevation overlooking the main driveway approach. Coved ceiling, centre light and LED downlighters. Radiator and oak-effect vinyl floor covering. (Door to be fitted).









OUTBUILDINGS

Positioned along the right side of the rear garden there is a very attractive range of log cabins painted in pale green and cream externally and comprising:

Workshop

A superb size with insulated roof and floor, natural wood-panelled walls, a number of solid pine storage cupboards and work benches with drawers and a sink unit to the corner with cold supply to a pillar tap above a stainless steel sink. Urinal to the corner, vinyl floor covering, LED strip lights and thirteen double power points. Metal-cased consumer unit with MCBs and four double-glazed windows. **Log Store** with double ledged, braced and framed doors, flagstone base, strip light and log storage compartments, together with a high-level power point. **Garden Store** with matching doors, power point and light. **Summer House -** an attractive timber-built outbuilding with multi-pane windows on either side of multi-pane double doors and a canopy roof extending over at the front. Light and power supply internally.

Between the summer house and the log cabin outbuildings, there is a covered additional storage area and then to one side is the **Greenhouse** - an impressive structure, constructed in timber with Perspex glazing over brick base walls and an excellent size, having a centre door to the front gable, power points and light.







GARDENS - OUTSIDE

The bungalow stands well back from the lane and is approached through black wrought-iron double gates onto a long, gravelled driveway. The drive opens in front of the bungalow to form a spacious parking and turning area whilst also leading to double arched timber gates on the right. These open onto a secure hardstanding and the present owners store their caravan here.

The front garden adjacent to the driveway is enclosed by stepped brick retaining walls with capping and pillars as far as a walk-through opening onto a good size front lawn. A complementary brick wall encloses a raised bed with a variety of established shrubs and bushes. A screen door on the left of the bungalow leads to an enclosed area for storage, the boiler house with oil central heating boiler, and the oil tank.













The rear garden is a very impressive feature of the property and an excellent size with a large sandstone paved patio extending across to the log cabins with sandstone flag-paved pathway along the side. A low capped brick wall with pillars and a rustic walk-through archway covered in climbing plants, separates the patio from a large lawn with well stocked shrubbery borders and ornamental trees.

The greenhouse is at the rear with more mature trees at the side and a picket fence separates a kitchen garden at the far end of the garden. The substantial cast iron street-lamp will remain at the property by a patio before the summer house.

By the main patio there is another area ideal for outdoor furniture and alfresco dining with a timber decked surface, remote control lighting and shaped pergola with trelliswork for climbing plants. Two high level LED floodlights illuminate the decking and patio with outside wall lanterns on sensors and timer control, along the facing walls of the log cabins.

The hardstanding at the side of the bungalow has pipe connections for the hired calor gas storage tanks serving the hob and there is an outside power socket for caravan connection. Timber built fuel bunker with around 1 ton capacity for solid fuel.

External rear water tap and outside sockets by the side door and at the front for car cleaning and electric garden appliances.

Location

Grainthorpe is a small country village approximately 1 mile from the Lincolnshire coast and around 8 miles from the market town of Louth. The coastal resort of Cleethorpes and the larger business centre of Grimsby are approximately 12/13 miles to the north.

Viewing

Strictly by prior appointment through the selling agent.

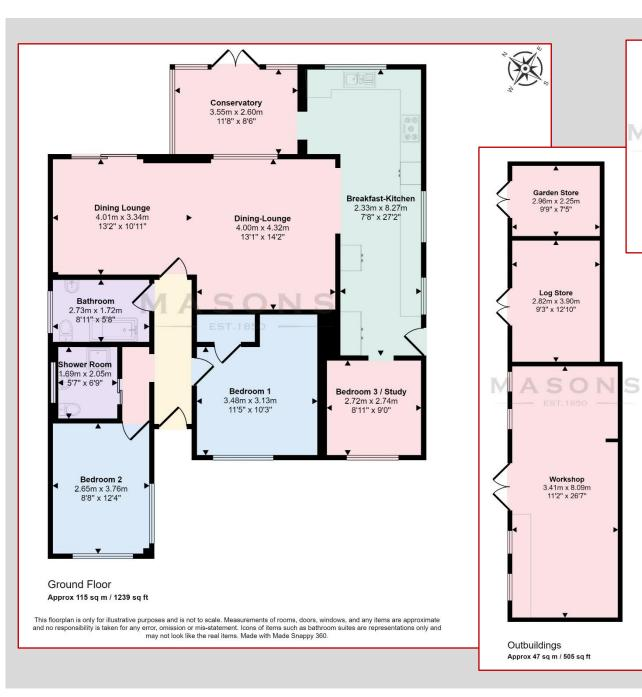
General Information

The particulars of this property are intended to give a fair and substantially correct overall description for the guidance of intending purchasers. No responsibility is to be assumed for individual items. No appliances have been tested. Fixtures, fittings, carpets and curtains are excluded unless otherwise stated. Plans/Maps are not to specific scale, are based on information supplied and subject to verification by a solicitor at sale stage. We are advised that the property is connected to mains electricity, water and drainage and there is an LPG supply to the hob in the kitchen from a bottled supply, but no utility searches have been carried out to confirm at this stage. The property is in Council Tax band C.



FLOORPLANS AND EPC GRAPH









Cornmarket, Louth, Lincolnshire LN11 9QD T 01507 350500

Important Notice

Greenhouse

2.40m x 4.42m

7'10" x 14'6"

Greenhouse

Messrs, Masons Chartered Surveyors for themselves and for vendors or lessees of this property whose agents they are give notice that:

(i) The particulars are set out as a general outline only for the guidance of intended purchasers or lessees, and do not constitute, nor constitute part of, an offer or contract;

(ii) All descriptions, dimensions, reference to condition and necessary permissions for use and occupation, and other details are given without responsibility and any intending purchasers or tenants should not rely on them as statements or representations of fact but must satisfy themselves by inspection or otherwise as to the correctness of each of them; (iii) No person in the employment of Messrs Masons, Chartered Surveyors has any authority to make or give any representation or warranty whatever in relation to this property; (iv) No responsibility can be accepted for any costs or expenses incurred by intending purchasers or lessees in inspecting the property ,making further enquiries or submitting offers for the property.