

Middle Cadwin Farm, Lanivet, Bodmin

LODGE & THOMAS

ESTABLISHED 1892

## Middle Cadwin Farm,

Lanivet, Bodmin PL30 5JN

# Guide Price - £1,175,000 Freehold

- Lovingly restored four bedroom former farmhouse
- Superb two bedroom barn conversion annexe
- Extensive gardens
- Double garage and additional outbuildings
- Overall 5 acres of gardens and paddock

This carefully refurbished detached home provides characterful accommodation complemented by modern facilities that include air source underfloor heating, solar panels and high-spec kitchen and bathrooms. Set within 5 acres that includes a two bedroom barn annexe, used for holiday letting, a double garage, outbuildings and parking.







### **The Property**

This lovingly restored and carefully refurbished detached former farmhouse has a handsome stone frontage under a hipped gable slate roof. Many of the renovations and improvements have been carried out since 2020 which means that as well as being up to date, the property feels bright and fresh. It is superbly decorated and ready for its new owners to enjoy from day one.

The main house has a stone porch which opens into a 36ft long open plan lounge and dining room with beautiful oak flooring and a gorgeous Inglenook style fireplace with a wood burner as the main focal point. At the other end of the room is another fireplace with a fitted pizza oven. To the rear of the house is a large family orientated kitchen/breakfast room which has been fitted with a comprehensive range of contemporary style cupboards, drawers and worktops together with stone worktops and a butler's sink. The former fireplace has been utilised as space for a Range style cooker and to one side has a former clome oven. The kitchen units incorporate a built in wine cooler and a fan assisted oven with warming drawer. The centre piece of the kitchen is a large island unit surrounded by a well worn slate flagstone floor.







From the kitchen, stairs rise to the first floor and there is access to a utility room together with access to the rear sun lounge, a wonderful space to sit and enjoy the outlook over the garden and the solid fuel stove fitted to one corner. The utility room has a range of storage cupboards matching those in the kitchen plus a sink, and in turn leads into the boot room and rear porch where there is a separate wc and a shower. At first floor there are four generous bedrooms, three of which enjoy the same bright south westerly aspect as that of the lounge/diner. The main bedroom has built-in wardrobes plus a dressing room where the cupboards thoughtfully include electric lighting and heaters. In addition to the en-suite shower, the main family bathroom has been beautifully refitted to include a free-standing bath and separate shower.

The property is accessed over a large gravelled driveway and carparking area, which also provides access to the double garage (20'11 x 19'6), a range of former Stables with extant planning permission for conversion to an office and to the rear of which is a useful timber built store referred to as the tractor shed.

Attached to the side of the house is a stone and slate outbuilding which contains the equipment for the air source heating system and the operating equipment for the photovoltaic roof panels (Tesla batteries excluded from sale).

As previously mentioned, the house enjoys a south westerly aspect and is fronted by walled gardens with a variety of mature shrubs and flowers together with hard landscaped seating areas and granite steps.

Extending to the immediate rear of the house is a large grassed garden within which are a variety of fruit trees and to the corner of which is a sizable, productive vegetable garden complete with polytunnel. Extending beyond this garden area is a paddock of approximately 3.7 acres. Enclosed by established hedging the paddock includes a shelter of approximately 20ft x 12ft with two adjoining lean-to's used for storage and shelter. It should be noted that the recently planted Hazelnut trees will be removed.







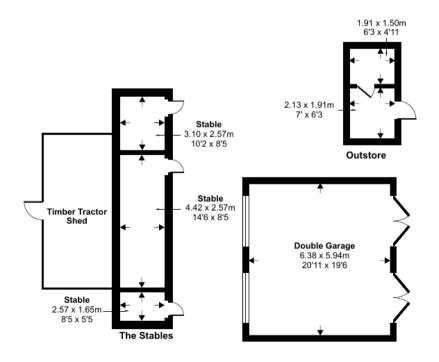


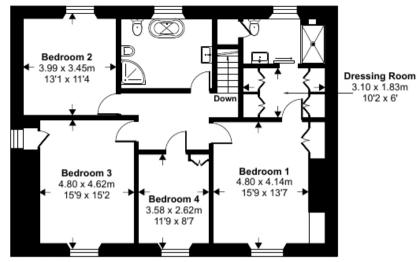


**SERVICES:** Mains electricity, air source heat pump to the main house supplying domestic hot water and underfloor heating. Oil-fired central heating to the cottatge. Private borehole water supply serving both the house and the barn annexe, private drainage serving both the house and barn annexe. Broadband is available and at the time of our visit (March 2024) fibre broadband was being installed in the road. None of these services have been tested and therefore no guarantees can be given. Interested parties are advised to make their own enquiries to the relevant service providers.

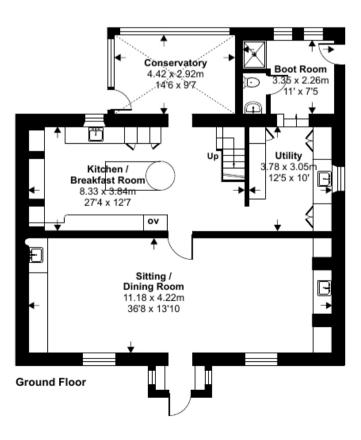
**WAYLEAVES, EASEMENTS & RIGHTS OF WAY:** The sale will be subject to and with the benefit of all wayleaves, easements and rights of way as may exist.

**PARTICULARS & PLAN:** Whilst every care is taken in the preparation of these particulars, their accuracy is not guaranteed and they do not constitute any part of an offer or contract. Any intending purchaser/s must satisfy themselves by inspection or otherwise as to the correctness of these particulars.



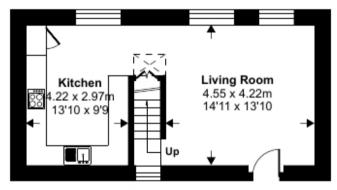


First Floor

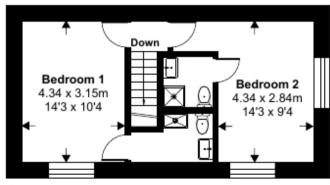


### **DYNNARGH - BARN ANNEXE**

With its own separate access from the road and private gardens, the barn has been run for some time as a successful holiday let. It provides bright and spacious open plan accommodation at ground floor with two double bedrooms with en-suites at first floor.



**Dynnargh Ground Floor** 



**Dynnargh First Floor** 











### **LOCATION**

Middle Cadwin Farm is tucked away at the heart of a small rural hamlet from which the property takes it name. Whilst relishing a peaceful countryside setting, the property is easily accessible being just 1.7 miles off the county's main arterial route, the A30. Close to hand are the varied amenities of Lanivet, which should cater for most daily requirements and include a primary school, convenience store, Post Office, church and public house. From Lanivet, a regular bus service provides access to the many shopping, schooling, health, leisure and commercial facilities that can be found within the historic former county town of Bodmin, 3 miles away. The A30 affords easy access throughout the county and means that major towns including Truro, Launceston, St Austell and Wadebridge are all within a half hour drive. The rugged beauty of the north Cornish coast along with its beaches at Padstow, Mawgan Porth and Newguay are within 18 miles, whilst the picturesque south coast and ports that include Fowey, Pentewan and Mevagissey are all within similar distance on the south coast. Between the latter two are the stunning Lost Gardens of Heligan, a hugely popular tourist attraction in the area.

#### **VIEWING**

Strictly by appointment with the sole selling agent Lodge & Thomas. Tel: 01872 272722 Email: property@lodgeandthomas.co.uk. Please note the barn annexe can only be viewed when it is not let, and change over days are Fridays.

### **DIRECTIONS**

From the Cornwall Services roundabout on the A30 take the exit signposted Ruthernbridge, Withiel and Tremore. Then take the 2<sup>nd</sup> left signposted Tremore and Ruthernbridge. Follow the road so far as the recycling centre immediately after which turn left. The property for sale will be found just over ½ a mile along on the right hand side.

what3words///rave.passions.dices



This plan contains OS data. This information is subject to © Crown copyright and is reproduced with the permission of Land Registry. © Crown copyright and database right 2024 Ordnance Survey Licence No. 100004284.



01872 272722

58 Lemon Street Truro Cornwall TR1 2PY property@lodgeandthomas.co.uk lodgeandthomas.co.uk

Chartered Surveyors
Estate Agents
Valuers
Auctioneers

LODGE & THOMAS

ESTABLISHED 1892