



St Alban's Villa, Beechmore Road, Battersea, SW11

A stunning and architecturally designed five bedroom family home, with a garden and offstreet parking and situated moments away from the wonderful open space of Battersea Park.

This exceptional property occupies the corner position and comprises excellent entertaining rooms and bedroom accommodation throughout and finished to the finest design specification.

Approached through the gated front garden, the ground floor has a large reception room with high ceilings, bay windows, doors to the paved garden and an impressive fireplace. There is a large dining area leading to a modern bespoke kitchen with a skylight and doors opening directly to the private gated off street parking.

The principal bedroom suite is set on the top floor with a sensational bathroom, with a roll top bath, walkin shower, double sink and WC. There are a further four bedrooms and four bathrooms (three are en-suite) as well as a guest WC. There is also a large home office which conveniently and easily convert to a bedroom.

The lower ground floor comprises of a family tv room, a single bedroom and shower room and also a separate large laundry with Miele appliances and extra fridge freezer space.

The private paved garden at the side of the house has a large seating area accessible directly from the dining room, perfect for summer entertaining.

Other features the house offers are excellent storage, plantation shutters, hard wood floors, water softener and an alarm as well as the finest design materials used throughout.

St Alban's Villa would make a fabulous family home and close to the sought after schools such in the local area. It is moments away from the 200 acre parkland of Battersea Park as well as being close to the amenities of Chelsea across the river or the new Power Station Development and its array of shops bars and the Northern line tube.











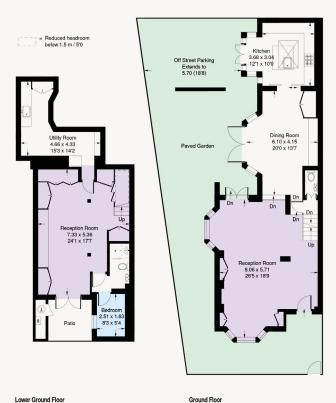




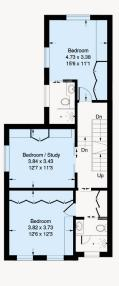
Beechmore Road, SW11

Approx. Gross Internal Area 262.2 sq m / 2822 sq ft









First Floor

Whilst every attempt has been made to ensure the accuracy of the floor plan, measurements are approximate and not to scale. No guarantee is given on the total square footage of the property quoted on the plan. Figures given are for guidance. Plan is for illustration purposes only, not to be used for valuations.

Certificate number 8418-7026-2010-4381-3996

Property type: End-terrace house

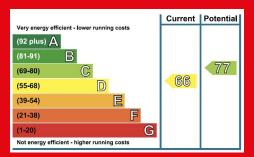
Total floor area: 262 square metres



Local Authority: Wandsworth

Council Tax Band:

Guide Price: Available Upon Request Viewing: Strictly by appointment with SW Residential







07850799683 caterina@swresidential.co.uk www.swresidential.co.uk

SW Residential, 3rd Floor, 193-195 Brompton Road, Knightsbridge, London, SW3 1LZ



SW Residential, their clients and any joint agents give notice that: 1: They are not authorised to make or give any representations or warranties in relation to the property either here or elsewhere, either on their own behalf or on behalf of their client or otherwise. They assume no responsibility for any statement that may be made

These particulars do not form part of any offer or contract and must not be relied upon as statements or representations of fact. 2: Any areas, measurements or distances are approximate. The text, photographs and plans are for guidance only and

It should not be assumed that the property has all necessary planning, building regulation or other consents and Savills have not tested any services, equipment or facilities. Purchasers must satisfy themselves by inspection or otherwise.