



Woodside Cottage Warford Hall Drive, Alderley Edge - SK9 7TR £970,000









## Woodside Cottage Warford Hall Drive

Alderley Edge, Cheshire

A wonderful four bedroom family home providing flexible open plan living accommodation, well-balanced bedrooms and two modern bathrooms, occupying an idyllic rural position in a desirable location only five minutes drive to Alderley Edge village.


Council Tax band: F

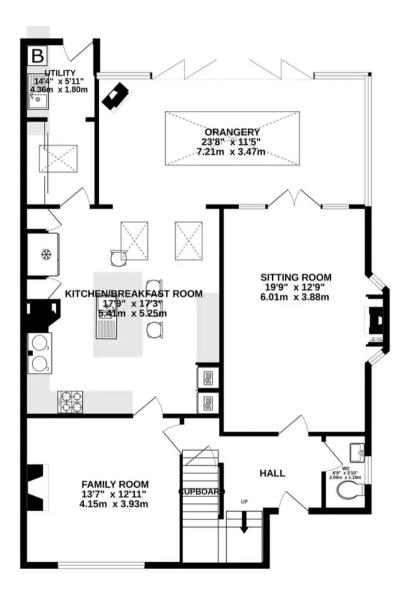
Tenure: Freehold

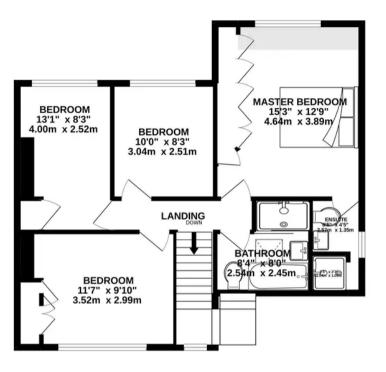
EPC Energy Efficiency Rating: D

**EPC Environmental Impact Rating: E** 

- Delightful rural position at the end of a long private road
- Attractive four bedroom semi-detached house
- Spacious and beautifully refurbished accommodation
- Minutes from Alderley, Knutsford & Wilmslow
- Stunning open views to the front and rear
- Landscaped terrace garden with garden office
- Oak frame garage and car barn, and ample driveway
- 'Siematic' fitted kitchen breakfast room open to rear facing orangery







## TOTAL FLOOR AREA: 1928 sq.ft. (179.1 sq.m.) approx.



## Stuart Rushton & Company

Stuart Rushton & Co, 35 King Street - WA16 6DW

01565 757000

enquiries@srushton.co.uk

www.srushton.co.uk



We are not authorised to make or give any representations or warranties in relation to the property either here or elsewhere. We assume no responsibility for any statement that may be made in these particulars, and they do not form part of any offer or contract and must not be relied upon as statements or representation of fact. Any areas, measurements or distances are approximate. The text, photographs and plans are for guidance only. Importantly, it should not be assumed that the property has all necessary planning, building regulations or other consents and we have not tested any services, equipment or facilities. Purchasers must satisfy themselves by inspection or otherwise.