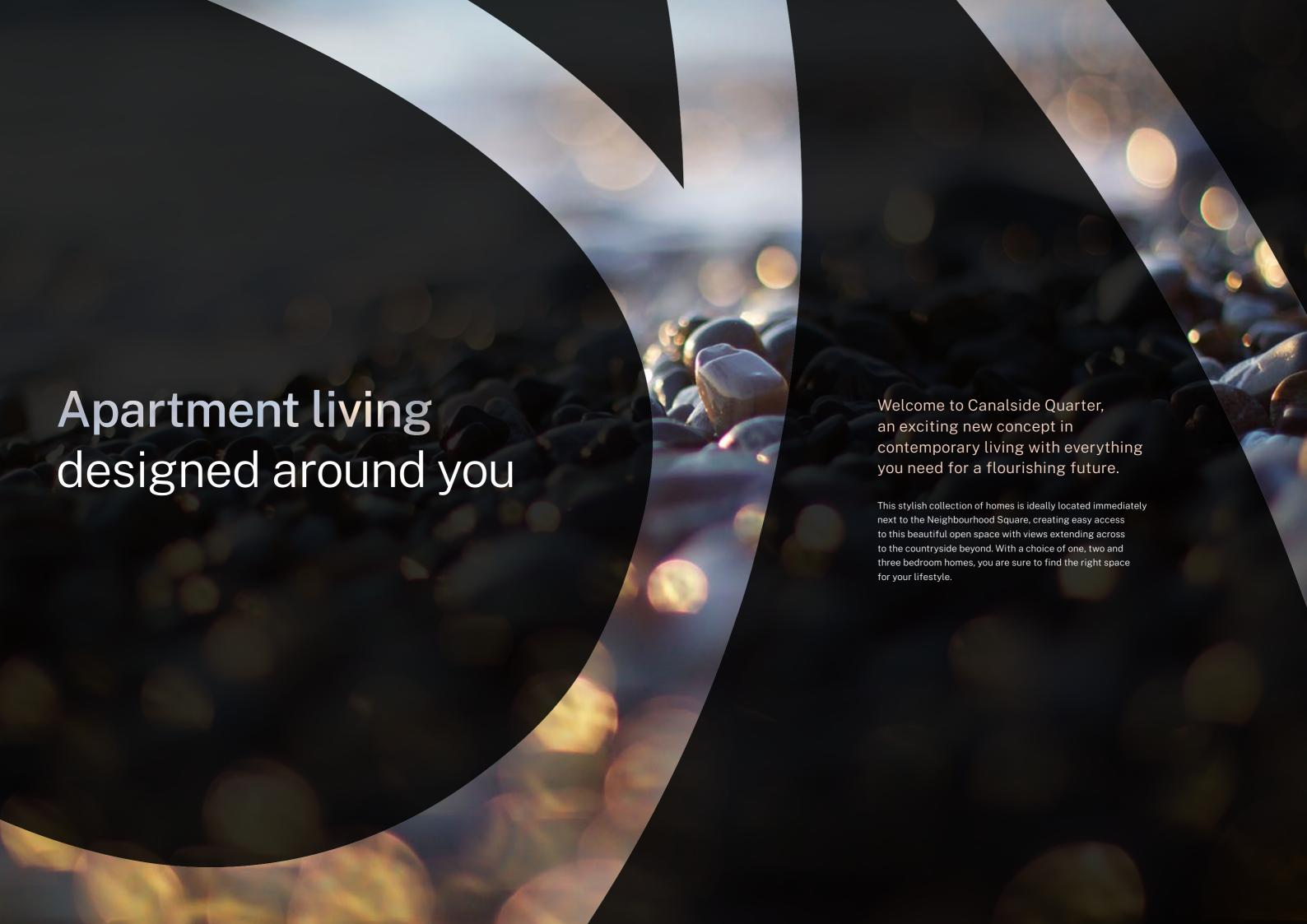


The Penrose & The Brenner

An exquisite collection of 1, 2 and 3 bedroom apartments





Designed for your lifestyle

Every aspect of contemporary living has been carefully considered in the creation of the homes at Canalside Quarter.

Internal layouts offer a welcoming sense of flow and that all-important flexibility, so you can tailor your home to suit your lifestyle, with room for working, relaxing, spending time with friends and family, or to indulge hobbies and interests.

The thoughtful design ensures that all the balconies face into the Neighbourhood Square, giving each home a view of the central green space.





Specification

Flooded with natural light, luxuriously appointed, and expertly finished, these apartments are the perfect backdrop to your life. Enjoy a sleek and stylish fitted kitchen, modern bathroom, and the convenience of a more sustainable home.

Kitchen

- Matt finish handleless units with soft close to doors and drawers
- Caesarstone worktop with matching upstand and splashback behind hob (where applicable)
- AEG induction hob
- · AEG integrated single oven
- AEG integrated microwave
- · Zanussi integrated dishwasher
- · Zanussi integrated fridge/freezer
- Zanussi integrated cooker hood or ceiling hood where hob on peninsula
- Stainless steel under-mounted sink with contemporary brushed steel mixer tap
- · LED feature lighting to wall units
- Zanussi washer/dryer (freestanding in hallway cupboard)

Kitchen designs and layouts vary; please speak to our Sales Executives for further information

En-suites

- · Low profile shower tray with glass shower door
- · Framed feature mirror with shelf to match vanity tops
- Large format wall and floor tiles
- · Heated chrome towel rail

Bathroom

- · Bath with shower over and glass screen
- · Feature framed mirror with shelf
- Bath panel to match vanity tops
- · Large format wall and floor tiles
- · Heated chrome towel rail

Decorative Finishes

- Painted front entrance door with multi-point locking system
- High efficiency double glazed aluminium timber composite windows
- White painted flush internal doors with contemporary dual finish ironmongery
- Built-in mirrored wardrobe with sliding doors to principal bedroom
- · Square cut skirting and architrave
- · Walls painted in white emulsion
- · Smooth ceilings in white emulsion

Floor Finishes

- Amtico flooring to entrance hall and kitchen/dining/living area
- · Carpet to bedrooms
- · Large format tiles to bathroom and en-suite

Heating and Water

- · Underfloor heating throughout each apartment
- · Heated chrome towel rails to bathroom and en-suite
- · Heating via communal air source heat pump
- Mechanical Ventilation with Heat Recovery (MVHR)

Electrical

- Downlights to entrance hall, kitchen/dining/living area, bathroom and en-suite
- Pendant fittings to all bedrooms
- · Shaver sockets to bathroom and en-suite
- · TV, BT and data points to selected locations
- BT and Hyperoptic fibre connection to all properties for customer's choice of broadband provider
- · Pre-wired for customer's own Sky Q connection
- Video entry system to every apartment, linked to main entrance door
- · External lighting to balcony/terrace
- · Hard-wired smoke and heat detectors
- · Sprinkler system to all apartments
- Spur for customer's own installation of security alarm panel

External Finishes

Porcelain tiles to balcony/terrace

Communal Areas

- · Fob controlled access system to entrance lobby
- · Lift access to all floors
- Cycle and bin storage space
- Letterboxes provided for all apartments within communal entrance lobby

Parking

- Unallocated underground parking spaces available at an additional cost (speak to our Sales Executives for further information)
- · Electric car charging points available

Construction


- Exterior treatments are a combination of buff/red/grey/ brown facing bricks with metal/wood effect cladding and red/grey roof tiles
- uPVC/aluminium rain-water goods
- PV panels

General

- 10 year NHBC warranty
- · 999 year lease
- A service charge will be payable for the maintenance of the shared facilities and communal areas

A Management Company has been formed at Canalside Quarter and will be responsible for the management and maintenance of the shared services and communal areas of the development. This includes the internal commons parts of the apartment blocks, green open spaces, play areas, un-adopted estate roads and footpaths. All homeowners will automatically be made members of the Management Company when they purchase a home at Canalside Quarter.

A managing agent has been appointed on behalf of the Management Company and will take on the day to day management and maintenance responsibilities. All homeowners will be required to pay a contribution towards the maintenance of the development, which will be collected by the managing agent in the form of an annual service charge.





Siteplan at Canalside Quarter

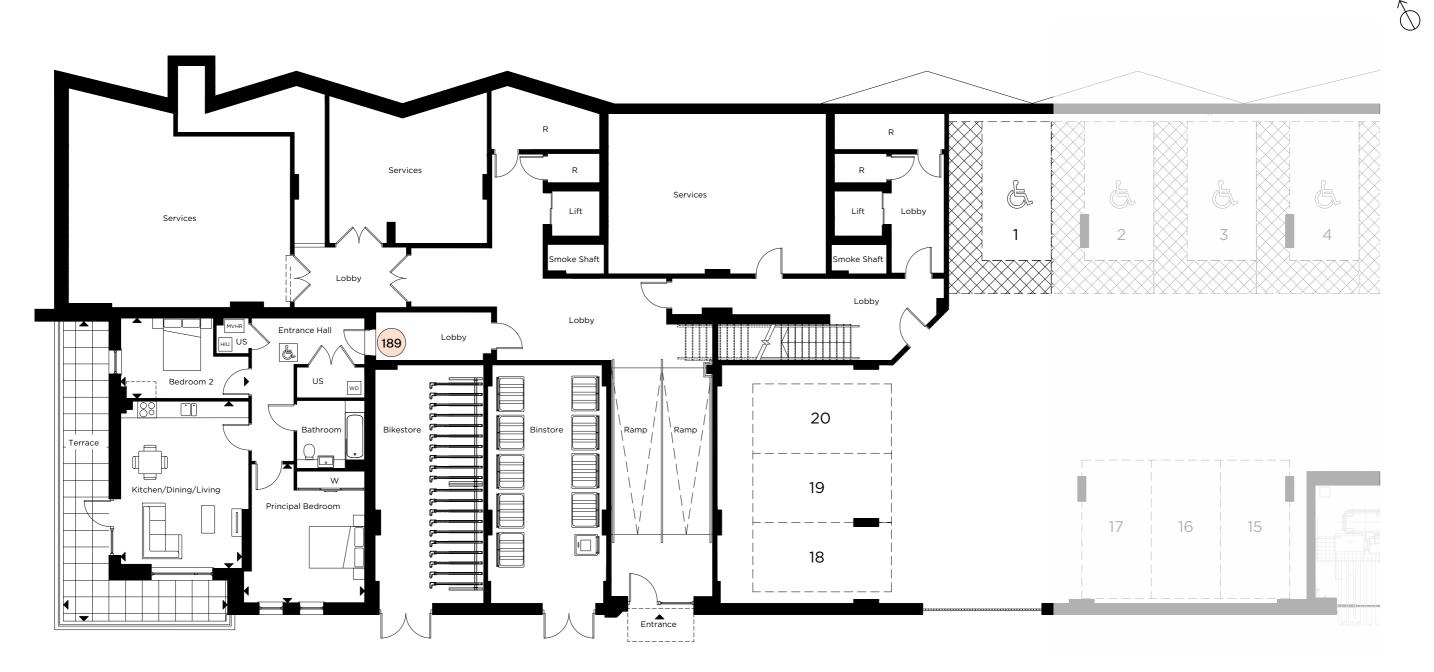




LOWER GROUND

189 – 2 BEDROOM APARTMEN	Т	
Kitchen/Dining/Living	4.65m x 6.00m	15'2" x 19'6"
Principal Bedroom	4.35m x 3.25m	14'2" x 10'6"
Bedroom 2	4.60m x 2.90m	15'0" x 9'5"
Terrace	10.85m x 5.95m	35'5" x 19'5"





GROUND FLOOR

190 – 2 BEDROOM APARTMENT		
Kitchen/Dining/Living	5.05m x 6.50m	16'6" x 21'3"
Principal Bedroom	4.15m x 4.75m	13'6" x 15'6"
Bedroom 2	2.80m x 3.55m	9'2" x 11'6"
101 O DEDDOOM ADADTMENT		

14'9" x 16'9"
9'2" x 16'2"
8'4" x 10'5"
8'7" x 9'5"

100 0 0 0 0 0 0 0 1 1 0 1 0 0 1 1 1 1 1	_	
192 – 2 BEDROOM APARTMENT		
Kitchen/Dining/Living	6.10m x 4.05m	20'0" x 13'3"
Principal Bedroom	5.55m x 3.75m	18'2" x 12'3"
Bedroom 2	2.85m x 4.05m	9'4" x 13'3"

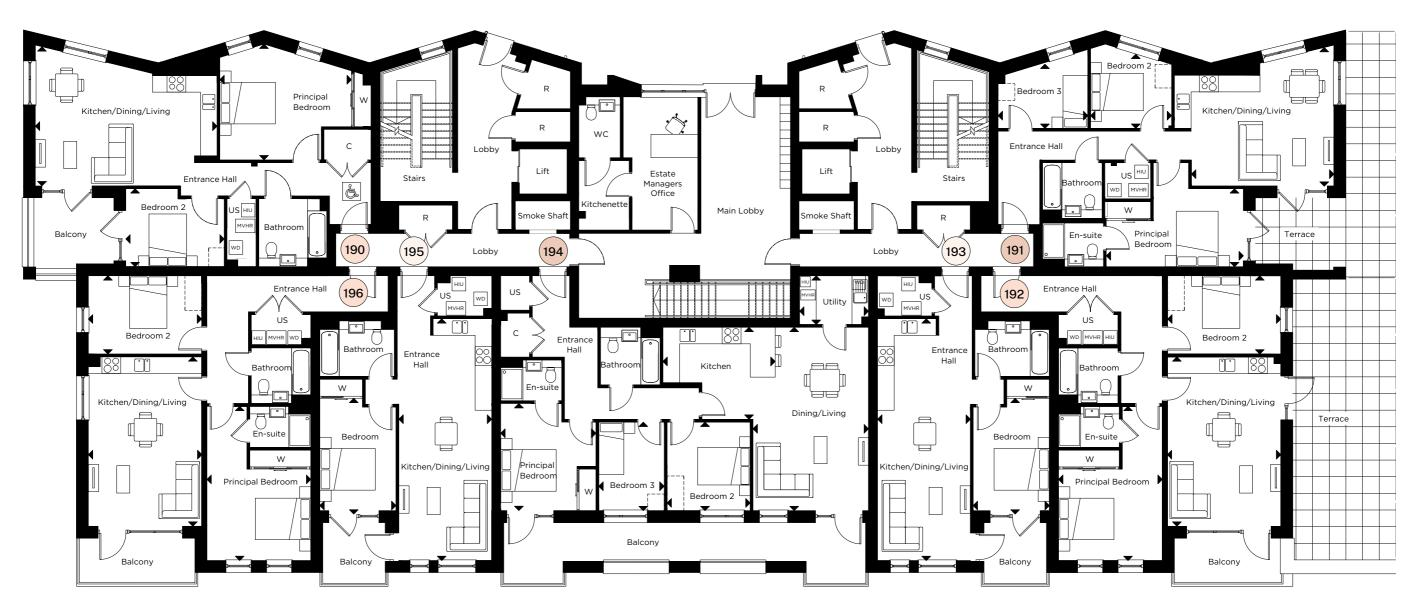
193 – 1 BEDROOM APARTMENT		
Kitchen/Dining/Living	8.70m x 3.50m	28'6" x 11'5"
Bedroom	4.05m x 2.75m	13'3" x 9'0"
194 – 3 BEDROOM APARTMENT		
Kitchen	3.30m x 4.05m	10'8" x 13'3"
Dining/Living	6.60m x 4.15m	21'7" x 13'6"
Utility	1.75m x 2.45m	5'7" x 8'0"
Principal Bedroom	3.85m x 3.40m	12'6" x 11'2"
Bedroom 2	3.20m x 3.00m	10'5" x 7'7"
Bedroom 3	3.20m x 2.35m	10'5" x 9'8"

Kitchen/Dining/Living	8.70m x 3.50m	28'6" x 11'5"
Bedroom	4.05m x 2.75m	13'3" x 9'0"
196 - 2 BEDROOM APARTMENT	-	
196 – 2 BEDROOM APARTMENT Kitchen/Dining/Living	6.10m x 4.05m	20'0" x 13'3"
196 - 2 BEDROOM APARTMENT Kitchen/Dining/Living Principal Bedroom		20'0" x 13'3" 18'2" x 12'3"









FIRST FLOOR

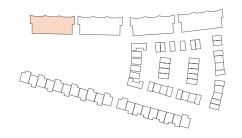
197 – 3 BEDROOM APARTMENT		
Kitchen/Dining/Living	4.55m x 5.15m	14'9" x 16'9"
Principal Bedroom	2.80m x 4.95m	9'2" x 16'2"
Bedroom 2	2.55m x 3.20m	8'4" x 10'5"
Bedroom 3	2.65m x 2.90m	8'7" x 9'5"

198-3 BEDROOM APARTMENT		
Kitchen/Dining/Living	4.55m x 5.15m	14'9" x 16'9"
Principal Bedroom	2.80m x 4.95m	9'2" x 16'2"
Bedroom 2	2.55m x 3.20m	8'4" x 10'5"
Bedroom 3	2.65m x 2.90m	8'7" x 9'5"

199-2 BEDROOM APARTME	ENT	
Kitchen/Dining/Living	6.10m x 4.05m	20'0" x 13'3"
Principal Bedroom	5.55m x 3.75m	18'2" x 12'3"
Bedroom 2	2.85m x 4.05m	9'4" x 13'3"

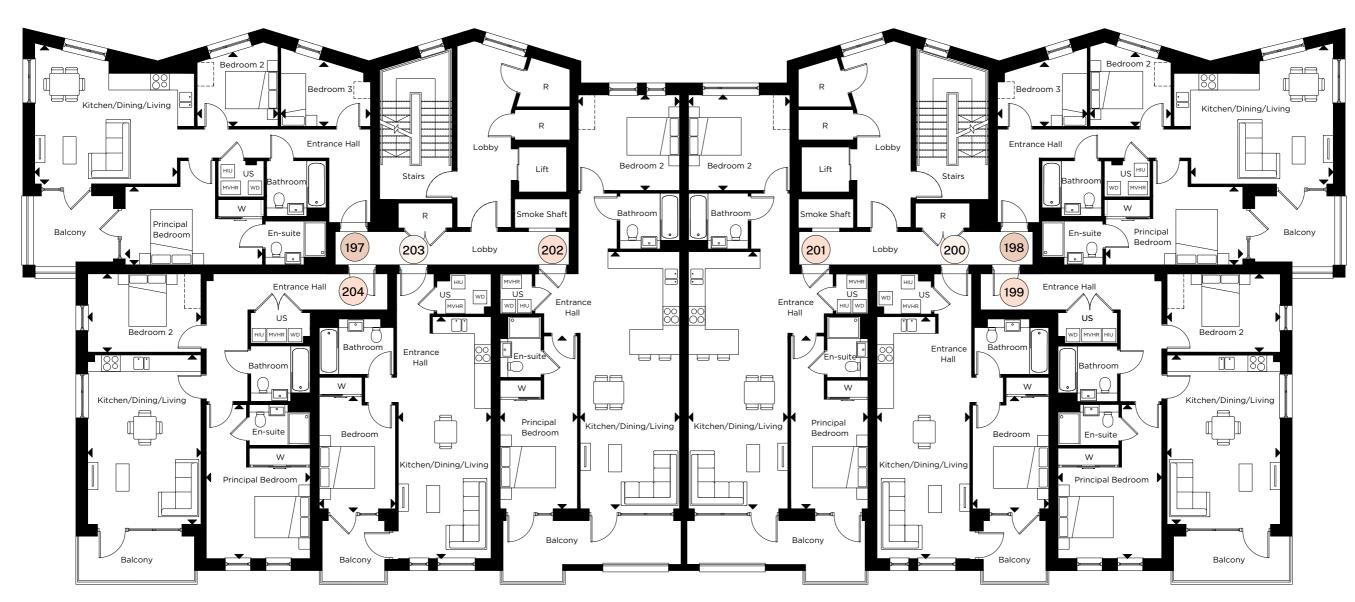
200 - 1 BEDROOM APARTMENT		
Kitchen/Dining/Living	8.70m x 3.50m	28'5" x 11'5"
Bedroom	4.05m x 2.75m	13'3" x 9'0"
201 – 2 BEDROOM APARTMENT		
Kitchen/Dining/Living	9.25xm x 3.55m	30'3" x 11'6"
Principal Bedroom	6.20m x 2.75m	20'3" x 9'0"
Bedroom 2	3.45m x 3.65m	11'3" x 11'10"
202 - 2 BEDROOM APARTMENT	•	
Kitchen/Dining/Living	9.25xm x 3.55m	30'3" x 11'6"
Principal Bedroom	6.20m x 2.75m	20'3" x 9'0"
Bedroom 2	3.45m x 3.65m	11'3" x 11'10"

8.70m x 3.50m	28'5" x 11'5"
	200 // 110
4.05m x 2.75m	13'3" x 9'0"
т	
6.10m x 4.05m	20'0" x 13'3"
5.55m x 3.75m	18'2" x 12'3"
2.85m x 4.05m	9'4" x 13'3"
	6.10m x 4.05m 5.55m x 3.75m









SECOND FLOOR

205 – 3 BEDROOM APARTMENT		
Kitchen/Dining/Living	4.55m x 5.15m	14'9" x 16'9"
Principal Bedroom	2.80m x 4.95m	9'2" x 16'2"
Bedroom 2	2.55m x 3.20m	8'4" x 10'5"
Bedroom 3	2.65m x 2.90m	8'7" x 9'5"
Deditorii	2.00111 \ 2.90111	01 833

206 – 3 BEDROOM APARTMENT		
Kitchen/Dining/Living	4.55m x 5.15m	14'9" x 16'9"
Principal Bedroom	2.80m x 4.95m	9'2" x 16'2"
Bedroom 2	2.55m x 3.20m	8'4" x 10'5"
Bedroom 3	2.65m x 2.90m	8'7" x 9'5"

207 – 2 BEDROOM APARTMENT		
Kitchen/Dining/Living	6.10m x 4.05m	20'0" x 13'3"
Principal Bedroom	5.55m x 3.75m	18'2" x 12'3"
Bedroom 2	2.85m x 4.05m	9'4" x 13'3"

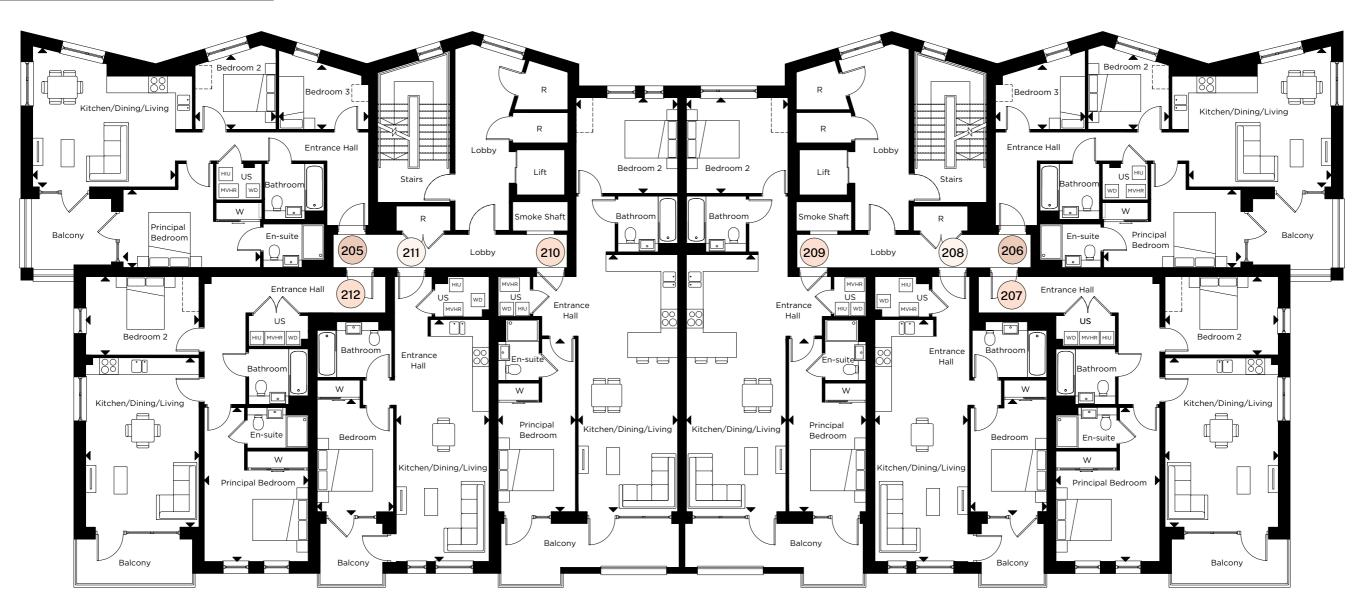
208 – 1 BEDROOM APARTME	N I	
Kitchen/Dining/Living	8.70m x 3.50m	28'5" x 11'5"
Bedroom	4.05m x 2.75m	13'3" x 9'0"
209-2 BEDROOM APARTME	NT	
Kitchen/Dining/Living	9.25xm x 3.55m	30'3" x 11'6"
Principal Bedroom	6.20m x 2.75m	20'3" x 9'0"
Bedroom 2	3.45m x 3.65m	11'3" x 11'10"
210 - 2 BEDROOM APARTME	NT	
Kitchen/Dining/Living	9.25xm x 3.55m	30'3" x 11'6"
Principal Bedroom	6.20m x 2.75m	20'3" x 9'0"
	3 45m x 3 65m	11'3" x 11'10"

211-1 BEDROOM APARTMEN	T	
Kitchen/Dining/Living	8.70m x 3.50m	28'5" x 11'5"
Bedroom	4.05m x 2.75m	13'3" x 9'0"
212 - 2 BEDROOM APARTMEN	NT	
Kitchen/Dining/Living	6.10m x 4.05m	20'0" x 13'3"
	6.10m x 4.05m 5.55m x 3.75m	20'0" x 13'3" 18'2" x 12'3"
Kitchen/Dining/Living Principal Bedroom Bedroom 2		









THIRD FLOOR

213 – 2 BEDROOM APARTMENT		
Kitchen/Dining/Living	5.05m x 5.75m	16'6" x 18'9"
Principal Bedroom	5.65m x 2.80m	18'5" x 2'2"
Bedroom 2	2.85m x 4.10m	9'4" x 13'5"
214 – 2 BEDROOM APARTMENT		

5.05m x 5.75m

5.65m x 2.80m

2.85m x 4.10m

16'6" x 18'9"

18'5" x 2'2"

9'4" x 13'5"

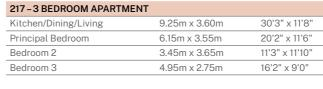
Kitchen/Dining/Living

Principal Bedroom

Bedroom 2

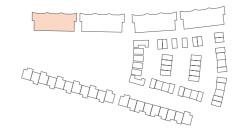
215 - 3 BEDROOM APARTM	ENT	
Kitchen/Dining/Living	5.60m x 7.95m	18'4" x 26'1"
Principal Bedroom	4.85m x 2.75m	15'9" x 9'0"
Bedroom 2	2.95m x 4.05m	9'7" x 13'3"
Bedroom 3	2.60m x 4.05m	8'5" x 13'3"
216 - 3 BEDROOM APARTM	ENT	
Kitchen/Dining/Living	9.25m x 3.60m	30'3" x 11'8"
Principal Bedroom	6.15m x 3.55m	20'2" x 11'6"
Bedroom 2	3.45m x 3.65m	11'3" x 11'10"
Podroom 2	4.0Em v 2.7Em	1610" v 010"

: 14 1		
	5.60m x 7.95m	18'4" x 26'1"
	4.85m x 2.75m	15'9" x 9'0"
	2.95m x 4.05m	9'7" x 13'3"
	2.60m x 4.05m	8'5" x 13'3"
NT		
	9.25m x 3.60m	30'3" x 11'8"
	6.15m x 3.55m	20'2" x 11'6"
	3.45m x 3.65m	11'3" x 11'10"
	4.95m x 2.75m	16'2" x 9'0"



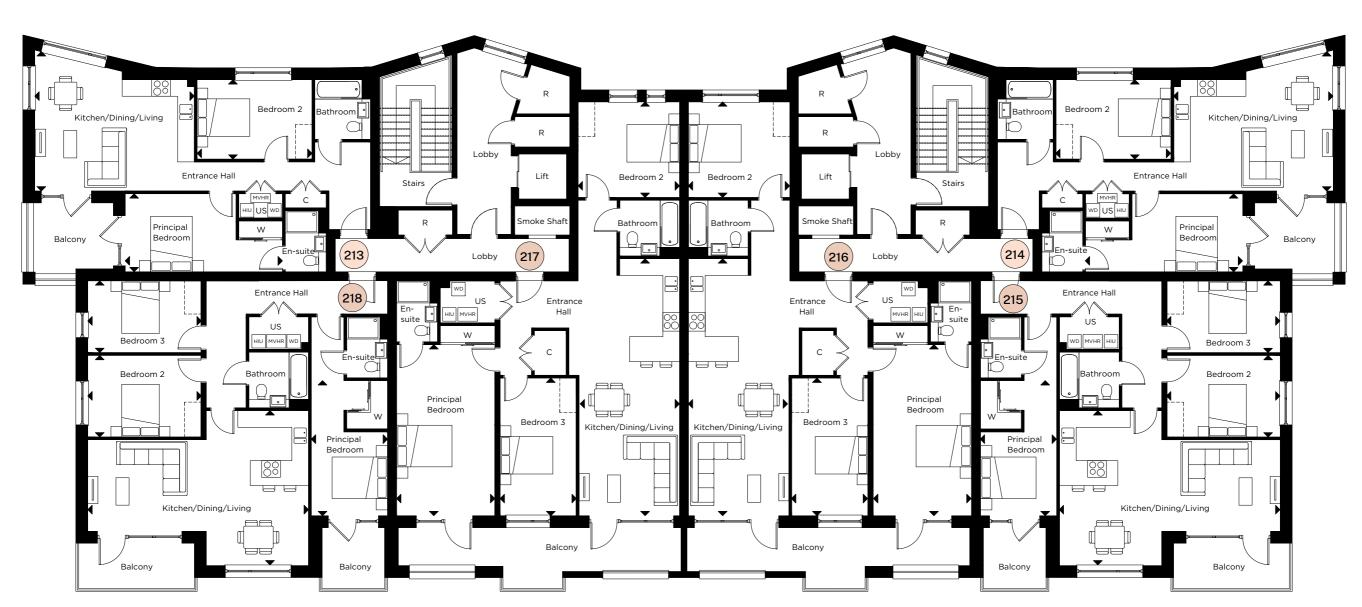
218 - 3 BEDROOM APARTME	NT	
Kitchen/Dining/Living	5.60m x 7.95m	18'4" x 26'1"
Principal Bedroom	4.85m x 2.75m	15'9" x 9'0"
Bedroom 2	2.95m x 4.05m	9'7" x 13'3"
Bedroom 3	2.60m x 4.05m	8'5" x 13'3"

1 BEDROOM





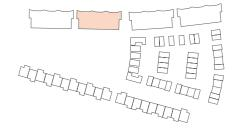






LOWER GROUND

219 – 2 BEDROOM APARTMENT		
Kitchen/Dining/Living	4.65m x 6.00m	15'2" x 19'6"
Principal Bedroom	4.35m x 3.25m	14'2" x 10'6"
Bedroom 2	4.60m x 2.90m	15'0" x 9'5"
Terrace	10.85m x 5.95m	35'5" x 19'5"





GROUND FLOOR

220 – 3 BEDROOM APARTMENT		
Kitchen/Dining/Living	4.55m x 5.15m	14'9" x 16'9"
Principal Bedroom	2.80m x 4.95m	9'2" x 16'2"
Bedroom 2	2.55m x 3.20m	8'4" x 10'5"
Bedroom 3	2.65m x 2.90m	8'7" x 9'5"

221-2 BEDROOM APARTMENT		
Kitchen/Dining/Living	5.05m x 6.50m	16'6" x 21'3"
Principal Bedroom	4.15m x 4.75m	13'6" x 15'6"
Bedroom 2	2.80m x 3.55m	9'2" x 11'6"

222-2 BEDROOM APARTMENT		
Kitchen/Dining/Living	6.10m x 4.05m	20'0" x 13'3"
Principal Bedroom	5.55m x 3.75m	18'2" x 12'3"
Bedroom 2	2.85m x 4.05m	9'4" x 13'3"

223 – 1 BEDROOM APARTMENT		
Kitchen/Dining/Living	8.70m x 3.50m	28'6" x 11'5"
Bedroom	4.05m x 2.75m	13'3" x 9'0"
224-3 BEDROOM APARTMENT		
Kitchen	3.30m x 4.05m	10'8" x 13'3"
Kitchen Dining/Living	3.30m x 4.05m 6.60m x 4.15m	10'8" x 13'3" 21'7" x 13'6"
Dining/Living	6.60m x 4.15m	21'7" x 13'6"

3.20m x 2.35m

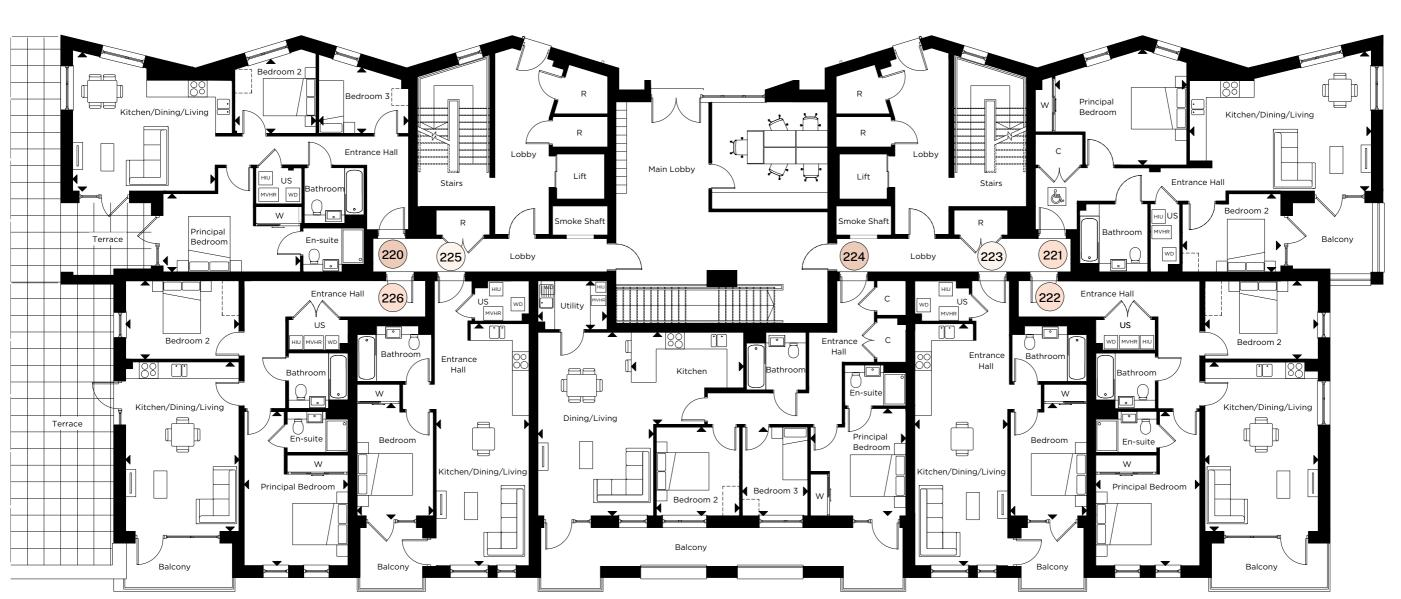
10'5" x 9'8"

Bedroom 3

Kitchen/Dining/Living	8.70m x 3.50m	28'6" x 11'5"
Bedroom	4.05m x 2.75m	13'3" x 9'0"
226 - 2 BEDROOM APARTM	IENT	
	6.10m x 4.05m	20'0" x 13'3"
226 – 2 BEDROOM APARTM Kitchen/Dining/Living Principal Bedroom		20'0" x 13'3" 18'2" x 12'3"









FIRST FLOOR

4.55m x 5.15m	14'9" x 16'9"
2.80m x 4.95m	9'2" x 16'2"
2.55m x 3.20m	8'4" x 10'5"
2.65m x 2.90m	8'7" x 9'5"
	2.80m x 4.95m 2.55m x 3.20m

228-3 BEDROOM APARTMENT		
Kitchen/Dining/Living	4.55m x 5.15m	14'9" x 16'9"
Principal Bedroom	2.80m x 4.95m	9'2" x 16'2"
Bedroom 2	2.55m x 3.20m	8'4" x 10'5"
Bedroom 3	2.65m x 2.90m	8'7" x 9'5"

229-2 BEDROOM APARTME	ENT	
Kitchen/Dining/Living	6.10m x 4.05m	20'0" x 13'3"
Principal Bedroom	5.55m x 3.75m	18'2" x 12'3"
Bedroom 2	2.85m x 4.05m	9'4" x 13'3"

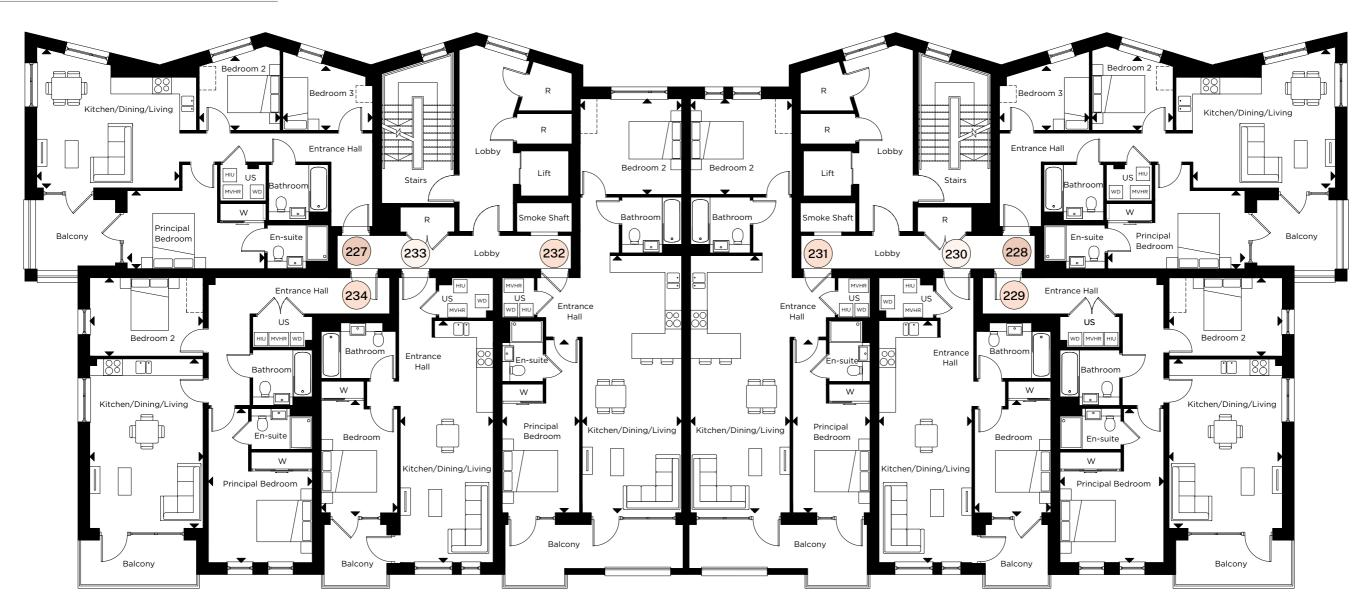
230 - 1 BEDROOM APARTMI	ENT	
Kitchen/Dining/Living	8.70m x 3.50m	28'5" x 11'5"
Bedroom	4.05m x 2.75m	13'3" x 9'0"
231-2 BEDROOM APARTMI	ENT	
Kitchen/Dining/Living	9.25xm x 3.55m	30'3" x 11'6"
Principal Bedroom	6.20m x 2.75m	20'3" x 9'0"
Bedroom 2	3.45m x 3.65m	11'3" x 11'10"
232-2 BEDROOM APARTM	ENT	
Kitchen/Dining/Living	9.25xm x 3.55m	30'3" x 11'6"
Principal Bedroom	6.20m x 2.75m	20'3" x 9'0"
Bedroom 2	3.45m x 3.65m	11'3" x 11'10"

233-1 BEDROOM APARTM	ENT	
Kitchen/Dining/Living	8.70m x 3.50m	28'5" x 11'5"
Bedroom	4.05m x 2.75m	13'3" x 9'0"
234-2 BEDROOM APARTM	IENT	
Kitchen/Dining/Living	6.10m x 4.05m	20'0" x 13'3"
Principal Bedroom	5.55m x 3.75m	18'2" x 12'3"
Bedroom 2	2.85m x 4.05m	9'4" x 13'3"
	2.00111 X 4.00111	0 1 1 10 0









SECOND FLOOR

235 – 3 BEDROOM APARTMENT	Г	
Kitchen/Dining/Living	4.55m x 5.15m	14'9" x 16'9"
Principal Bedroom	2.80m x 4.95m	9'2" x 16'2"
Bedroom 2	2.55m x 3.20m	8'4" x 10'5"
Bedroom 3	2.65m x 2.90m	8'7" x 9'5"

236-3 BEDROOM APARTMENT		
Kitchen/Dining/Living	4.55m x 5.15m	14'9" x 16'9"
Principal Bedroom	2.80m x 4.95m	9'2" x 16'2"
Bedroom 2	2.55m x 3.20m	8'4" x 10'5"
Bedroom 3	2.65m x 2.90m	8'7" x 9'5"

237 – 2 BEDROOM APARTMENT		
Kitchen/Dining/Living	6.10m x 4.05m	20'0" x 13'3"
Principal Bedroom	5.55m x 3.75m	18'2" x 12'3"
Bedroom 2	2.85m x 4.05m	9'4" x 13'3"

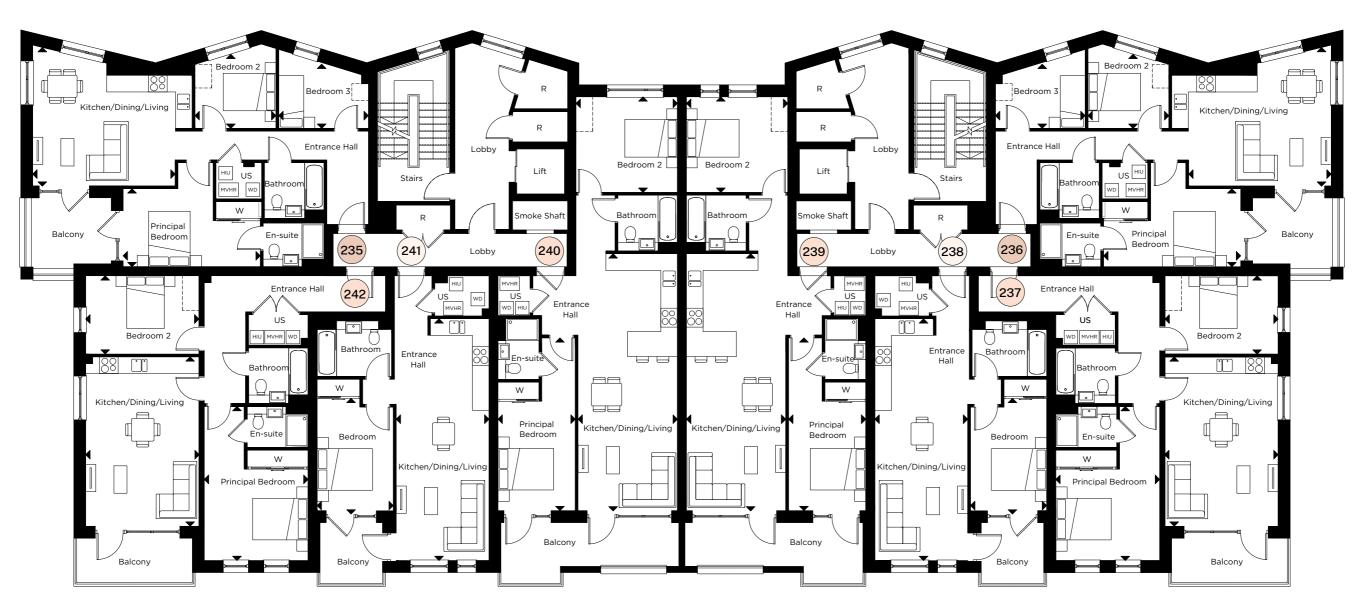
238 – 1 BEDROOM APARTME	NT	
Kitchen/Dining/Living	8.70m x 3.50m	28'5" x 11'5"
Bedroom	4.05m x 2.75m	13'3" x 9'0"
239 - 2 BEDROOM APARTME	ENT	
Kitchen/Dining/Living	9.25xm x 3.55m	30'3" x 11'6"
Principal Bedroom	6.20m x 2.75m	20'3" x 9'0"
Bedroom 2	3.45m x 3.65m	11'3" x 11'10"
240 - 2 BEDROOM APARTME	ENT	
Kitchen/Dining/Living	9.25xm x 3.55m	30'3" x 11'6"
Principal Bedroom	6.20m x 2.75m	20'3" x 9'0"
Bedroom 2	3 45m x 3 65m	11'3" x 11'10"

241-1 BEDROOM APARTMEN	NT	
Kitchen/Dining/Living	8.70m x 3.50m	28'5" x 11'5"
Bedroom	4.05m x 2.75m	13'3" x 9'0"
242 - 2 BEDROOM APARTME	NT	
242 – 2 BEDROOM APARTME Kitchen/Dining/Living	NT 6.10m x 4.05m	20'0" x 13'3"
		20'0" x 13'3" 18'2" x 12'3"









THIRD FLOOR

243-2 BEDROOM APARTMENT		
Kitchen/Dining/Living	5.05m x 5.75m	16'6" x 18'9"
Principal Bedroom	5.65m x 2.80m	18'5" x 2'2"
Bedroom 2	2.85m x 4.10m	9'4" x 13'5"
244 – 2 BEDROOM APARTMENT		

5.05m x 5.75m

5.65m x 2.80m

2.85m x 4.10m

16'6" x 18'9"

18'5" x 2'2"

9'4" x 13'5"

Kitchen/Dining/Living

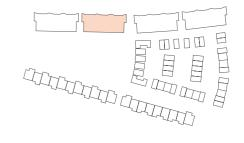
Principal Bedroom

Bedroom 2

245 – 3 BEDROOM APARTMENT		
Kitchen/Dining/Living	5.60m x 7.95m	18'4" x 26'1"
Principal Bedroom	4.85m x 2.75m	15'9" x 9'0"
Bedroom 2	2.95m x 4.05m	9'7" x 13'3"
Bedroom 3	2.60m x 4.05m	8'5" x 13'3"
246 - 3 BEDROOM APARTMENT		
Kitchen/Dining/Living	9.25m x 3.60m	30'3" x 11'8"
Principal Bedroom	6.15m x 3.55m	20'2" x 11'6"
Bedroom 2	3.45m x 3.65m	11'3" x 11'10"
Bedroom 3	4.95m x 2.75m	16'2" x 9'0"

247 - 3 BEDROOM APARTMEI	NT	
Kitchen/Dining/Living	9.25m x 3.60m	30'3" x 11'8"
Principal Bedroom	6.15m x 3.55m	20'2" x 11'6"
Bedroom 2	3.45m x 3.65m	11'3" x 11'10"
Bedroom 3	4.95m x 2.75m	16'2" x 9'0"

248 - 3 BEDROOM APARTM	ENT	
Kitchen/Dining/Living	5.60m x 7.95m	18'4" x 26'1"
Principal Bedroom	4.85m x 2.75m	15'9" x 9'0"
Bedroom 2	2.95m x 4.05m	9'7" x 13'3"
Bedroom 3	2.60m x 4.05m	8'5" x 13'3"

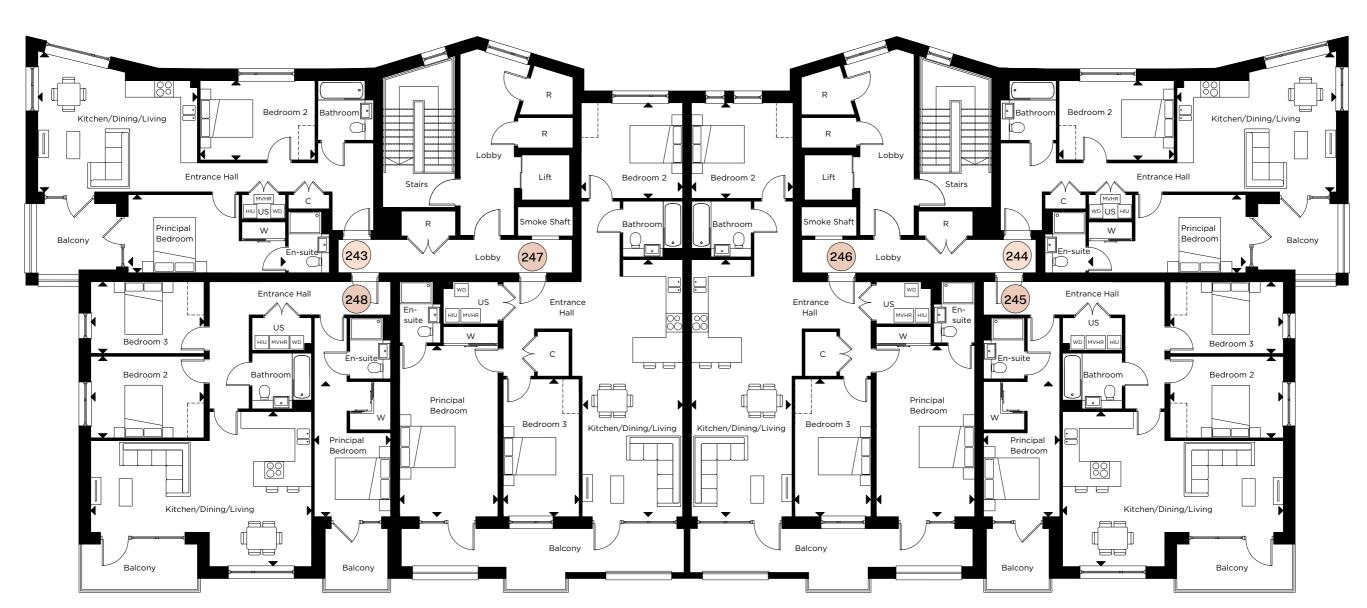














Creating exceptional places to live

Hill is an award-winning housebuilder and one of the leading developers in London, the home counties, and the South.

In its 25th year, this family-owned and operated company has grown to establish itself as the UK's second-largest privately-owned housebuilder, with an impressive and diverse portfolio of projects ranging from landmark, mixeduse regenerations, and inner-city apartment developments to homes in rural communities.

Employing over 800 staff, the company operates from six strategically located regional offices, with its head office based in Waltham Abbey, Essex.

Hill anticipates completing over 3,000 homes by the close of its current financial year and has a controlled land bank with planning consent for over 8,500 units. Around half of its portfolio is in joint ventures to deliver a range of mixed-tenure developments, reflecting Hill's commitment to partnerships with government, local authorities, housing associations, and private clients.

Since the company was founded in 1999, Hill has won over 500 industry awards, including the esteemed titles of WhatHouse? Housebuilder of the Year in 2015, 2020, and most recently in 2023, when it also won the Best Large Housebuilder accolade in its first year entering the category. Other awards won in 2023 range from WhatHouse? AwardsBest Development and Best Exterior Design, to Best Family Home at the Evening Standard New Homes Awards.

In addition, Hill, a registered New Homes Quality Board (NHQB) developer, proudly adopts the new industry code of practice, demonstrating its dedication to delivering the highest quality homes and exceptional customer service. This commitment has earned Hill the coveted 5-star status in the Home Builders Federation's annual Customer Satisfaction Survey for the past seven years.

The Hill Group is donating 200 fully equipped modular homes to local authorities and homeless charities as part of a £15 million pledge through its Foundation 200 programme, launched in 2019 to mark Hill's 20th anniversary.













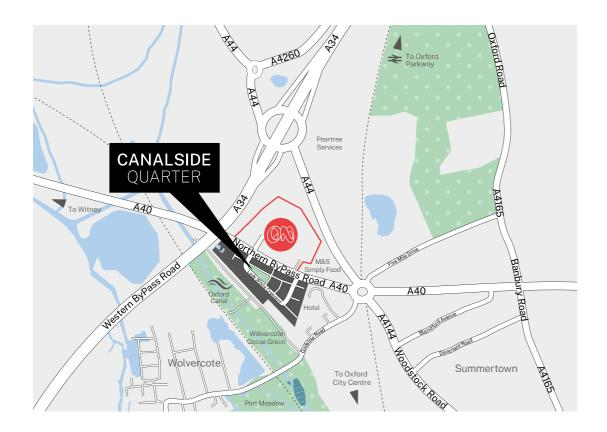








How to find us



Canalside Quarter Sales Suite 61 Lady White Crescent, Oxford Oxfordshire OX2 8QF

01865 950199 canalsidequarter@hill.co.uk

canalsidequarter.co.uk







This brochure, and the description and measurements herein, do not form any part of a contract. Whilst every effort has been made to ensure accuracy, this cannot always be guaranteed. Site layouts, and specifications are taken from drawings which were correct at the time of print. The information and imagery contained in this brochure is for guidance purposes only and does not constitute a contract, part of contract or warranty. Images of Canalside Quarter properties are computer generated and the landscaping may have been enhanced. Details correct at time of going to print.





