



- MODERN SEMI DETACHED FAMILY HOME
- NO ONWARD CHAIN
- RECEPTION HALL, UTILITY, CLOAKROOM
- STUDY/BEDROOM FOUR
- THREE BEDROOMS (ONE EN-SUITE)
- SITTING ROOM, KITCHEN DINER
- PARKING, INTEGRAL GARAGE
- ENCLOSED LAWNED GARDEN TO REAR
- UPVC DOUBLE GLAZING GAS CENTRAL HEATING

Juniper Drive, Dawlish, EX7 0GL

£360,000

A beautifully presented three bedroom semi-detached town house with accommodation briefly comprising; reception hall, cloakroom, utility, three bedrooms (master with en-suite), family bathroom, sitting room, kitchen diner, study/bedroom, integral garage, driveway parking, garden, uPVC double glazing and gas central heating. **NO ONWARD CHAIN**.





Property Description

Obscure glazed composite front door with matching side window into...

RECEPTION HALL

With stairs rising to first floor and doors to ground floor rooms. Radiator, power points, useful under stairs storage cupboard with light and hanging rail. Additional floor-to-ceiling cupboard. Door giving access into **INTEGRAL GARAGE.**

Please note: There are porcelain tiles throughout ground floor..

INTEGRAL GARAGE

With metal up and over door, power and light.

CLOAKROOM

With porcelain tiles, modern white suite comprising close coupled WC, wall mounted wash hand basin with tiled splash back, radiator.

UTILITY ROOM

With high gloss base units, roll top work surface over, inset stainless steel sink drainer, space and plumbing for washing machine, space for tumble dryer, radiator, power points, porcelain tiles. Door gives access through to garage.

FIRST FLOOR LANDING


uPVC double glazed window to side, power points, radiator.

LIVING ROOM

uPVC double glazed windows and door opening to Juliet balcony to the front enjoying a pleasant open outlook. Radiator, power points, television aerial connection point, telephone socket.

STUDY/BEDROOM

uPVC double glazed window to front, radiator, power points.











KITCHEN/DINER

With uPVC double glazed window to rear and uPVC double glazed double doors opening to rear garden. Range of high gloss wall and base units with roll top work surface over, inset one and a half bowl stainless steel sink drainer, eye level electric oven, four ring electric hob with extractor canopy above, wall mounted gas boiler in matching cupboard, integrated fridge and freezer, integrated dishwasher, power points, radiator, space for dining table, ceiling spotlights.

SECOND FLOOR LANDING

uPVC double glazed window to side aspect. Loft access hatch. Useful over-stairs storage cupboard, additional floor-to-ceiling cupboard.

BEDROOM ONE

uPVC double glazed window to front, radiator, power points, television aerial connection point. Door to...

EN-SUITE

Modern white suite comprising close coupled WC, wall mounted wash hand basin, towel rail, walk-in shower enclosure with sliding glazed door, mains fed shower including rainwater head, tiled splash backs, extractor fan, ceiling spotlights.

BEDROOM TWO

uPVC double glazed window to rear, radiator, power points.

BEDROOM THREE

uPVC double glazed window to rear, radiator, power points. (currently used as dressing room)

FAMILY BATHROOM

Obscure uPVC double glazed window to front, modern white suite comprising close coupled WC, wall mounted wash hand basin, panelled bath with glazed screen, wall mounted mains fed shower with tiled splash backs and chrome ladder heated towel rail, shaver socket. Ground Floor 42.2 sq.m. (454 sq.ft.) approx.

1st Floor 42.2 sq.m. (454 sq.ft.) approx.

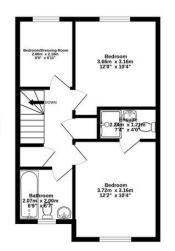
2nd Floor 42.2 sq.m. (454 sq.ft.) approx.



TOTAL FLOOR AREA : 126.6 sq.m. (1363 sq.ft.) approx.

While every setting that been made to ensure the accuracy of the flooping contained here, measurements does and the setting that been made to ensure the accuracy of the flooping contained here, measurements ontsistent of the setting of the prospective purchase. This pairs for illustrative purposes only and should be used as such by any prospective purchase. The services, systems and applications shown have not been tested and no guarantee as to their operability or efficiency can be given. Made with Metrops C6024



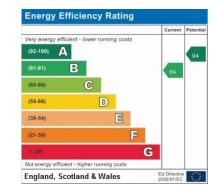


OUTSIDE

DRIVEWAY PARKING for two vehicles. The rear garden is predominantly laid to lawn and is fully enclosed with timber fencing. A side gate and steps give access via the side of the property.

MATERIAL INFORMATION - Subject to legal verification

Freehold Council Tax Band D





9 Queen Street, Dawlish, Devon, EX7 9HB

www.dartandpartners.com 01626 862057 property@dartandpartners.com Agents Note: Whist every care has been taken to prepare these sales particulars, they are for guidance purposes only. All measurements are approximate are for general guidance purposes only and whilst every care has been taken to ensure their accuracy, they should not be relied upon and potential buyers are advised to recheck the measurements



