THOMAS BROWN

ESTATES



Chelsfield Lane, Orpington, BR6 7RP

- 2 Double Bedroom Extended Detached Bungalow
- Short Walk to Goddington Park

Asking Price: £675,000

- Potential to Extend Further (STPP)
- No Forward Chain, Deceptively Spacious







Property Description

Thomas Brown Estates are delighted to offer this rare to the market, deceptively spacious and extended two double bedroom detached bungalow situated on the ever popular Chelsfield Lane being offered to the market with no forward chain. The property benefits from a wide plot and offers fantastic potential to extend further (STPP) to the side, across the rear and/or into the loft space to create a substantial family home if required. The accommodation on offer comprises: entrance hallway, open plan lounge and dining room with direct access to the rear garden, fitted kitchen/breakfast room that leads to the conservatory, bathroom and two double bedrooms. Externally there is a good size mature garden mainly laid to lawn to the rear, integral garage to the side and a drive for numerous vehicles to the front. Chelsfield Lane is well located for local schools, shops, bus routes and stations but also within minutes of Goddington Park and local walks. Please call Thomas Brown Estates to arrange an appointment to view to fully appreciate the plot, potential and quality of location on offer.









ENTRANCE HALL

Coconut mat, solid wood flooring, radiator.

LOUNGE/DINER

 $23' \ 09'' \ x \ 14' \ 0'' \ (7.24m \ x \ 4.27m)$ Double glazed window to side, double glazed sliding door to rear, carpet, three radiators.

KITCHEN/BREAKFAST ROOM

11' 10" x 11' 06" (3.61m x 3.51m) Range of matching wall and base units with worktops over, one and a half bowl sink and drainer, integrated oven, integrated gas and induction hob, integrated fridge/freezer, space for washing machine, space for dishwasher, space for table and chairs, double glazed window to rear, opaque window and door to side, tiled flooring, radiator.

CONSERVATORY

13' 10" x 12' 07" (4.22m x 3.84m) Double glazed window and double glazed French doors to rear, double glazed opaque door to front, tiled flooring, radiator.

BEDROOM

14' 01" x 13' 04" (4.29m x 4.06m) Fitted wardrobes, double glazed bay window to front, carpet, radiator.

BEDROOM

14' 0" x 13' 03" (4.27m x 4.04m) Double glazed bay window to front, carpet, radiator.

BATHROOM

Low level WC, wash hand basin in vanity unit, bath with shower attachment, double glazed opaque window to rear, tiled walls, tiled flooring, heated towel rail.

WC

Low level WC, wash hand basin, double glazed opaque window to rear, tiled flooring.

OTHER BENEFITS INCLUDE:

GARDEN

55' 0" x 50' 0" (16.76m x 15.24m) Patio area with rest laid to lawn, mature flower beds, summerhouse.

OFF STREET PARKING

Large block paved drive for multiple vehicles, mature flower beds.

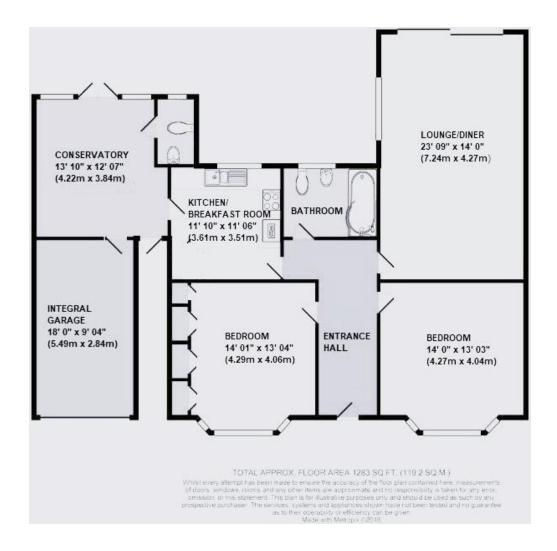
INTEGRAL GARAGE

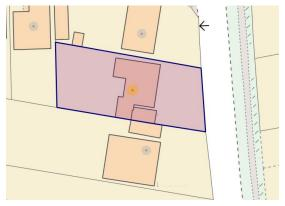
18' 0" x 9' 04" (5.49 m x 2.84 m) Doors to front.

DOUBLE GLAZING

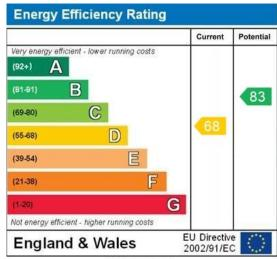
CENTRAL HEATING SYSTEM

NO FORWARD CHAIN





Construction: Standard
Council Tax Band: F
Tenure: Freehold



WWW.EPC4U.COM

No statement in these details is to be relied upon as representation of fact, and purchasers should satisfy themselves by inspection or otherwise as to the accuracy of the statements contained within. These details do not constitute any part of any offer or contract. Thomas Brown Estates and their employees and agents do not have any authority to give warranty or representation whatsoever in respect of this property. These details and all statements herein are provided without any responsibility on the part of Thomas Brown Estates or the vendors.

Thomas Brown Estates have not tested the equipment or central heating system mentioned in these particulars and the purchasers are advised to satisfy themselves as to the working order and condition.

Measurements: Great care is taken when measuring, but measurements should not be relied upon for ordering carpets, equipment, etc.

The Laws of copyright protect this material. The Owner of the copyright is Thomas Brown Estates. This property sheet forms part of our database, and is protected by the database right and copyright laws. No unauthorised copying or distribution without permission.

Registered Office: Lawrence & Co, 94 Brook Street, Erith, DA8 1JF. Registered in England no. 6048974

285 High Street Orpington Kent BR6 0NN www.thomasbrownestates.co.uk sales@thomasbrownestates.co.uk

01689 884444

Telephones Manned:
Mon-Fri: 8am – 8pm
Sat: 8am – 5pm
Sun: 10am – 4pm

