

COLINDALE GARDENS

LONDON NW9






WELCOME

WE ARE DELIGHTED TO INTRODUCE THE DIANTHUS COLLECTION TO COLINDALE GARDENS, CONSISTING OF DAHLIA HOUSE, DIASCIA HOUSE, AND DARMERA HOUSE. THIS COLLECTION OF STUDIO, 1 AND 2 BEDROOM APARTMENTS ARE DESIGNED AND FINISHED TO REDROW'S EXEMPLARY STANDARD.

All of the apartments enjoy their own outdoor space, in the form of a balcony or terrace, many with views over the central podium garden. Internal layouts feature an open plan living/kitchen/dining space.

Colindale Gardens is a vibrant community in North West London, conveniently located just a short walk from the Northern Line tube station, with access to both the West End and the City. It also benefits from a range of residents' facilities on site, and nine acres of green space.



FRESH OUTLOOK LONDON LIFESTYLE




COLINDALE GARDENS IS FAST BECOMING A NEW DESTINATION FOR NORTH WEST LONDON.

With its mix of contemporary studio, one and two bedroom apartments it offers something for everyone. Whatever stage of life you're at, you will find a home at Colindale Gardens, whether it's your first step on the property ladder, a home for your family, or when you want to downsize to a more convenient way of living.

There's also an exciting range of amenities on site, including a gym and a 24 hour concierge. There are plans for a new primary school, local shops, cafés and restaurants. Residents enjoy an astonishing amount of green space, with a glorious four acre park, walkways and attractive landscaping.

Colindale is undergoing a transformation, with significant investment funding earmarked. Plans will bring new high quality homes, amenities, services, facilities and transport upgrades to both Colindale and the surrounding areas of Brent Cross, West Hendon and Cricklewood.



A LANDMARK DEVELOPMENT WITH SO MUCH TO OFFER







SPACE TO BREATHE

At Colindale Gardens you can enjoy nine acres of green space, including a glorious new park at the centre.



CONTEMPORARY DESIGN

Colindale Gardens has been designed for modern living, with the facilities everyone needs to help make life run more smoothly including shops, cafés, a concierge and residents-only gym.



REDROW QUALIT`

All the apartments are finished to Redrow's exemplary standards, with a high specification and 10-year LABC guarantee.



TRANSPORT UPGRADES

Redrow is committing funds to improving Colindale London Underground station, making getting around by public transport even more convenient. The underground is also now running through the night on Fridays and Saturdays.



BETTER ENVIRONMENT

Colindale Gardens will be connected to existing neighbourhoods by an improved network of streets and attractive green spaces.



AN INCLUSIVE COMMUNITY

With its range of housing options and on-site amenities, Colindale Gardens is becoming a vibrant, inclusive community.



AN EXCITING VISION

Colindale, including circa 4,100 at Colindale Gardens, while £4 billion is being invested in the regeneration of the Brent Cross and Cricklewood area.





THE COLINDALE GARDENS LIFESTYLE

COLINDALE GARDENS HAS BEEN DESIGNED WITH TODAY'S URBAN LIFESTYLE IN MIND, BRINGING TOGETHER EVERYTHING YOU NEED.

There's a 24 hour concierge, an essential service for busy people, located in the stylish reception area. The residents' gym enables you to work out at your convenience, or relax in the sauna and steam room.

The green open space is a major feature of life here. At the heart of Colindale Gardens is a new park, which includes a woodland adventure gym. Children also have dedicated play areas across the development, while foot paths create more opportunities to get active.

Shops, restaurants, cafés, sports pitches and other residents' facilities will also be on site, making Colindale Gardens a true community and a wonderful place to live.





BEAUTIFUL GREEN SPACE FOR YOU TO EXPLORE

AT COLINDALE GARDENS, YOU'LL ENJOY PLENTY OF SPACE TO GET OUTSIDE, GET ACTIVE, OR JUST RELAX SURROUNDED BY NATURE.

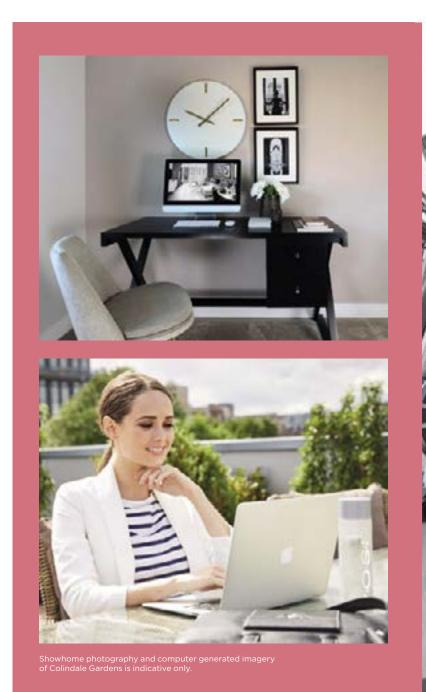
There are over nine acres of landscaped grounds to discover, including a four-acre park - the ideal place for games, picnics, a morning run or evening walk. Take in the beautiful blossom of the orchard garden, or enjoy a walk or bike ride along the pathways running through the grounds. With its imaginative design, the woodland adventure play area is an exciting place for children to run free

Back at your home, there's the raised podium garden, with beautiful planting and quiet corners to unwind in. Or spend time with friends on your own private terrace or balcony, designed to extend your living space and connect you with the outdoors.



Show home photography of Colindale Gardens is indicative only.

MAKING LIFE RUN MORE SMOOTHLY






THERE ARE SO MANY WAYS THAT COLINDALE GARDENS WILL HELP MAKE YOUR LIFE EASIER, FROM EXERCISING WHEN YOU WANT TO WORKING FROM HOME.

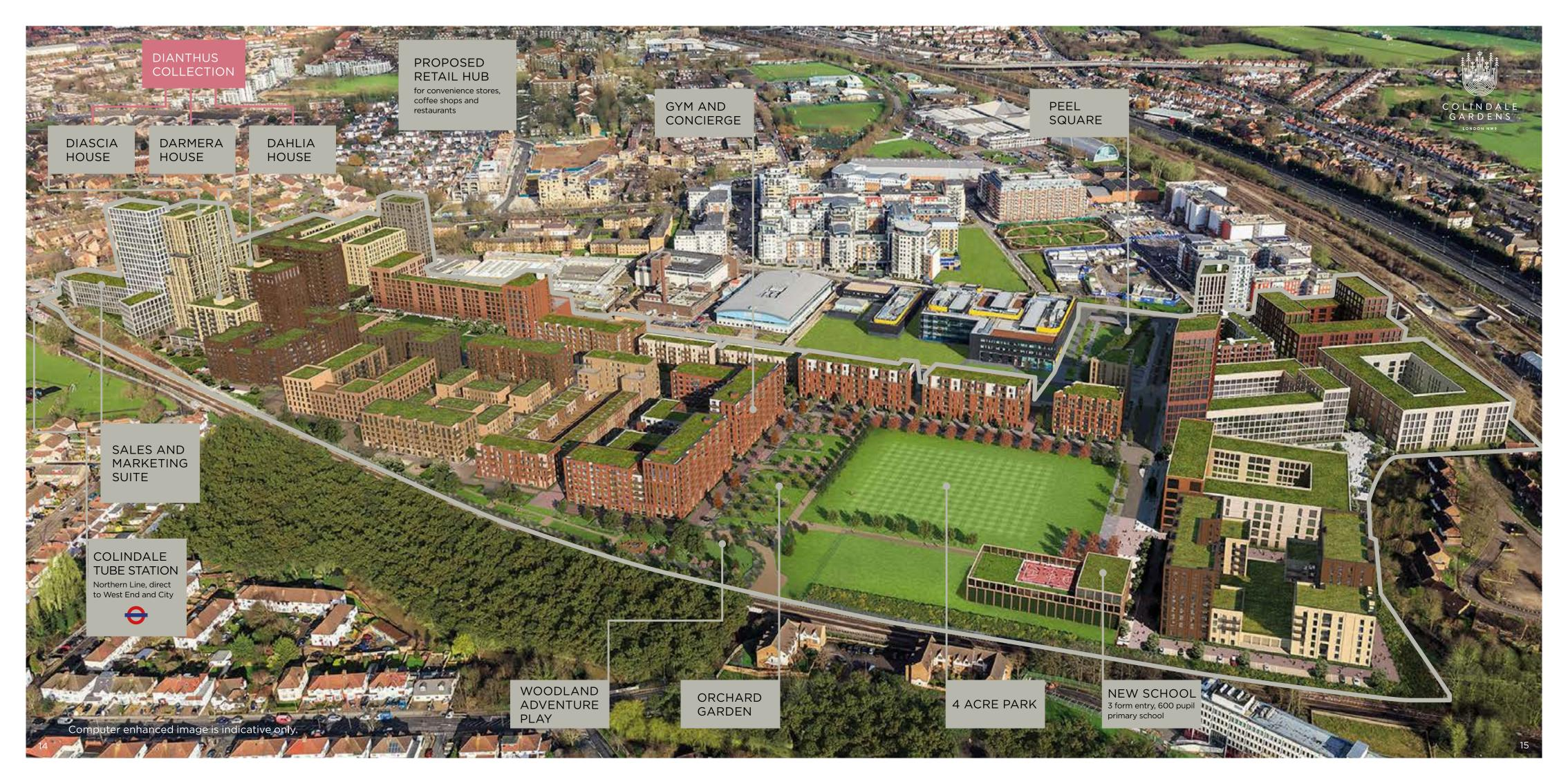
The concierge is on hand 24 hours a day, while the postal box service means your deliveries can be stored securely. Electric car charging points are also located throughout the development for you to use. With a well-equipped gym just a short walk from your front door, you can fit in workouts more easily, helping you feel fitter and more energised.

We've teamed up with Sky and Virgin Media to offer an exclusive home broadband package* to our new home owners for their TV and Ultrafast broadband services. Which means you'll be connected and ready to go from the day you move in.

 Terms and conditions apply subject to purchaser entering into a separate agreement with the relevant supplier... further charges will apply.







FAST CONNECTIONS ON YOUR DOORSTEP

Clapham Common


COLINDALE GARDENS HAS EXCELLENT PUBLIC TRANSPORT LINKS, WITH DIRECT ACCESS INTO CENTRAL LONDON.

It is located less than five minutes' walk from Colindale London Underground station, in which Redrow is investing in its regeneration programme.

Nearby Mill Hill Broadway station is on the National Rail Network, with Thameslink services running north to Luton and south to St Pancras International. Farringdon is also on this line, which will be part of the forthcoming Crossrail network.

It's just as easy to get out of London as into London from Colindale Gardens. It's under two-and-a-half miles – about six minutes' drive** – from Staples Corner, the interchange for the M1 and A406 North Circular, with links from there to the A1, M40 and M25.

*Travel times are approximate. Source: tfl.gov.uk **Google Maps











International travel

Take the Northern Line to King's Cross St Pancras in just 22 minutes* for Eurostar trains from St Pancras International. Destinations include Paris, Brussels, Amsterdam and Rotterdam.



Key route

As one of London's main tube networks, the Northern Line gives access to all of central London's key destinations in the City, West End and the South Bank.



On the road

It's about 6 minutes by car to the M1 Junction 1 and the A406 North Circular. Drivers will be pleased to know that Colindale Gardens has residents' parking† and a car club.

COLINDALE GARDENS

EDUCATION AT EVERY AGE

LIVING AT COLINDALE GARDENS GIVES YOU AN EXCELLENT RANGE OF EDUCATIONAL OPPORTUNITIES.

As well as the new on-site primary school, there are several Ofsted rated 'Good' and 'Outstanding' primary and secondary schools in the area. For older students, nearby Middlesex University was rated top modern UK university in the Times Higher Education Young University Rankings in 2019.

Primary		Ofsted
Blessed Dominic RC School	2 mins by car	Outstanding (2019)
The Hyde School	6 mins by car	Outstanding (2015)
Sunnyfields Primary School	4 mins by car	Good (2011)
Colindale Primary School	5 mins by car	Good (2018)
Beis Yaakov Primary School	7 mins by car	Good (2019)

Secondary

North London Grammar School	5 mins by car	Outstanding (2018
St James's Catholic High School	3 mins by car	Good (2013
Kingsbury High School	8 mins by car	Good (2014)





Middlesex University London www.mdx.ac.uk (0.8 miles)

Hendon Central
6 minutes by bus



University College London www.ucl.ac.uk

Nearest tube: Warren Stree 22 minutes



1.00 B 0.00 B

University of Westminster www.westminster.ac.uk

Nearest tube: Oxford Circu 25 minutes School of Oriental and African Studies www.soas.ac.uk

Nearest tube: Russell Squa



King's College London www.kcl.ac.uk

Nearest tube: Temple 35 minutes

Imperial College London

Imperial College London www.imperial.ac.uk

Nearest tube: South Kensingtor 39 minutes

Journey times www.tfl.gov.





THE QUALITY YOU EXPECT FROM REDROW



Flexible open plan living layouts

Open plan kitchen, dining and living spaces are ideal for family living and entertaining friends at home.



Carefully chosen

Our close attention to detail means you will have the best of everything: from kitchen appliances to bathrooms.



Superior finish

Quality fixtures and fittings and a high specification give these new homes a premium feel.



Customer service

Always a priority for Redrow, making buying your new home a pleasure.




DIASCIA HOUSE IS DESIGNED FOR CONTEMPORARY LIVING, WITH A CHOICE OF 1 AND 2 BEDROOM APARTMENTS.

Interior layouts have been carefully designed to maximise space and flexibility, complemented by a stylish, high quality specification.

Redrow's customary attention to detail can be seen throughout, evident in everything from integrated kitchen appliances to elegant modern sanitaryware, flooring and lighting.





ASUPERIOR FINISH TO YOUR NEW HOME

KITCHEN

ELECTRICS

HEATING

- Brushed stainless steel sockets,

BATHROOM / EN SUITE

- White semi recessed countertop

JOINERY

FLOORING

COMMUNAL AREAS

- Concierge service[†]

GENERAL





- * Location of washer-dryers may vary
- ** Parking subject to availability, and extra cost, please liaise with your Sales Consultant for further details
- Δ Doorbell replaces video entryphone to all homes with direct access and not accessible via the communal lobby
- † Concierge centrally located at Colindale Gardens and is payable via the service charge
- ‡ Optional extras available, subject to timing, at an additional cost

Your attention is drawn to the fact it may not be possible to obtain the products as referred to in the specification. In such cases, a similar alternative will be provided. Redrow reserve the right to make these changes. Please ask a Sales Consultant for further information.



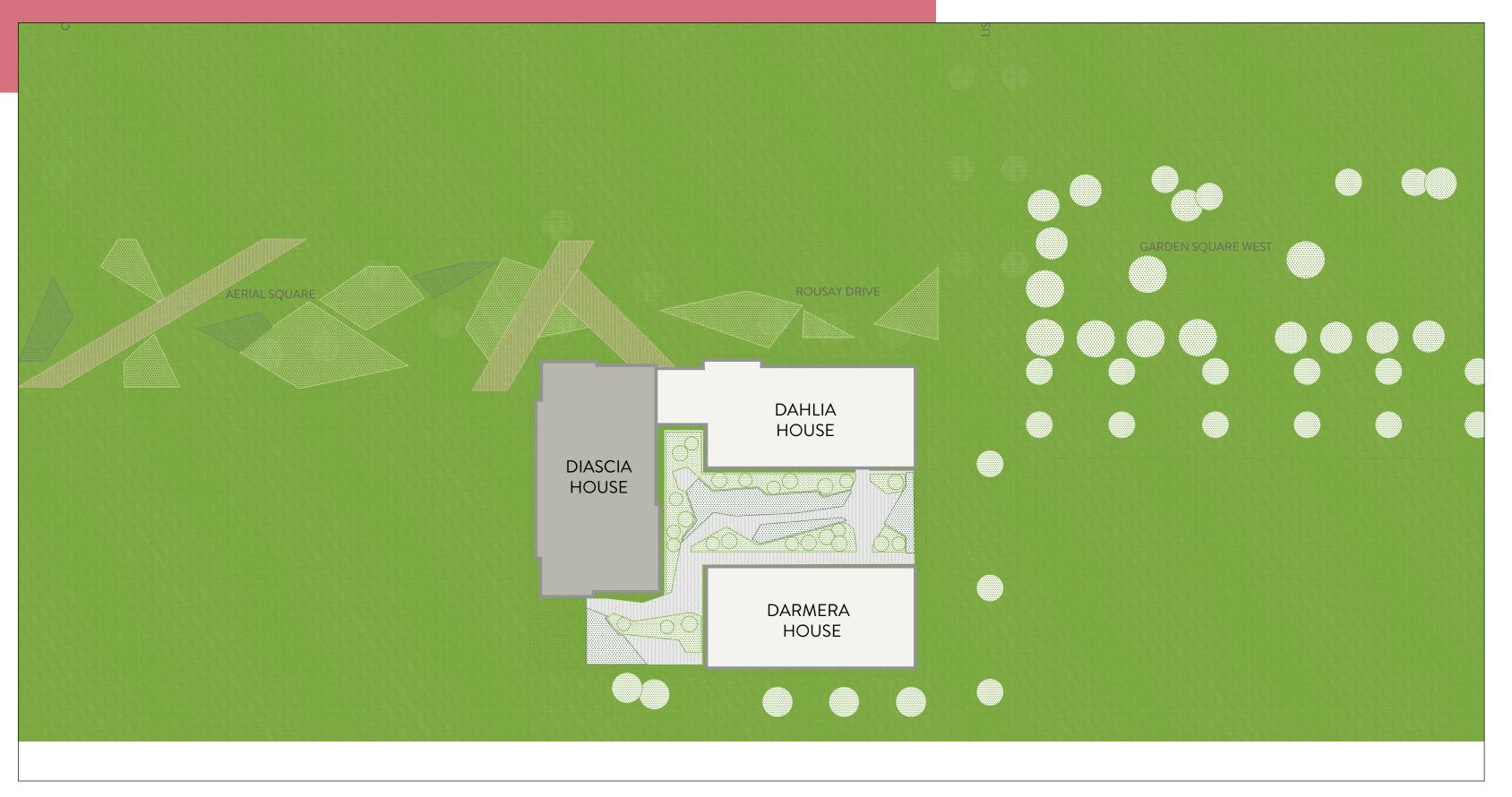




THE DIANTHUS COLLECTION

SITE PLAN





6

INTRODUCING DIASCIA HOUSE


A DISTINCTIVE COLLECTION OF 1 AND 2 BEDROOM APARTMENTS, FEATURING A RESIDENTS ONLY LANDSCAPED PODIUM GARDEN.





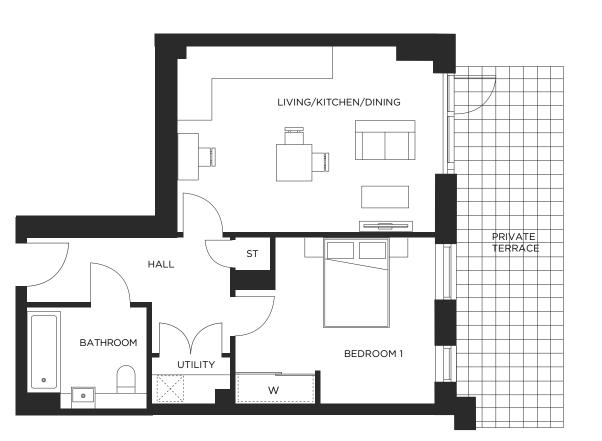
Show home photography of Colindale Gardens is indicative only.

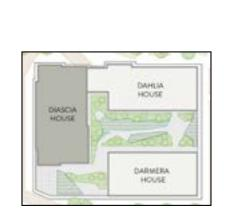




APARTMENT TYPE D1-01

PLOT: D1.01.01 1 BEDROOM APARTME	NT	
Living/Kitchen/Dining Bedroom 1	5.71 m x 4.04 m 4.40 m x 3.61 m	18' 9" x 13' 3" 14' 6" X 11' 10"
Total Internal Area	57.9 sq m	624 sa ft









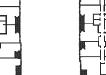




















22ND FLOOR













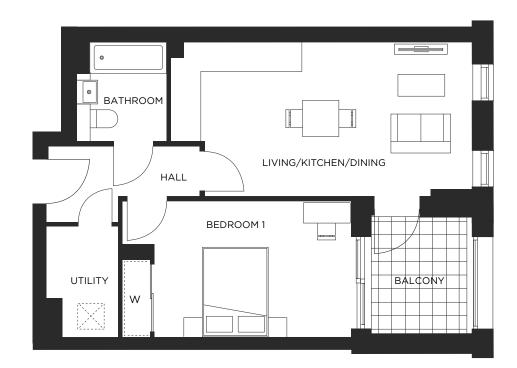
9TH FLOOR

1ST FLOOR

APARTMENT TYPE D1-02

TS: D1.02.02, D1.03.02, D1.04.02, D1.05.02, D1.06.02, 7.02, D1.08.02, D1.09.02, D1.10.02, D1.11.02, D1.12.02, 0.02, D1.14.02, D1.15.02

Living/Kitchen/Dining	6.63 m x 3.37 m	21' 9'' X 11' 1''
Bedroom 1	5.00 m x 2.95 m	16' 5'' X 9' 8''
Total Internal Area	52.6 sq m	566 sq ft









8TH FLOOR 16TH FLOOR



14TH FLOOR

13TH FLOOR

11TH FLOOR

10TH FLOOR

22ND FLOOR

21ST FLOOR

20TH FLOOR

19TH FLOOR

18TH FLOOR

17TH FLOOR





6TH FLOOR



















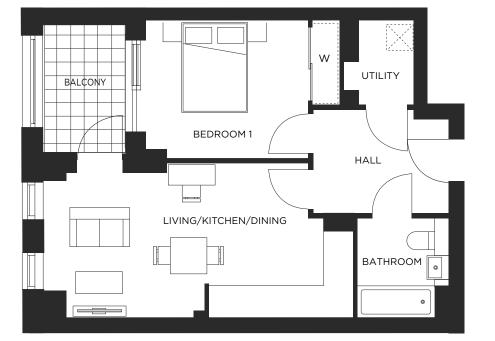


1 BEDROOM APARTMENT

APARTMENT TYPE D1-05



Living/Kitchen/Dining	6.80 m x 3.35 m	22' 4" X 11' 0"
Bedroom 1	4.35 m x 2.95 m	14' 4" X 9' 8"
Total Internal Area	49.5 sq m	534 sq ft







8TH FLOOR



7TH FLOOR



14TH FLOOR

6TH FLOOR



5TH FLOOR





















17TH FLOOR

22ND FLOOR

20TH FLOOR

19TH FLOOR

9TH FLOOR

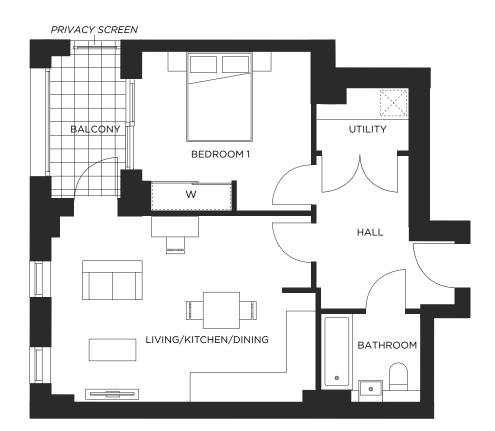
1ST FLOOR



APARTMENT TYPE D1-06

OTS: D1.01.06, D1.02.06, D1.03.06, D1.04.06, D1.05.06, .06.06, D1.07.06, D1.08.06, D1.09.06, D1.10.06, D1.11.06, .12.05, D1.13.05, D1.14.05, D1.15.05, D1.16.04, D1.17.04, .18.04, D1.19.04, D1.20.04, D1.21.04, D1.22.04

Living/Kitchen/Dining	4.05 m x 5.83 m	13' 4" X 19' 2"
Bedroom 1	3.68 m x 3.46 m	12' 1" X 11' 4"
Total Internal Area	54.8 sq m	590 sq ft







8TH FLOOR 16TH FLOOR





7TH FLOOR



14TH FLOOR **6TH FLOOR**



13TH FLOOR

12TH FLOOR

10TH FLOOR

9TH FLOOR

22ND FLOOR

21ST FLOOR

20TH FLOOR

19TH FLOOR

18TH FLOOR

17TH FLOOR





















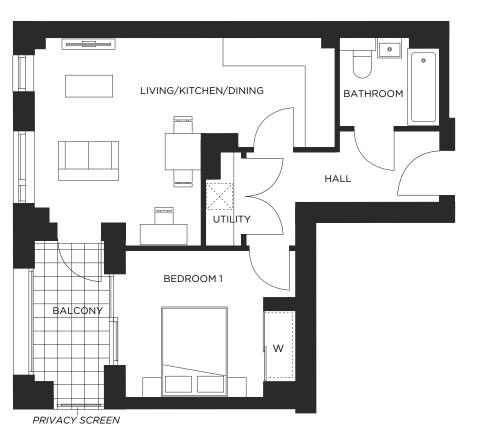
1ST FLOOR

1 BEDROOM APARTMENT

APARTMENT TYPE D1-07



.iving/Kitchen/Dining Bedroom 1	6.60 m x 4.59 m 3.68 m x 3.14 m	21' 8" x 15' 1" 12' 1" x 10' 4"
otal Internal Area	49.9 sq m	538 sq ft







8TH FLOOR 16TH FLOOR



15TH FLOOR



22ND FLOOR

20TH FLOOR

19TH FLOOR

18TH FLOOR

17TH FLOOR





14TH FLOOR **6TH FLOOR**





5TH FLOOR














12TH FLOOR











2ND FLOOR



1ST FLOOR

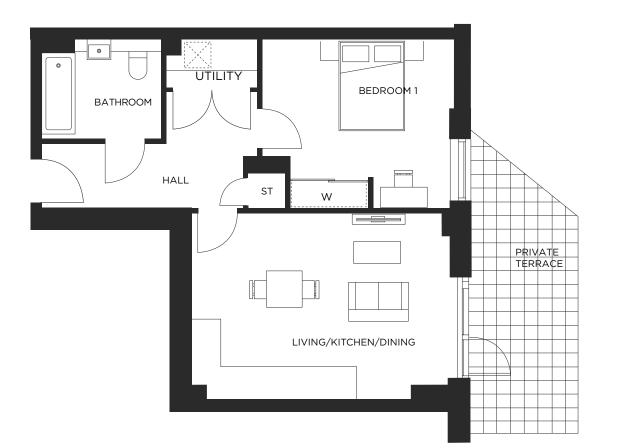
9TH FLOOR



34

APARTMENT TYPE D1-09

PLOT: D1.01.09 1 BEDROOM APARTMEI	NT	
Living/Kitchen/Dining Bedroom 1	5.71 m x 3.99 m 4.21 m x 3.65 m	18' 9" X 13' 1" 13' 10" X 12' 0"
Total Internal Area	58.6 sq m	631 sq ft







16TH FLOOR



7TH FLOOR



6TH FLOOR



14TH FLOOR

22ND FLOOR

21ST FLOOR

20TH FLOOR

19TH FLOOR

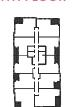
18TH FLOOR













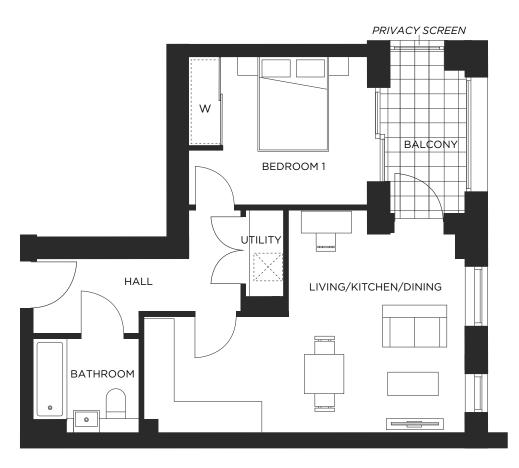




1 BEDROOM APARTMENT

APARTMENT TYPE D1-10

ving/Kitchen/Dining	6.66 m x 4.62 m	21' 11 X 15' 2'''
edroom 1	3.68 m x 3.02 m	12' 1" X 9' 11'
otal Internal Area	50.2 sq m	541 sq ft





20TH FLOOR

18TH FLOOR

17TH FLOOR







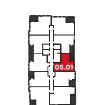
8TH FLOOR

14TH FLOOR

16TH FLOOR

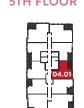










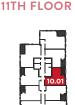










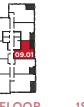








2ND FLOOR

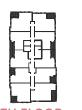


1ST FLOOR

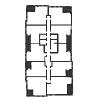
9TH FLOOR



8TH FLOOR





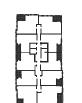
















1ST FLOOR



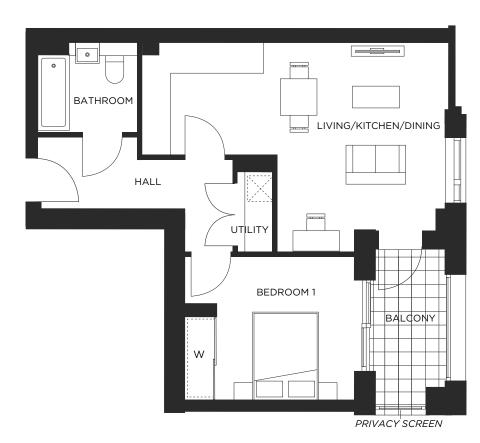
17TH FLOOR



APARTMENT TYPE D1-13

PLOTS: D1.02.10, D1.03.10, D1.04.10, D1.05.10

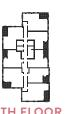
I BEDROOM APARIMEI	N I	
Living/Kitchen/Dining Bedroom 1	6.67 m x 4.59 m 3.38 m x 3.07 m	21' 11" X 15' 1" 12' 1" X 10' 1"
Total Internal Area	51.0 sa m	549 sa ft

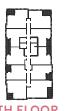






8TH FLOOR 16TH FLOOR





7TH FLOOR





6TH FLOOR



14TH FLOOR

22ND FLOOR

20TH FLOOR

19TH FLOOR

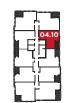
17TH FLOOR



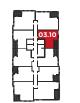
















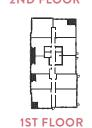


9TH FLOOR

11TH FLOOR




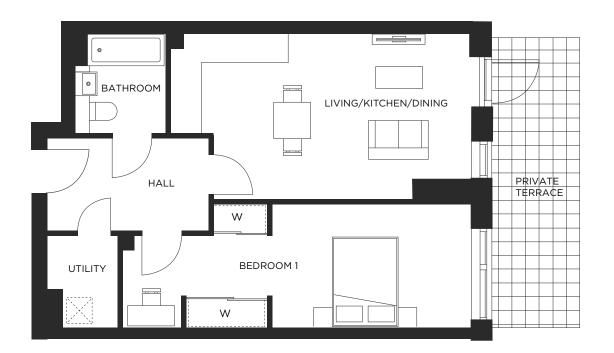




1 BEDROOM APARTMENT

APARTMENT TYPE D1-20



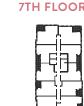






8TH FLOOR 16TH FLOOR





6TH FLOOR





22ND FLOOR







4TH FLOOR

5TH FLOOR









18TH FLOOR

19TH FLOOR

20TH FLOOR







2ND FLOOR



1ST FLOOR

17TH FLOOR

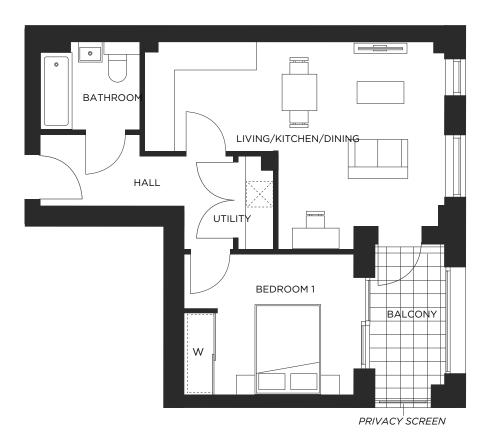
9TH FLOOR



APARTMENT TYPE D1-23

S: D1.06.10, D1.07.10, D1.08.09, D1.09.09, D1.10.09, 09, D1.12.08, D1.13.08, D1.14.08, D1.15.08, D1.16.07, 07, D1.18.07, D1.19.07, D1.20.07, D1.21.07, D1.22.07,

Living/Kitchen/Dining	6.67 m x 4.60 m	21' 11" X 15' 1"
Bedroom 1	3.69 m x 3.07 m	12' 1" X 10' 1"
Total Internal Area	50.8 sq m	547 sq ft








8TH FLOOR 16TH FLOOR





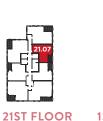
7TH FLOOR







6TH FLOOR



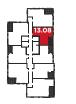
22ND FLOOR

20TH FLOOR

19TH FLOOR

18TH FLOOR

17TH FLOOR



11TH FLOOR

10TH FLOOR

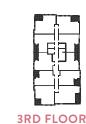
9TH FLOOR

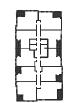


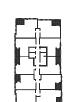


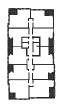








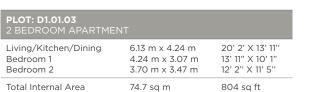


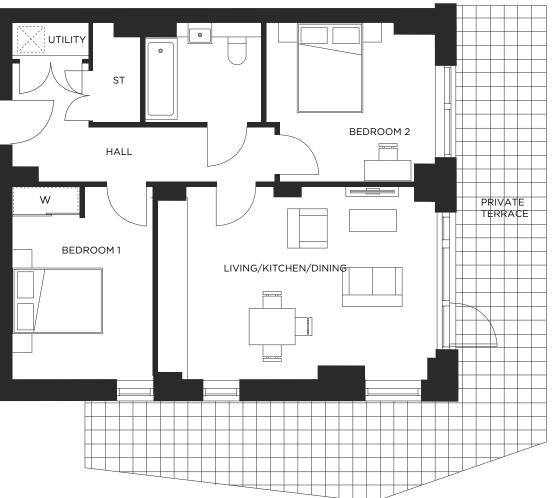


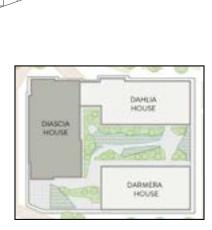


2 BEDROOM APARTMENT

APARTMENT TYPE D1-03





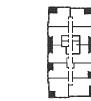






8TH FLOOR





14TH FLOOR **6TH FLOOR**



22ND FLOOR

20TH FLOOR

19TH FLOOR

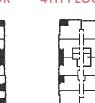




























1ST FLOOR

17TH FLOOR

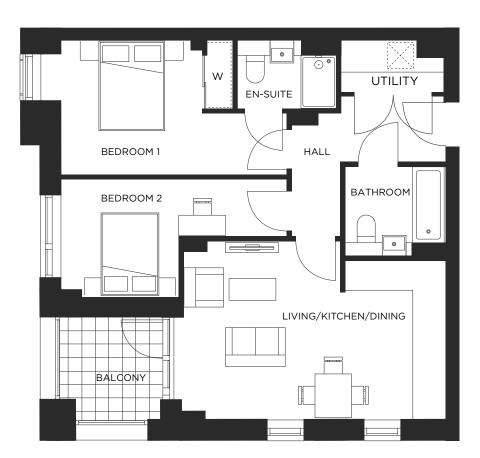
9TH FLOOR



APARTMENT TYPE D1-04

PLOTS: D1.02.04, D1.03.04, D1.04.04, D1.05.04, D1.06.04, D1.07.04, D1.08.04, D1.09.04, D1.10.04, D1.11.04

Living/Kitchen/Dining	5.69 m x 3.89 m	18' 8" X 12' 9"
Bedroom 1	4.95 m x 2.90 m	16' 3" X 9' 6"
Bedroom 2	4.95 m x 2.56 m	16' 3" X 8' 5"
Total Internal Area	65.2 sq m	702 sq ft







8TH FLOOR

16TH FLOOR



14TH FLOOR

13TH FLOOR

12TH FLOOR

11TH FLOOR



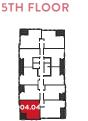






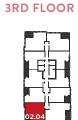




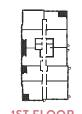






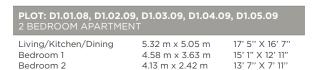






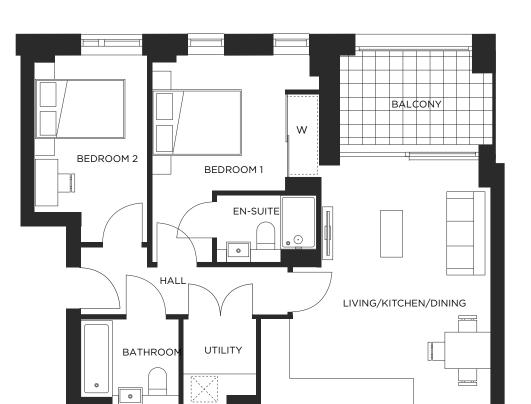
2 BEDROOM APARTMENT

APARTMENT TYPE D1-08



66.3 sq m

Total Internal Area



715 sq ft





8TH FLOOR



7TH FLOOR



6TH FLOOR

14TH FLOOR



13TH FLOOR





4TH FLOOR 12TH FLOOR









17TH FLOOR

19TH FLOOR

22ND FLOOR

21ST FLOOR

20TH FLOOR



10TH FLOOR







9TH FLOOR

1ST FLOOR



22ND FLOOR

21ST FLOOR

20TH FLOOR

19TH FLOOR

18TH FLOOR

9TH FLOOR

1ST FLOOR

APARTMENT TYPE D1-11

DTS: D1.02.03, D1.03.03, D1.04.03, D1.05.03, D1.06.03, D7.03, D1.08.03, D1.09.03, D1.10.03, D1.11.03

Living/Kitchen/Dining	5.92 m x 4.20 m	19' 5" x 13' 10"
Bedroom 1	2.96 m x 4.65 m	9' 9" x 15' 3"
Bedroom 2	3.97 m x 3.40 m	13' 1" x 11' 2"
Total Internal Area	73.3 sq m	789 sq ft

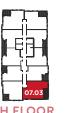






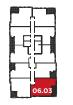
8TH FLOOR





7TH FLOOR





6TH FLOOR

22ND FLOOR 14TH FLOOR

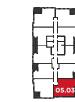


21ST FLOOR

20TH FLOOR

18TH FLOOR

17TH FLOOR









10TH FLOOR

9TH FLOOR

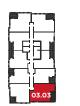
13TH FLOOR

















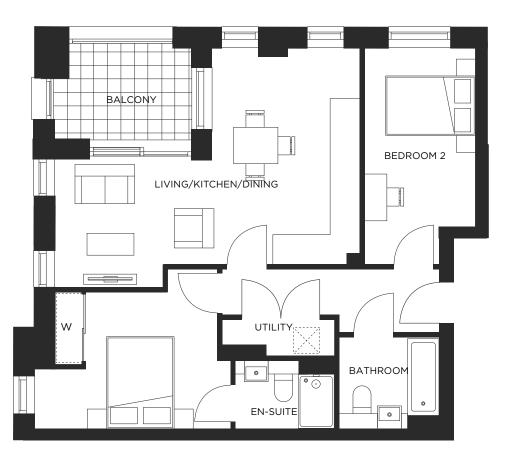
1ST FLOOR

2 BEDROOM APARTMENT

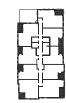
APARTMENT TYPE D1-12



BEBROOFFRANKITE		
iving/Kitchen/Dining Bedroom 1 Bedroom 2	6.71 m x 4.73 m 4.30 m x 3.47 m 4.74 m x 2.41 m	22' 1" X 15' 6" 14' 2" X 11' 5" 15' 7" X 7' 11"
otal Internal Area	67.3 sq m	725 sq ft







8TH FLOOR





6TH FLOOR

14TH FLOOR



























22ND FLOOR

20TH FLOOR

19TH FLOOR



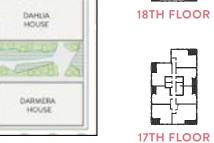














9TH FLOOR

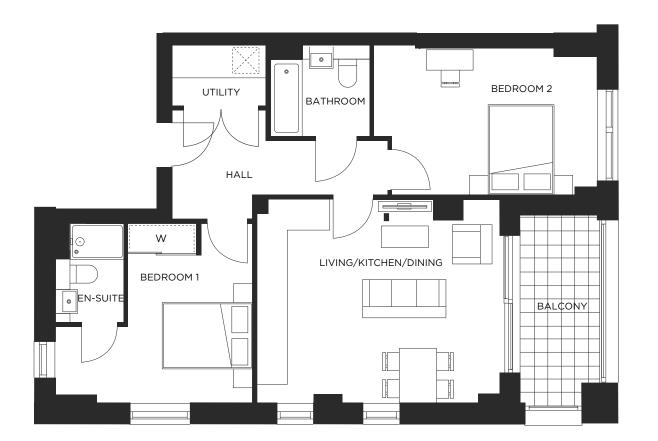
1ST FLOOR



APARTMENT TYPE D1-14

PLOTS: D1.12.03, D1.13.03, D1.14.03, D1.15.03

Living/Kitchen/Dining	5.34 m x 4.46 m	17' 6'' X 14' 8''
Bedroom 1	4.34 m x 3.91 m	12' 10" X 14' 3"
Bedroom 2	4.87 m x 3.19 m	16' 0" X 10' 6"
Total Internal Area	74.7 sq m	804 sq ft





8TH FLOOR



14TH FLOOR

11TH FLOOR

10TH FLOOR

9TH FLOOR

22ND FLOOR

21ST FLOOR

20TH FLOOR

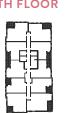
19TH FLOOR

18TH FLOOR

17TH FLOOR

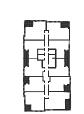






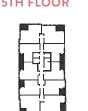


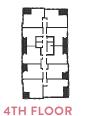


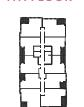


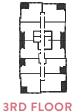


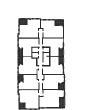


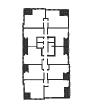














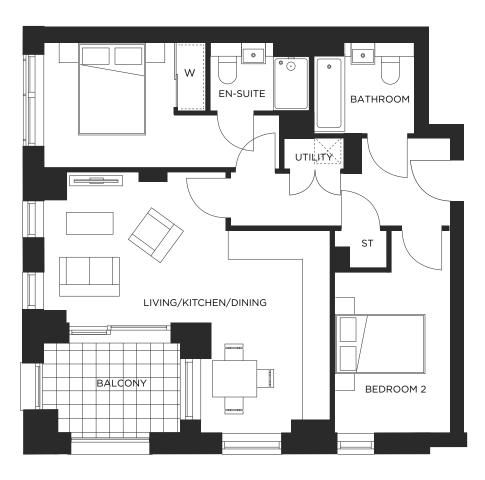


2 BEDROOM APARTMENT

APARTMENT TYPE D1-15

OT: D1.12.04, D1.13.04, D1.14.04, D1.15.04, D1.16.03, 17.03, D1.18.03, D1.19.03, D1.20.03, D1.21.03, D1.22.03

iving/Kitchen/Dining Bedroom 1 Bedroom 2	6.31 m x 5.75 m 5.20 m x 2.72 m 4.45 m x 2.44 m	20' 9" X 18' 11" 17' 1" X 8' 11" 14' 7" X 8' 0"
otal Internal Area	67.7 sq m	729 sq ft





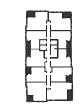


8TH FLOOR



14TH FLOOR

7TH FLOOR



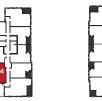
6TH FLOOR













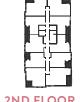












2ND FLOOR











18TH FLOOR

22ND FLOOR

21ST FLOOR

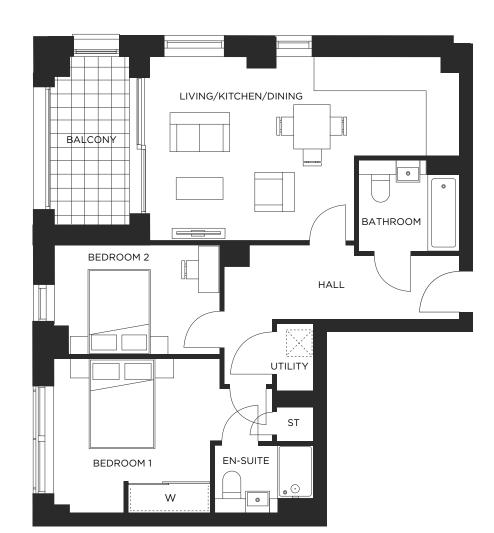
9TH FLOOR

1ST FLOOR

APARTMENT TYPE D1-16

PLOTS: D1.08.07, D1.09.07, D1.10.07, D1.11.07, D1.12.06, D1.13.06, D1.14.06, D1.15.06 D1.16.05, D1.17.05, D1.18.05, D1.19.05, D1.20.05, D1.22.05

Living/Kitchen/Dining	6.72 m x 4.01 m	22' 1" X 13' 2"
Bedroom 1	4.79 m x 3.33 m	15' 9" X 10' 11"
Bedroom 2	3.64 m x 2.36 m	11' 11" x 7' 9"
Total Internal Area	67.9 sq m	731 sq ft







8TH FLOOR 16TH FLOOR



14TH FLOOR

13TH FLOOR

12TH FLOOR

11TH FLOOR

10TH FLOOR

9TH FLOOR

22ND FLOOR

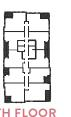
21ST FLOOR

20TH FLOOR

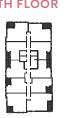
19TH FLOOR

18TH FLOOR

17TH FLOOR



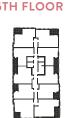





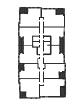




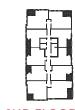














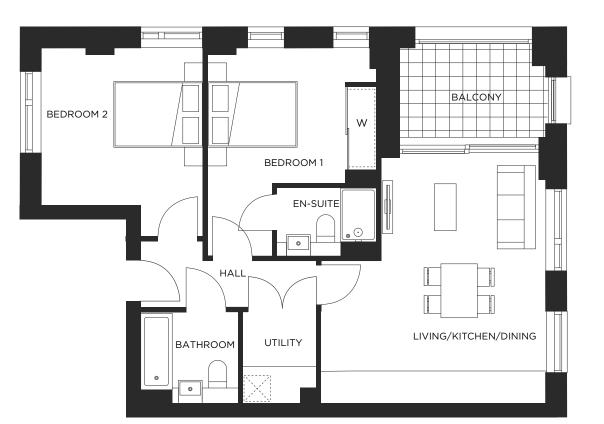


2 BEDROOM APARTMENT

APARTMENT TYPE D1-17

LOT: D1.08.08, D1.09.08, D1.10.08, D1.11.08, D1.12.07, 1.13.07, D1.14.07, D1.15.07, D1.16.06, D1.17.06, D1.18.06, 1.19.06, D1.20.06, D1.21.06, D1.22.06 BEDROOM APARTMENT

ving/Kitchen/Dining	5.32 m x 4.95 m	17' 5" X 16' 3"
edroom 1	4.59 m x 3.75 m	15' 1" X 12' 4"
edroom 2	4.14 m x 3.56 m	13' 7" X 11' 8"
otal Internal Area	69.9 sq m	753 sq ft





22ND FLOOR

21ST FLOOR

20TH FLOOR

19TH FLOOR

18TH FLOOR

17TH FLOOR



16TH FLOOR



8TH FLOOR

15TH FLOOR

7TH FLOOR

14TH FLOOR **6TH FLOOR**



















10TH FLOOR









1ST FLOOR

HOUSE

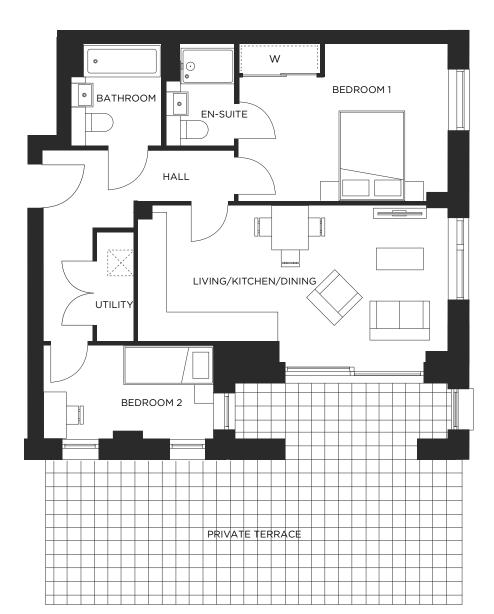






APARTMENT TYPE D1-18

PLOT: D1.16.02 2 BEDROOM APARTME	NT	
Living/Kitchen/Dining	6.82 m x 3.45 m	22' 5" X 11' 4"
Bedroom 1	4.58 m x 3.38 m	15' 0" X 11' 1"
Bedroom 2	3.73 m x 2.03 m	12' 3" X 6' 8"
Total Internal Area	68.3 sq m	736 sq ft



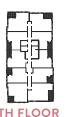




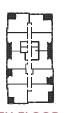
8TH FLOOR

16TH FLOOR









6TH FLOOR



14TH FLOOR

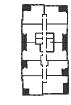
22ND FLOOR

20TH FLOOR

19TH FLOOR

18TH FLOOR

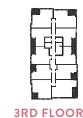
17TH FLOOR

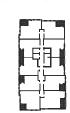
















10TH FLOOR

9TH FLOOR

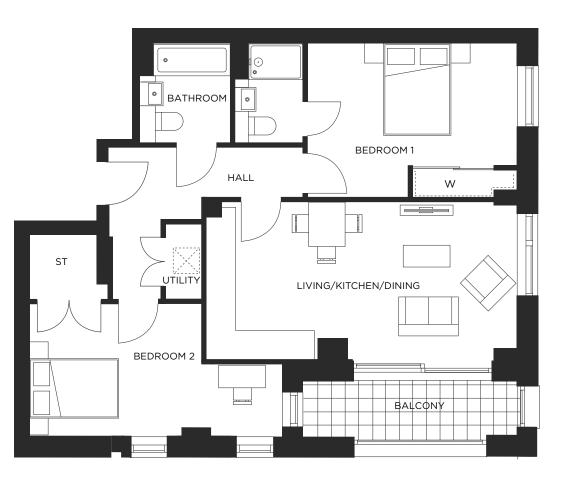
1ST FLOOR

2 BEDROOM APARTMENT

APARTMENT TYPE D1-19



ving/Kitchen/Dining edroom 1 edroom 2	6.82 m x 3.45 m 4.58 m x 3.38 m 5.54 m x 2.88 m	22' 5" x 11' 4" 15' 0" X 11' 1" 18' 2" X 9' 6"
tal Internal Area	76.6 sq m	825 sq ft





20TH FLOOR



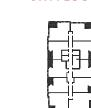




8TH FLOOR



16TH FLOOR











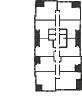












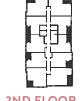




10TH FLOOR











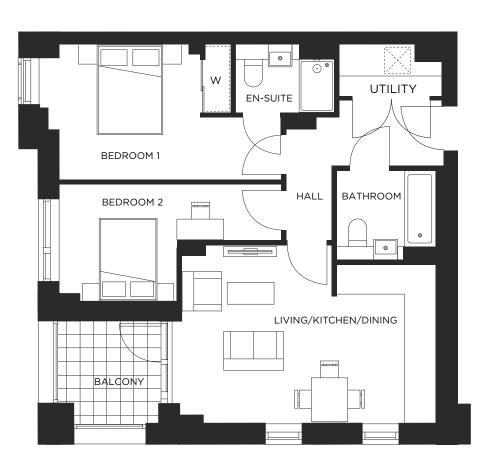
1ST FLOOR

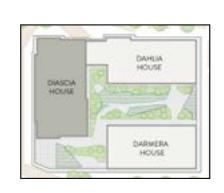
17TH FLOOR

9TH FLOOR

APARTMENT TYPE D1-21

PLOT: D1.01.04 2 BEDROOM APARTME	NT	
Living/Kitchen/Dining Bedroom 1 Bedroom 2	5.59 m x 3.90 m 4.88 m x 2.92 m 4.88 m x 2.55 m	18' 4" X 12' 9" 16' 0" X 9' 7" 16' 0" X 8' 4"
Total Internal Area	63.9 sa m	689 sa ft











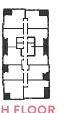
14TH FLOOR

22ND FLOOR

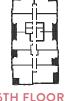
21ST FLOOR

20TH FLOOR

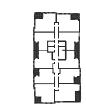
19TH FLOOR



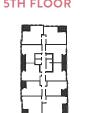
7TH FLOOR



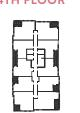


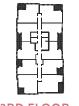


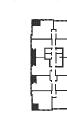














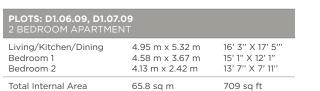


2 BEDROOM APARTMENT

LIVING/KITCHEN/DINING

PRIVATE TERRACE

APARTMENT TYPE D1-22



BEDROOM 1

UTILITY

EN-SUITE

BEDROOM 2

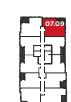
BATHROOM





8TH FLOOR







22ND FLOOR 14TH FLOOR





5TH FLOOR



4TH FLOOR



20TH FLOOR

19TH FLOOR

18TH FLOOR

17TH FLOOR









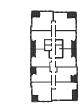


10TH FLOOR

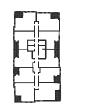


9TH FLOOR

16TH FLOOR



6TH FLOOR





















18TH FLOOR 10TH FLOOR





WITH YOU AT EVERY STEP

AT REDROW WE UNDERSTAND THAT BUYING A NEW HOME IS PROBABLY ONE OF THE BIGGEST DECISIONS YOU'LL EVER MAKE. IT'S A MAJOR FINANCIAL COMMITMENT TOO.

That's why you need to make the right decision about who to buy from. At Redrow we like to make it as easy as possible for you to buy your dream home. So, as soon as you choose to buy, we'll guide you through the entire process. Our Sales and Customer Service teams will always be on hand to give you the best possible advice and to help take away the stress at every stage.

They'll give you all the information you could possibly need about your new home, provide regular updates on the progress of your build and keep you fully informed on the legal side of things right from reservation to completion.

THERE FOR YOU FOR AS









A DYNAMIC PRESENCEIN LONDON





INNOVATIVE LIVING

ASUSTAINABLE REDROW

IN 2018, REDROW SET UP THE REDROW ASPIRATIONS ACTION PLAN TO ENSURE THAT YEAR ON YEAR OUR BUSINESS CONTINUES TO IMPROVE IN ENVIRONMENTAL SUSTAINABILITY, AIMING TO BE ONE OF THE MOST SUSTAINABLE AND SOCIALLY RESPONSIBLE COMPANIES IN OUR FIELD.

In 2019, Redrow were awarded gold in the NextGeneration benchmarking system for sustainability.



SINCE THEN WE HAVE DELIVERED SOME OF THE FOLLOWING KEY HIGHLIGHTS:

OUR TRAVEL PLAN

97.4%

COMMUNITY AND ENVIRONMENTAL VALUES

IMPROVING THE ENVIRONMENT AND QUALITY OF LIFE FOR OUR CUSTOMERS AND COMMUNITIES IS AT THE HEART OF REDROW'S OPERATIONS.

ENVIRONMENT

Our Sustainability Strategy is to:

- Be more efficient in our use of resources such as energy and water
- Protect and enhance biodiversity
- Reduce the environmental impact of our homes through their design and construction, and the way residents live in them
- Work with suppliers to help them reduce their impact on the environment. This covers ethical material sourcing, transport and delivery, packaging, health and safety, workforce competency, training and welfare

We operate a system that ensures we manage our environmental impacts in a systematic way and is certified by the British Standards Institute to the international standard ISO 14001.

- At Colindale Gardens 100% of the heating supply for all the buildings will come from the on-site District Heat Network
- All residents will have access to our Car Club, and sustainable travel incentives are available as part of our Travel Plan
- Across all Redrow sites. 99.9% of timber used was responsibly sourced in 2019 and the amount of waste we diverted from landfill has increased to 97.4%

COMMUNITY

Colindale Gardens is a vibrant new community within an attractive green setting. Throughout its build programme, Redrow is committed to supporting local labour and training.

We are providing opportunities for:

- Over 90 apprentices
- 110 work experience placements
- 1000 site visits
- 500 workshops for local students

Redrow is the first Founding Patron of the nearby OnSide Youth Zone, at Montrose Playing Fields to the north of Colindale station. This £6 million state-of-the-art youth centre will give young people a quality, safe and affordable place to go in their leisure time.



AWARDS

RECENT







est Annual Report



Housebuilder of the Yea



of the Year



Highly Commended



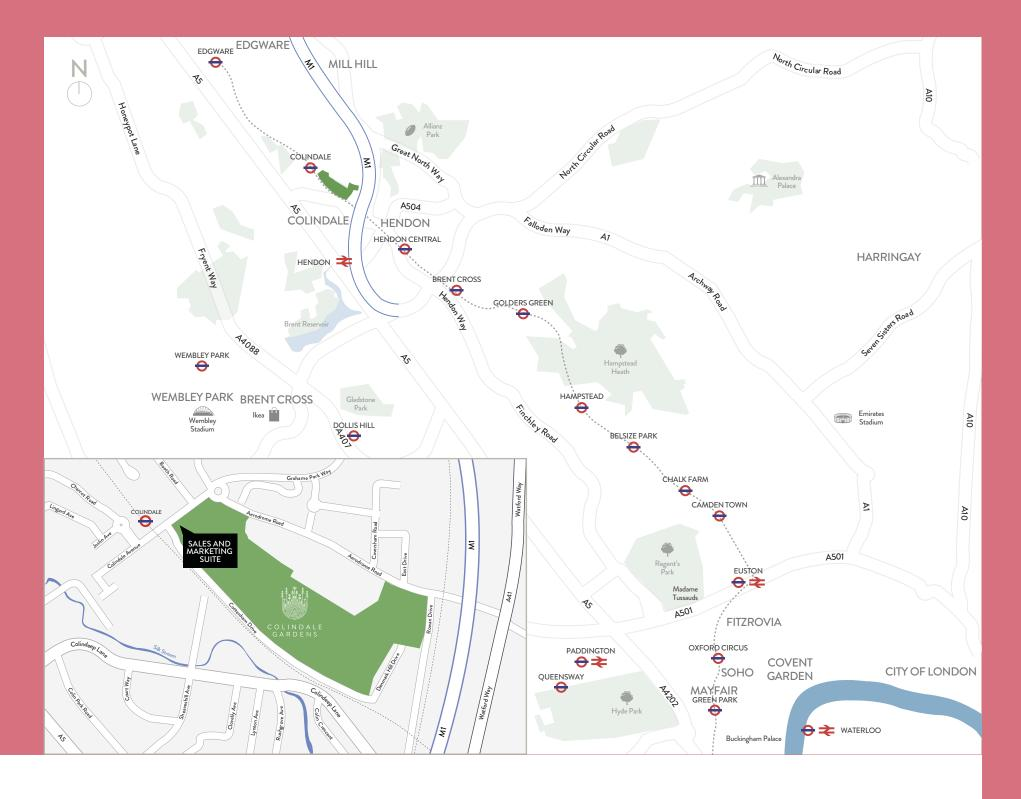
Social Value Calculator



mark Hill Drive

+44 (0)20 8358 8340

57




CUSTOMER EXPERIENCE SUITE

Colindale Gardens 144 Colindale Avenue London NW9 5HU Contact us

020 8003 9782

www.colindalegardens.com colindalegardens@redrow.co.uk

The information contained in this document is provided for general guidelines only and does not form the whole or any part of any offer, contract or warranty. These particulars should not be relied upon as accurately describing any of the specific matters described by any order under the Consumer Protection from Unfair Trading Regulations 2008. Customers are strongly advised to contact a Redrow Homes Limited representative for further details and to satisfy themselves as to their accuracy. Your attention is drawn to the fact that it may not be possible to obtain all products as referred to in the specification. In such cases, a similar alternative will be provided. Redrow Homes Limited reserve the right to make these changes as required. All information and computer representations contained in this document are taken from design intent material and may be subject to further design development. Floorplans are for approximate measurements only. All measurements may vary within a tolerance of 5%. They are not intended to be used for carpet sizes, applicance sizes or items of fruiture. Images are representative only. Maps are not to scale and show approximate locations only. Kitchen layouts are indicative only and subject to optimisation by Redrow Homes Limited. Colindale Gardens is a marketing name and will not necessarily form part of the approved postal address. Version 7 - November 2021.



WWW.COLINDALEGARDENS.COM

