Land & Property Experts

btf

FINCHES COTTAGE MAYFIELD, EAST SUSSEX, TN20 6EJ

FINCHES COTTAGE STONE CROSS ROAD MAYFIELD EAST SUSSEX TN20 6EJ

Mayfield Village Centre	-	0.5 miles
Rotherfield	-	3.5 miles
Heathfield	-	4.3 miles
Wadhurst	-	7.9 miles
Tunbridge Wells	-	9.1 miles

A detached property conveniently located on the edge of Mayfield Village.

- Three bedrooms EPC: C.
- Edge of village location.
- Traditional garden.
- Oak-framed double carport
- Single garage

GUIDE PRICE: £875,000

VIEWING: - Strictly by appointment via the sole agents:

BTF Partnership Euston House 82 High Street Heathfield TN21 8JD 01435 864455

LOCATION

The property is located on the edge of Mayfield, just half a mile from the village centre. Other local villages include Rotherfield (approximately 3.5 miles to the north-west) and Wadhurst (approximately 7.9 miles to the north-east). The towns of Heathfield and Tunbridge Wells are approximately 4.3 and 9.1 miles distant respectively.

Regular train services into London are available from both Wadhurst and Tunbridge Wells, with direct journey times from Tunbridge Wells into London Bridge taking approximately 45 minutes.

DIRECTIONS

From the centre of Mayfield village, head south-west on the High Street (which becomes Station Road) and the entrance drive for Finches Cottages will be found on the left-hand side after about half a mile, just after the left-hand corner in the road.



DESCRIPTION

It is believed that Finches Cottage was built in the late 1950s.

Since purchasing the property in 1999, the vendors have extended the cottage to create a family home, which now briefly comprises:



GROUND FLOOR Covered Porch with front door to:

Reception Hall.

Inner Hall with stairs to the First Floor.

Living Room with bow window and a fireplace with exposed brick surround and inset wood- burner. Door leading to:

Dining Room (double aspect) with door leading to:

Kitchen (double aspect) with matching base and wallmounted storage units, worktop with inset gas hob, stainless-steel sink and drainer, integral electric oven and grill. Space and plumbing for dish washing machine. Door returning to inner hall, and door to outside.

Garden Room with exposed wooden flooring.

Utility Room with matching base and wall storage units, and inset sink and drainer. Space and plumbing for washing machine and tumble dryer.

Shower Room with walk-in shower, wall-mounted wash basin, and W.C.





FIRST FLOOR

Landing with airing cupboard and access hatch with retractable ladder leading to fully boarded **Attic Room**.

Master Bedroom with built-in wardrobes and 'over bed' storage cupboards. En-Suite **Dressing Room** and **Shower Room** with walk-in shower, pedestal wash basin, bidet, and W.C.

Bedroom 2 (double aspect) with bay window.

Bedroom 3 (currently used as an office) with fitted bookshelves.

Family Bathroom with panelled bath, wall-mounted shower attachment and screen, pedestal wash basin, and W.C.

OUTSIDE

The driveway forks into two shortly after leaving Station Road, whereafter the left-hand drive leads to an Oak-framed double **Car Port** and parking area to the south-east elevation of the cottage, and the southern drive to a further parking area with adjacent concrete single **Garage**.

SERVICES

Mains gas, electricity, water, and drainage.



METHOD OF SALE

The property is offered for sale by private treaty.

TENURE

The property is freehold and will be sold with vacant possession upon completion.

LOCAL AUTHORITY Wealden District Council

COUNCIL TAX

Band F

EASEMENTS, WAYLEAVES AND RIGHTS OF WAY

The property is sold subject to and with the benefit of all existing rights whether public or private, including rights of way, supply, drainage, water and electricity supplies or other rights, covenants, restrictions and obligations, quasi-easements and all wayleaves whether referred to or not within these particulars.

A neighbouring property has a right of way over part of the driveway.

PLANS

The plans provided are for identification purposes only. Purchasers should satisfy themselves on the location of external or internal boundaries prior to offering.



AGENT'S NOTE

We have prepared these sale particulars as a general guide and none of the statements contained within them should be relied upon as a statement of fact. All measurements are given as a guide and no liability can be accepted for any errors arising therefrom. We have not carried out detailed or structural surveys, nor tested the services, appliances, or any fittings.

PLANNING

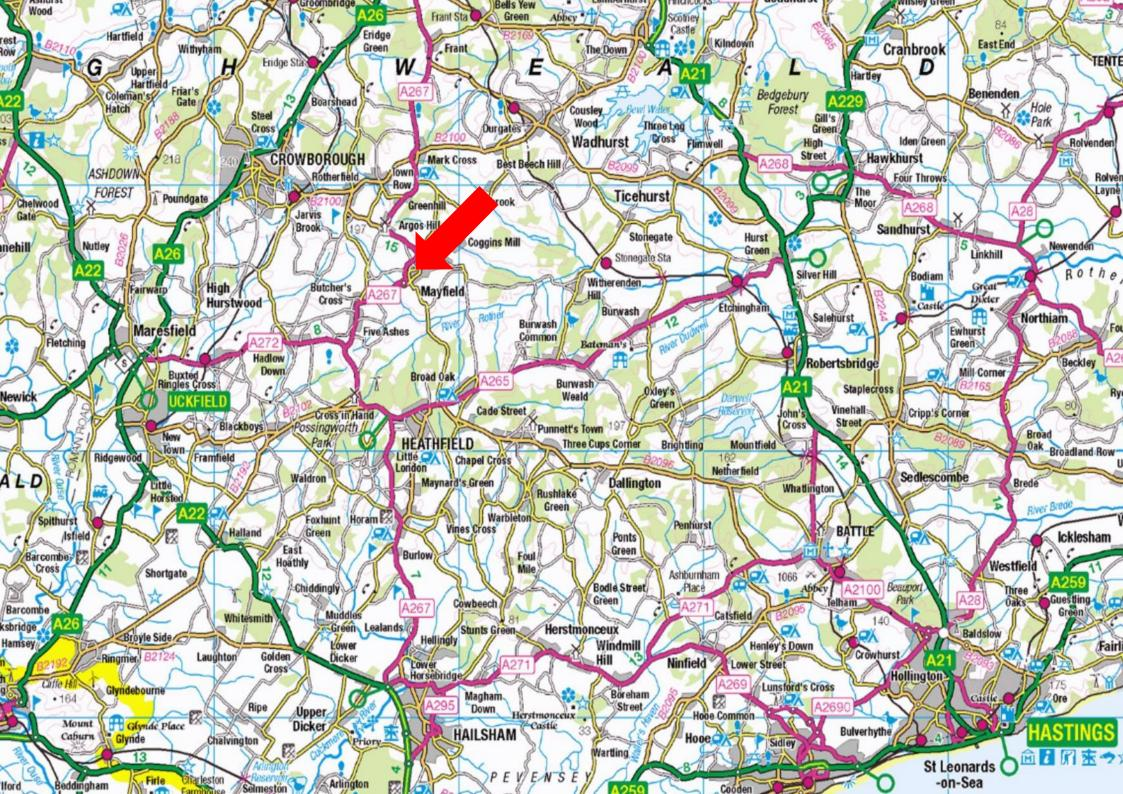
Although now lapsed, planning permission was granted for additional bedroom space, and a roof extension to allow for an additional stair flight to provide access to proposed residential area in the roof space, in 2012 and 2013 respectively.

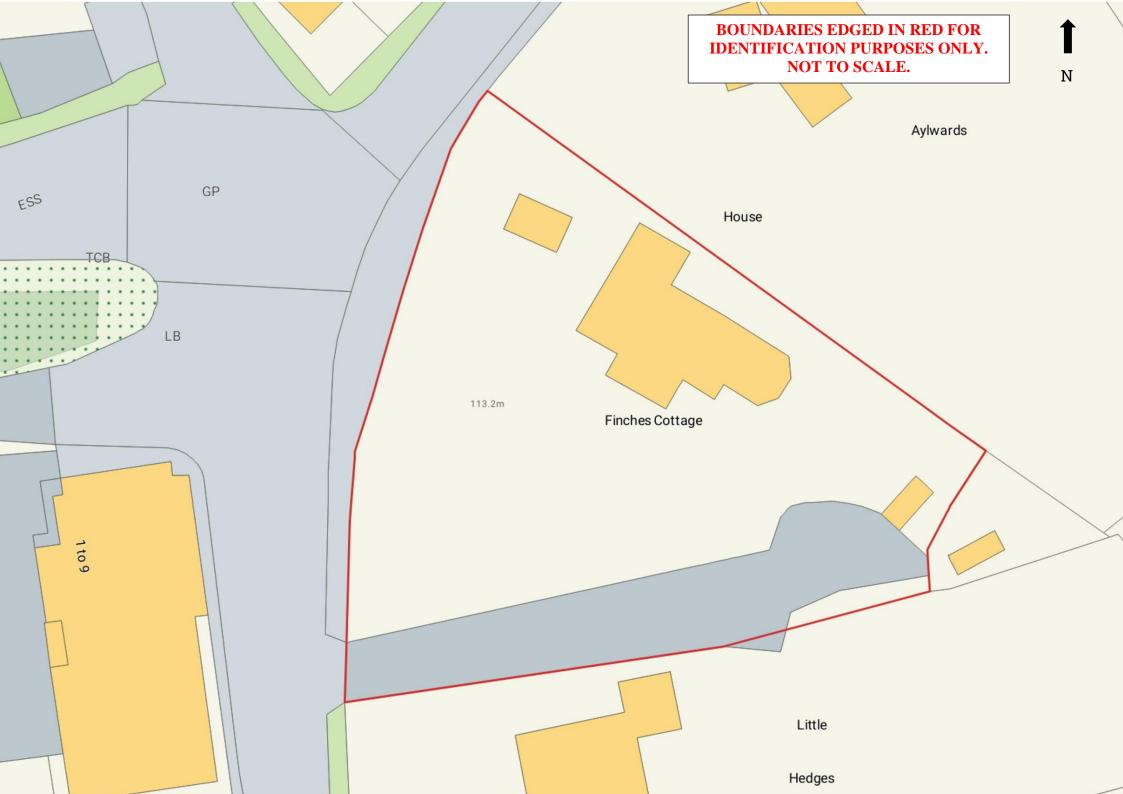
VIEWINGS

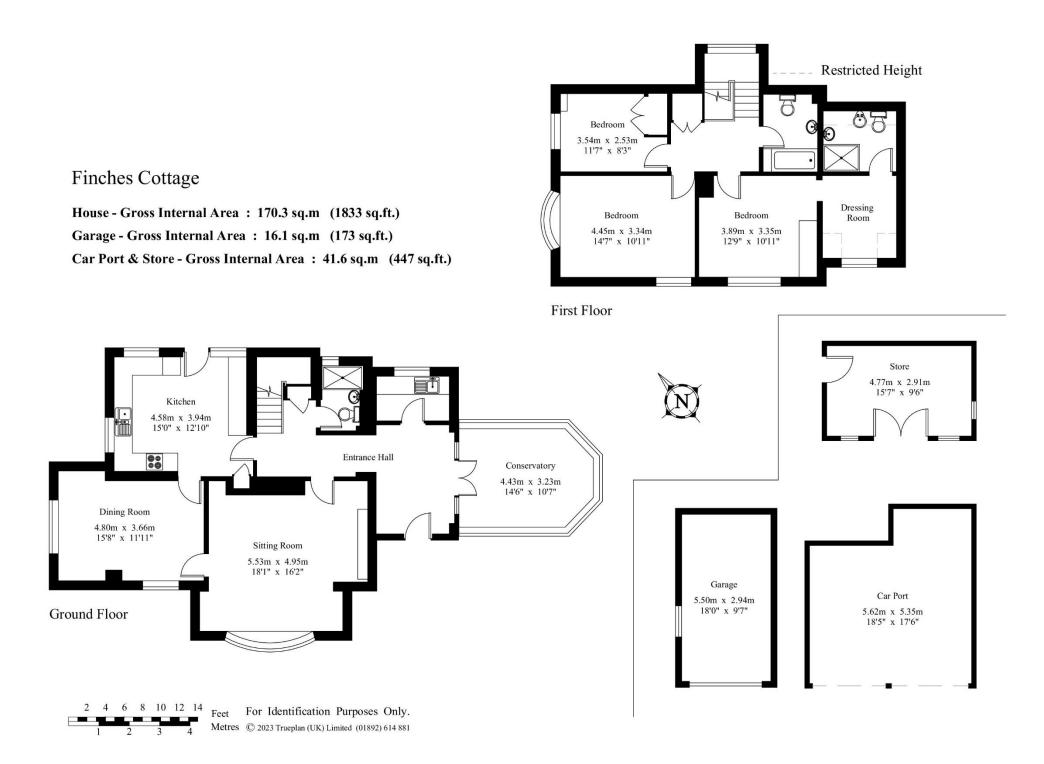
The vendors and their agents do not accept any responsibility for accidents or personal injury as a result of viewings, whether accompanied or not.

PURCHASER IDENTIFICATION

In accordance with Anti- Money Laundering Regulations, we are required to obtain proof of identification for all purchasers. BTF employs the services of 'Thirdfort' to verify the identity and residence of purchasers.









Land and Property Experts www.btfpartnership.co.uk 82 High Street, Heathfield, East Sussex TN21 8JD