

30 Lansdowne Road, Epsom

Guide Price **£695,000** 







## 30 Lansdowne Road

Epsom, Epsom

Immaculate 3-bed detached house in family-friendly neighbourhood. Spacious layout with living/dining area, study room, bright kitchen, 3 bedrooms, modern bathroom. 120ft south-facing garden, shed, patio. Close to schools, parks, and train station. A perfect family home.

Council Tax band: F

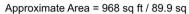
Tenure: Freehold

EPC Energy Efficiency Rating: F

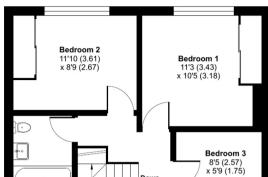
EPC Environmental Impact Rating: F

- Detached Family Home
- Three Beds Two Doubles
- Combined Living & Dining
- Large Kitchen & Breakfast Area
- In Superb Order
- Bonus Study Room
- 120ft South Facing Garden, Shed, Large Patio
- Family-Friendly Neighbourhood
- Off-Street Parking
- Close To Popular Danetree Primary

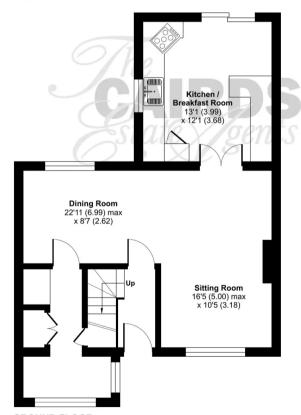
## Lansdowne Road, Epsom, KT19







FIRST FLOOR



## **GROUND FLOOR**



Floor plan produced in accordance with RICS Property Measurement Standards incorporating International Property Measurement Standards (IPMS2 Residential). © n/checom 2024. Produced for Cairds . REF: 1129882











## Cairds The Estate Agents

Cairds The Estate Agents, 128-130 High Street - KT19 8BT

01372 743033 • homes@cairds.co.uk • www.cairds.co.uk