Elms Drive

Littleover, Derby, DE23 6FF







Elms Drive

Littleover, Derby, DE23 6FF £385,000

Lovely arts and crafts inspired period home set in a quiet cul-de-sac close to the Royal Derby Hospital and Wren Park Primary School with excellent transport links. Well proportioned accommodation with plenty of reception space and double bedrooms.

Glazed double doors open into an enclosed porch with a second set of glazed doors that open into a superb entrance hall with original oak flooring and ornamental plate racks. Stairs rise to the first floor landing with carpeted stairs and stair rods, a built-in understairs storage cupboard, double glazed window to the side, central heating radiator and doors leading off to the ground floor living spaces.

To the right hand side of the hallway is a lovely open plan lounge/diner with double aspect double glazed windows and French doors into the conservatory. The focal point of the room is a brick fireplace with a dual fuel log burner and quarry tiled hearth, central heating radiators and laminate flooring. The breakfast kitchen is fitted with a range of base and eye level units with oak doors and granite worktops, one and a quarter bowl stainless steel sink unit with mixer tap, tiled splashbacks, built-in double oven, electric hob with extractor hood over, integrated dishwasher, coved ceiling, double glazed window to the side, central heating radiator, double glazed French doors to the conservatory, quarry tiled floor and built-in pantry. The conservatory runs along the rear of the property with double glazed windows providing lovely views over the rear garden, tiled floor, wall lighting and power connected, window to the side and door into a rear lobby. The lobby gives access to the side of the property and to a brick-built utility/laundry cupboard with plumbing for a washing machine. There is also a separate WC fitted with a wash hand basin, window to the rear, full height ceramic tiling and wall mounted cupboards.

On the first floor, stairs lead a landing with a double glazed window to the front, access to the loft space, doors off to the bedroom, bathroom and the WC. The bathroom is fitted with a corner bath, pedestal wash basin, ceramic tiling, chrome heated towel rail, window to the side and extractor fan. The WC is in a separate room with a window to the rear. All the bedrooms are double in size starting with bedroom one which has built-in wardrobes, window to the front and central heating radiator. Bedroom two has a double glazed window overlooking the rear garden, vanity wash basin and central heating radiator. Bedroom three has a double glazed window to the side, built-in wardrobes and dressing table, and wood flooring.

Outside, the property is located in an elevated position with raised well stocked front garden, driveway and second parking space to the side. There is gated access to the rear garden. The garden is divided into two sections with the first section being extremely private and comprises paved patio leading onto a lawn with shrub borders. Gated access leads through to a vegetable garden with fruit bushes and vegetable plots. There is also a timber garden shed. Finally, the large garage to the side of the property has power and lighting connected, loft storage and a courtesy door to the rear.

Agents note: There are covenants appertaining to this property, a copy of the Land Registry Title is available to view upon request.

Tenure: Freehold (purchasers are advised to satisfy themselves as to the tenure via their legal representative).

Property construction: Standard. Parking: Drive & garage.

Electricity supply: Mains. Water supply: Mains.

Sewerage: Mains. Heating: Mains.

(Purchasers are advised to satisfy themselves as to their suitability).

Broadb and type: TBC - See Ofcom link for speed: https://checker.ofcom.org.uk/

Mobile signal/coverage: See Ofcom link https://checker.ofcom.org.uk/

Local Authority/Tax Band: Derby City Council / Tax Band D

Useful Websites: www.gov.uk/government/organisations/environment-agency

www.derby.gov.uk
Our Ref: JGA/22052024




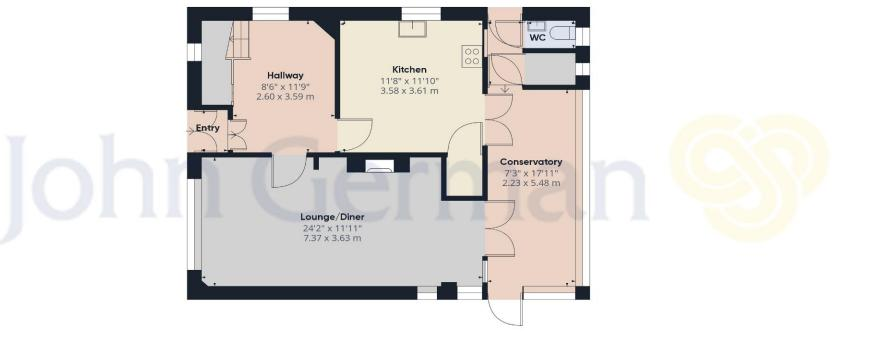










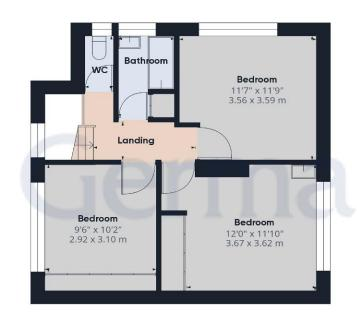


John German 🧐

Approximate total area⁽¹⁾

1257.46 ft² 116.82 m²

Ground Floor



(1) Excluding balconies and terraces

While every attempt has been made to ensure accuracy, all measurements are approximate, not to scale. This floor plan is for illustrative purposes only.

GIRAFFE360

Floor 1























Agents' Notes

These particulars do not constitute an offer or a contract neither do they form part of an offer or contract. The vendor does not make or give and Messrs. John German nor any person employed has any authority to make or give any representation or warranty, written or oral, in relation to this property. Whilst we endeavour to make our sales details accurate and reliable, if there is any point which is of particular importance to you, please contact the office and we will be pleased to check the information for you, particularly if contemplating travelling some distance to view the property. None of the services or appliances to the property have been tested and any prospective purchasers should satisfy themselves as to their adequacy prior to committing themselves to purchase.

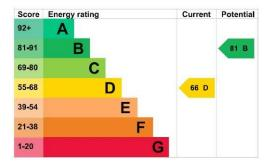
Referral Fees

Mortgage Services - We routinely refer all clients to APR Money Limited. It is your decision whether you choose to deal with APR Money Limited. In making that decision, you should know that we receive on average £60 per referral from APR Money Limited.

Conveyancing Services - If we refer clients to recommended conveyancers, it is your decision whether you choose to deal with this conveyancer. In making that decision, you should know that we receive on average £150 per referral.

Survey Services - If we refer clients to recommended surveyors, it is your decision whether you choose to deal with this surveyor. In making that decision, you should know that we receive up to £90 per referral.

The property information provided by John German Estate Agents Ltd is based on enquiries made of the vendor and from information available in the public domain. If there is any point on which you require further clarification, please contact the office and we will be pleased to check the information for you, particularly if contemplating travelling some distance to view the property. Please note if your enquiry is of a legal or structural nature, we advise you to seek advice from a qualified professional in their relevant field.



John German Suite 3, The Mill, Lodge Lane, Derby, Derbyshire, DE13HB 01332 943818 derby@johngerman.co.uk

Ashbourne | Ashby de la Zouch | Barton under Needwood Burton upon Trent | Derby | East Leake | Lichfield Loughborough | Stafford | Uttoxeter

JohnGerman.co.uk Sales and Lettings Agent

John German 💖

