

















Plots 23, & 24 Guide Price £330,000 Freehold Each



PLOTS 23 (3), & 24 (1), Spalding Way, Chelmondiston, Ipswich, Suffolk, IP9 1FL

SUMMARY

Nestled in a beautiful hamlet-like setting within an area of outstanding natural beauty in the desirable Suffolk peninsular village of Chelmondiston, enjoying elevated far reaching panoramic views over fields, woodland, and the river Orwell, lies this highly anticipated new development of sixteen desirable premium homes for sale. Stylish designs and thoughtful architecture compliments the surroundings, and striking contemporary interiors finished to excellent standards provide comfortable, modern living spaces. Available, is a selection of types and styles of residence with parking and/or garaging which await firsttime occupation, ranging from two-bedroom semidetached houses, three-bedroom detached bungalows, and superior three and four-bedroom detached houses. With prices from £330,000 to £750,00, there is an exclusive new home to suit a variety of living styles and budgets. Offering exceptional river-side walks to Woolverstone Marina and Pin Mill's Butt & Oyster, and with convenient links to The Royal Hospital School, Ipswich High School, Alton Reservoir and local marinas and yacht clubs for those with maritime interests, this countryside escape offers diversity for everyone to enjoy.

Contact us now and we would be delighted to assist your exciting property journey further and move you, we can also help if you have your own home to sell first. And why not take advantage of our offer of a £50 John Lewis voucher (subject to terms and conditions) and buy yourself a moving-in treat.

1, & 3, SPALDING WAY

Numbers 1, & 3, Spalding Way are adjoined semidetached houses. The accommodation in each comprises; hallway, kitchen, living room and cloakroom on the ground floor with landing, two double bedrooms, en-suite and bathroom on the first floor. Each property has off-road parking.

PRICES

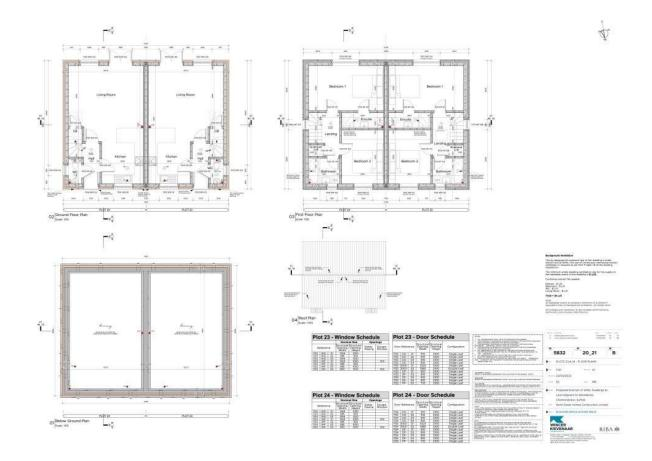
PLOT 23 - 3, Spalding Way, Chelmondiston, IP9 1FL Guide Price £330,000 Freehold.

PLOT 24 - 1, Spalding Way, Chelmondiston, IP9 1FL Guide Price £330,000 Freehold.









AGENTS NOTE

The main price, computer-generated main image, and main floor plan image promoted in this advert are for Plots 23 & 24 which relate to numbers 1 & 3, Spalding Way. Various additional computer-generated images are of street scenes of the development in general. The main price shown is for each individual property.

UTILITIES

Air source heat pump connected to wet system radiators. Mains drainage and water supply to be connected.

COUNCIL TAX

To be confirmed.

NEW HOME WARRANTY

A 10-year Build-Zone New Home Warranty backed by AXA Insurance Company has been indicated. Full details are available on request.

ESTATE SERVICE CHARGE PROPOSAL

An annual estate service charge of approximately £451.25 per property is proposed by Red Rock Property

Management. A full breakdown of this charge is available on request.

ESTIMATED COMPLETION TIME

We are advised July/August 2024.

DIRECTIONS

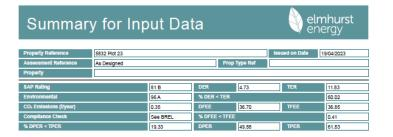
From the A12/A14 intersection at Copdock Ipswich, head easterly along the A12 towards Felixstowe and Lowestoft, in 1.7 miles take exit 56 onto the A137 towards Ipswich Central, in 0.2 miles at the roundabout take the first exit onto the A137, in 0.8 miles at the roundabout take the second exit onto the B1456 The Strand towards Chelmondiston and Shotley, follow the road and in 4.4 miles turn left onto Woodlands, in 170 yards turn left onto Woodlands, follow the road around the green and take the second left exit keeping on Woodlands, at the end of the close Spalding Way is found on the left hand-side.

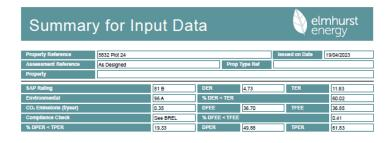
CONSUMER PROTECTION REGULATIONS 2008

Your Ipswich Ltd has not tested any electrical items, appliances, plumbing or heating systems and therefore cannot testify that they are operational. These particulars are set out as a general outline only for the guidance of potential purchasers or tenants and do not constitute an offer or contract. Photographs are not necessarily comprehensive or current and all descriptions, dimensions, references to condition necessary permissions for use and occupation and other details are given in good faith and believed to be correct but should not be relied upon as

statements of, or representations of, fact. Intending purchasers or tenants must satisfy themselves by inspection or otherwise as to the correctness of each of them. We have taken steps to comply with Consumer Protection Regulations 2008, which require both the seller and their agent to disclose anything, within their knowledge, that would affect the buying decision of the average consumer. If there are any aspects of this property that you wish to clarify before arranging an appointment to view or considering an offer to purchase, please contact us and we will make every effort to be of assistance.

Your Ipswich Ltd, as part of their service to both vendor and purchaser, offer assistance to arrange mortgage and insurance policies, legal services, energy performance certificates, and the valuation and sale of any property relating to any purchaser connected to this transaction. Your Ipswich Ltd confirms they will not prefer one purchaser above another solely because he/she has agreed to accept the offer of any other service from Your Ipswich Ltd. Referral commission (where received) is in the range of £60 to £200.











VIEWING STRICTLY BY APPOINTMENT THROUGH YOUR IPSWICH LTD

01473 289333 www.your-ipswich.co.uk







125 Dale Hall Lane, Ipswich, IP1 4LS Email: sales@your-ipswich.co.uk

Registered office: 125 Dale Hall Lane, Ipswich, IP1 4LS.