

Plots 8 (35), 9 (33), & 14 (23), Spalding Way, Chelmondiston, Ipswich, Suffolk, IP9 1FL

Plots 8, 9, & 14 From Guide Price £490,000 Freehold Each



# Plots 8 (35), 9 (33), & 14 (23), Spalding Way, Chelmondiston, Ipswich, Suffolk, IP9 1FL

#### **SUMMARY**

Nestled in a beautiful hamlet-like setting within an area of outstanding natural beauty in the desirable Suffolk peninsular village of Chelmondiston, enjoying elevated far reaching panoramic views over fields, woodland, and the river Orwell, lies this highly anticipated new development of sixteen desirable premium homes for sale. Stylish designs and thoughtful architecture compliment the surroundings, and striking contemporary interiors finished to excellent standards provide comfortable, modern living spaces. Available, is a selection of types and styles of residence with parking and/or garaging which await first-time occupation, ranging from twobedroom semi-detached houses, three-bedroom detached bungalows, and superior three and four-bedroom detached houses. With prices from £330,000 to £750,00, there is an exclusive new home to suit a variety of living styles and budgets. Offering exceptional river-side walks to Woolverstone Marina and Pin Mill's Butt & Oyster, and with convenient links to The Royal Hospital School, Ipswich High School, Alton Reservoir and local marinas and yacht clubs for those with maritime interests, this countryside escape offers diversity for everyone to enjoy.

Contact us now and we would be delighted to assist your exciting property journey further and move you, we can also help if you have your own home to sell first. And why not take advantage of our offer of a £50 John Lewis voucher (subject to terms and conditions) and buy yourself a moving-in treat.

## **TYPE OF PROPERTY & ACCOMMODATION**

Numbers 23, 33, & 35, Spalding Way are three bedroom detached houses with off-road parking and garage. The accommodation in each comprises; hallway, kitchen, dining room, living room and cloakroom on the ground floor with landing, three bedrooms, en-suite, dressing room and family bathroom on the first floor.

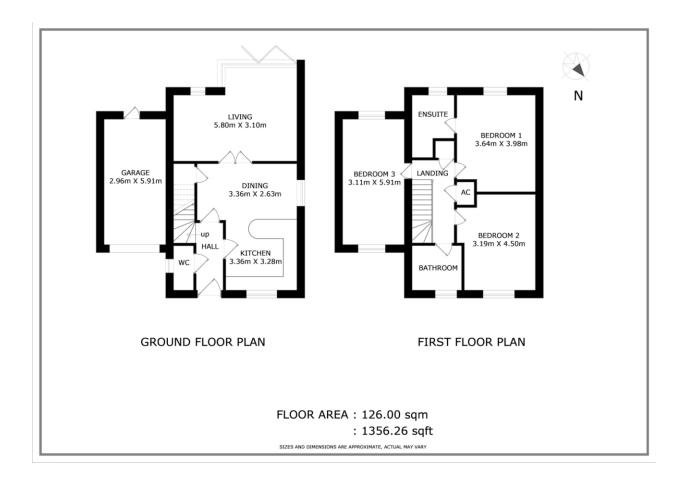
#### **PRICES**

PLOT 8 - 35, Spalding Way, Chelmondiston, IP9 1FL Guide Price £499,000 Freehold.
PLOT 9 - 33, Spalding Way, Chelmondiston, IP9 1FL Guide Price £499,000 Freehold.
PLOT 14 - 23, Spalding Way, Chelmondiston, IP9 1FL Guide Price £490,000 Freehold.









#### **AGENTS NOTE**

The main price, computer-generated main image, and main floor plan image promoted in this advert are for Plot 8, which relate to number 35, Spalding Way. Various additional computer-generated images are of similar example homes which are available at the prices indicated within in this advert, and street scenes of the development in general.

#### **UTILITIES**

Air source heat pump connected to wet system radiators. Mains drainage and water supply to be connected.

#### **COUNCIL TAX**

To be confirmed.

#### **NEW HOME WARRANTY**

A 10-year Build-Zone New Home Warranty backed by AXA Insurance Company has been indicated. Full details are available on request.

## **ESTATE SERVICE CHARGE PROPOSAL**

An annual estate service charge of approximately £451.25 per property is proposed by Red Rock Property Management. A full breakdown of this charge is available on request.

#### **ESTIMATED COMPLETION TIME**

We are advised Plots 8 & 9 September/October 2024 & Plot 14 July/August 2024.

#### **DIRECTIONS**

From the A12/A14 intersection at Copdock Ipswich, head easterly along the A12 towards Felixstowe and Lowestoft, in 1.7 miles take exit 56 onto the A137 towards Ipswich Central, in 0.2 miles at the roundabout take the first exit onto the A137, in 0.8 miles at the roundabout take the second exit onto the B1456 The Strand towards Chelmondiston and Shotley, follow the road and in 4.4 miles turn left onto Woodlands, in 170 yards turn left onto Woodlands, follow the road around the green and take the second left exit keeping on Woodlands, at the end of the close Spalding Way is found on the left hand-side.

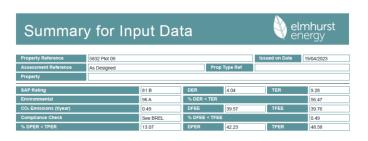
#### **CONSUMER PROTECTION REGULATIONS 2008**

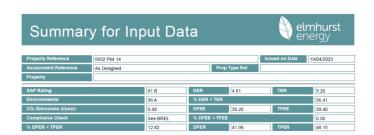
Your Ipswich Ltd has not tested any electrical items, appliances, plumbing or heating systems and therefore cannot testify that they are operational. These particulars are set out as a general outline only for the guidance of potential purchasers or tenants and do not constitute an offer or contract. Photographs are not necessarily comprehensive or current and all descriptions, dimensions, references to condition necessary permissions for use and occupation and other details are given in good faith and believed to be correct but should not be relied upon as statements of, or representations of, fact. Intending purchasers or tenants must satisfy themselves by inspection or otherwise as to the correctness of each of them. We have taken steps to comply with Consumer Protection Regulations 2008, which require

both the seller and their agent to disdose anything, within their knowledge, that would affect the buying decision of the average consumer. If there are any aspects of this property that you wish to clarify before arranging an appointment to view or considering an offer to purchase, please contact us and we will make every effort to be of assistance.

Your Ipswich Ltd, as part of their service to both vendor and purchaser, offer assistance to arrange mortgage and insurance policies, legal services, energy performance certificates, and the valuation and sale of any property relating to any purchaser connected to this transaction. Your Ipswich Ltd confirms they will not prefer one purchaser above another solely because he/she has agreed to accept the offer of any other service from Your Ipswich Ltd. Referral commission (where received) is in the range of £60 to £200.

Summary for Input Data					<b>elmhurst</b> energy	
Property Reference Assessment Reference	5832 Plot 08 As Designed					19/04/2023
Property SAP Rating		81 B	DER	4.01	TER	9.20
Environmental CO <sub>2</sub> Emissions (t/year)		96 A 0.48	% DER < TER DFEE 39.20		TFEE	56.41 39.40
Compliance Check % DPER < TPER		See BREL 12.82	% DFEE < TFEE DPER 41.98		TPER	0.50 48.15











# VIEWING STRICTLY BY APPOINTMENT THROUGH YOUR IPSWICH LTD

01473 289333 www.your-ipswich.co.uk







125 Dale Hall Lane, Ipswich, IP1 4LS Email: sales@your-ipswich.co.uk

Registered office: 125 Dale Hall Lane, Ipswich, IP1 4LS.