

SPALDING RESIDENTIAL: 01775 766766 www.longstaff.com



# 11 Westmoreland Road, Moulton PE12 6PU

- 3/4 Bedroom House
- Conservatory, Recently Refitted Bathroom
- Full UPVC Double Glazed Windows, Doors and Fascias
- Gas Central Heating (Boiler Replaced in 2021)

# £289,000 Freehold

Superbly presented 3/4 bedroom detached property situated in popular village location of Moulton. Superbly presented accommodation comprising lounge diner, conservatory, breakfast kitchen, utility, cloakroom, bedroom 4/games room, 3 bedrooms and recently refitted bathroom. Off road parking, enclosed rear garden. Gas central heating (new boiler 2021)

SPALDING 01775 766766 GRANTHAM 01476 565371 BOURNE 01778 420406





# **ACCOMMODATION**

Open porch with obscured UPVC double glazed door with matching obscured full length glazed panel to the side leading into:

# **ENTRANCE HALLWAY**

5' 11" x 12' 6" (1.82m x 3.83m) Skimmed and coved ceiling, centre light point, smoke alarm, radiator, BT point, solid oak flooring, staircase rising to first floor, solid oak glazed door into:

# LOUNGE

12' 4" x 15' 0" (3.77m x 4.59m) UPVC double glazed window to the front elevation, skimmed and coved ceiling, centre light point, double radiator, TV point, solid oak flooring, square arch into:

# **DINING ROOM**

9' 9" x 11' 6" (2.99m x 3.51m) UPVC double glazed French doors to the rear elevation leading into Conservatory, skimmed and coved ceiling, centre light point, solid oak glazed door into Kitchen, solid oak flooring, radiator.











#### **CONSERVATORY**

9' 3" x 10' 4" (2.84m x 3.16m) UPVC construction, heat resistant polycarbonate roof, solid oak flooring, 2 radiators.

From the Entrance Hallway a solid oak glazed door leads into:

#### KITCHEN BREAKFAST ROOM

8' 6" x 11' 10" (2.60m x 3.62m) UPVC double glazed window to the rear elevation, coved ceiling, strip lighting, double radiator, fitted vinyl plank flooring. Fitted with a wide range of base and eye level units, work surfaces over, tiled splashbacks, built-in Lamona ceramic hob, stainless steel Lamona fan assisted double oven, inset sink with mixer tap, under cabinet lighting, opening into:

# **INNER LOBBY**

3' 7" x 4' 5" (1.10m x 1.37m) Skimmed ceiling, centre light point, part wood panelling, vinyl plank flooring, open archway into:

# **UTILITY ROOM**

5' 10" x 8' 9" (1.80m x 2.69m) UPVC double glazed window to the rear elevation, centre light point, wall mounted electric wall heater, part tiled walls, fitted base unit and worktop over, inset stainless steel sink with taps, tiled splashback, plumbing and space for washing machine, space for tumble dryer, door into:

# **CLOAKROOM**

3' 6"  $\times$  3' 5" (1.08m  $\times$  1.05m) Obscured UPVC double glazed window to the side elevation, skimmed and coved ceiling, centre light point, vinyl plank flooring, part tiled walls, fitted with a two piece suite comprising corner wash hand basin with taps and low level WC.

From the Inner Hallway into:

# GAMES ROOM/BEDROOM 4 (PREVIOUS GARAGE)

 $8'\ 0''\ x\ 11'\ 9''\ (2.46m\ x\ 3.59m)$  UPVC double glazed window to the side elevation, skimmed ceiling, inset LED lighting, wall mounted electric heater, storage cupboard off housing gas meter, wall mounted electric consumer unit board.

From the Entrance Hallway the staircase rises to:


# FIRST FLOOR GALLERIED LANDING

7' 7" x 9' 1" (2.32m x 2.78m) UPVC double glazed window to the side elevation, coved ceiling, centre light point, access to loft space, vent for dehumidifier into loft, door into:









# **BEDROOM 1**

10' 11" x 14' 1" (3.35m x 4.31m) UPVC double glazed window to the front elevation, coved and textured ceiling, centre light point, radiator.

# **BEDROOM 2**

11' 2" x 12' 7" (3.42m x 3.86m) UPVC double glazed window to the rear elevation, coved ceiling, centre light point, radiator, storage cupboard off housing Vailliant gas combination boiler (installed 2021).

#### **BEDROOM 3**

7' 6" x 7' 9" (2.30m x 2.38m) UPVC double glazed window to the front elevation, skimmed and coved ceiling, centre light point, radiator, TV point, telephone point.

# **FAMILY BATHROOM (RECENTLY REFITTED)**

6' 7" x 7' 5" (2.03m x 2.27m) Obscured UPVC double glazed window to the rear elevation, skimmed and coved ceiling, extractor fan, wall mounted full length heated graphite towel rail, tiled flooring, fitted with a three piece suite comprising low level WC, pedestal wash hand basin with rainfall shower mixer tap, 'P' shaped bath with rainfall mixer tap with shower screen and thermostatic shower over with rainfall shower head.

# **EXTERIOR**

The front garden is laid to lawn with raised shrub borders. There is a gravelled and concrete driveway providing multiple off-road parking. Side access into rear garden. 6 external electric sockets, electric car charging point and lighting. Wooden side access gate with paved pathways cold water tap and lighting leading into:

# **REAR GARDEN**

Gravelled and raised shrub borders, decking, external lighting, wooden garden shed, lighting.

# **GARAGE**

As previously mentioned has been part converted into a Games Room/Bedroom but has a space of 1.38m x 2.50m with an up and over door.









# **GENERAL NOTE**

The Energy Performance Certificate is still valid but since the inspection was carried out the dehumidifier for air circulation has been put in the loft and also the boiler was replaced in 2021.

# **DIRECTIONS**


From Spalding proceed in an easterly direction along the A151 Holbeach Road and continue for around 3.5 miles to the village of Moulton. Turn right into Bell Lane proceed into the centre of the village and tum right across into Broad Lane. After passing the Primary School turn right into Westmoreland Road and then immediately left and the property is situated on the left hand side.

# **AMENITIES**

The centre of the village of Moulton is within easy walking distance and offers the John Harrox Primary School, All Saints Church, a Public House, Post Office and General Stores, Doctors Surgery, Fish and Chip Shop, Butchers, Community Centre, Historic Working Windmill and Hairdressing Salon. The market towns of Holbeach and Spalding are each approximately 4 miles away and both offer shopping, banking, leisure and commercial facilities. Spalding also has a railway station and the city of Peterborough is approximately 22 miles to the South offering a fast train link with London Kings Cross minimum journey time 50 minutes.







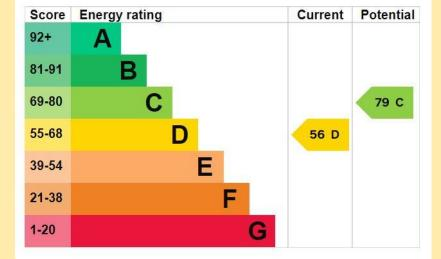
# THINKING OF SELLING YOUR HOME?

If you are thinking of selling, we offer free market advice and appraisal throughout South Lincolnshire and we will be pleased to assist









#### **TENURE** Freehold

#### **SERVICES** All Mains

# **COUNCIL TAX BAND C**

#### **LOCAL AUTHORITIES**

South Holland District Council 01775 761161 Anglian Water Services Ltd. 0800 919155 Lincolnshire County Council 01522 552222

#### PARTICULARS CONTENT

R. Longstaff & Co LLP, their dients and any joint agents a ccept no responsibility for any statement that may be made in these particulars. They do not form part of any offer or contract and must not be relied upon as statements or representations of fact. They are not authorised to make or give any representations or warranties in relation to the property either here or elsewhere, either on their own behalf or on behalf of their dient(s) or otherwise. All areas, measurements or distances are approximate.. Floor plans are provided for illustrative purposes only and are not necessarily to scale. All text, photographs and plans are for guidance only and are not necessarily comprehensive. It should not be assumed that the property has all necessary planning, building regulation or other consents, and no guarantee is given for any apparatus, services, equipment or facilities, being connected nor in working order. Purchasers must satisfy themselves of these by inspection or otherwise.

#### Ref: S11476

Viewings are to be a rranged by prior appointment. We make every effort to produce accurate and reliable details but if there are any particular points you would like to discuss prior to making your inspection, please contact our office. We suggest you contact us to check the availability of this property prior to travelling to the area in any case.

#### **ADDRESS**

R. Longstaff & Co LLP. 5 New Road Spalding Lincolnshire PE11 1BS

### CONTACT

T: 01775 766766 E: s palding@longs taff.com www.longs taff.com









