

## Park Road

## Poulton-Le-Fylde

Nestled in a desirable location, this charming 2 bedroom mid-terraced property is a rare find on the market, boasting a convenient no onward chain status. Upon entering this abode, you are greeted with an entrance vestibule leading to a hallway, flowing seamlessly into the inviting lounge, dining room, and wellequipped kitchen. The first floor presents two generous double bedrooms, one of which features fitted wardrobes, complemented by a 4-piece suite bathroom. Situated in close proximity to the vibrant Poulton-le-Fylde town centre, residents can enjoy easy access to an array of local amenities.

Outside, the property offers a low maintenance yard to the rear, providing a private outdoor space perfect for al fresco dining or relaxing in the sunshine. Further enhancing the property's appeal, a convenient garage located at the rear offers secure parking and additional storage options. With such a well-rounded package, this property is a truly enticing opportunity for those seeking a cosy retreat in a sought-after location.

Council Tax band: B


Tenure: Freehold

- Entrance vestibule, Hallway, Lounge, Dining Room, Kitchen
- 2 Double Bedrooms, one with fitted wardrobes, 4 piece suite Bathroom
- Garage to the rear
- Within close proximity to Poulton-le-Fylde town centre

**Front Garden** 

Yard to the rear

Single Garage to the rear







Entrance vestibule 3' 10" x 3' 9" (1.16m x 1.15m)

Hallway 10' 2" x 3' 9" (3.11m x 1.14m)

**Lounge** 11' 9" x 10' 7" (3.58m x 3.23m)

**Dining Room** 11' 11" x 13' 4" (3.63m x 4.07m)

Kitchen

9' 6" x 8' 4" (2.90m x 2.55m)








**Landing** 7' 4" x 5' 7" (2.24m x 1.71m)


**Bedroom 1** 11' 9" x 14' 10" (3.57m x 4.52m)

**Bedroom 2** 11' 11" x 7' 7" (3.62m x 2.31m)

**Bathroom** 8' 9" x 8' 2" (2.67m x 2.49m)







## Stephen Tew Estate Agents

Stephen Tew Estate Agents, 132 Highfield Road - FY4 2HH

01253 401111

info@stephentew.co.uk

www.stephentew.co.uk





