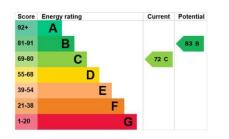



DIRECTIONS

From the centre of Dalton-in-Furness proceed along Market Street turning left onto Abbey Road and then first left up Cemetery Hill. Proceeding up Cemetery Hill which joins Newton Road. Continue along Newton Road and number 65 is on the left after the turning into Stainton Drive just before the cross roads.

The property can be found by using the following approximate "What Three Words"

https://what3words.com/rebel.mystified.seating





Estate Agency Act 1979

These particulars, whilst believed to be accurate, are set out for guidance only and do not constitute any part of an offer or contract - intending purchasers or tenants should not rely on them as statements or representations of fact, but must satisfy themselves by inspection or otherwise as to their accuracy. No person in the employment of JH Homes has the authority to make any representation or warranty in relation to the property. All electrical appliances mentioned, power points or heating systems have not been tested by this office and therefore cannot be guaranteed to be in working order. All measurements are approximate in these details



TENURE: Freehold

COUNCIL TAX: D

LOCAL AUTHORITY: Westmorland & Furness Council

SERVICES: Mains drainage, gas, water and electricity are all connected.









65 Newton Road,

Dalton-in-Furness, LA15 8XG

For more information call 01229 445004 2 New Market Street Ulverston Cumbria LA12 7LN www.jhhomes.net or contact@jhhomes.net



£325,000





Modern detached family home situated in a pleasing and prominent location towards the end of Newton Road in Dalton-in-Furness. Beautifully presented both inside and out by the current owners who have occupied the property for many years and are reluctantly now selling due to relocation. Spacious accommodation comprising of porch, hall, cloakroom, lounge, dining room, kitchen, sunroom and to the first floor four bedrooms, master with ensuite and a family bathroom. Attractive, well tended gardens to both the front and rear, driveway and garage accessed from Scales Close. Complete with gas central heating system, uPVC double glazing and offers an excellent home with versatile accommodation suited to a range of buyers including the family purchaser. Early internal inspection of this property is highly recommended to appreciate this excellent home which is offered with no upper chain.



Accessed through a feature PVC mahogany shaded front door with arched pattern glass pane opening into:

PORCH

UPVC double glazed windows to front and side with fitted blinds, tiled floor, inset light to ceiling and modern wooden glazed door into:

ENTRANCE HALL

Engineered wood flooring, radiator, stairs to first floor with an open area under and modern wooden internal doors to cloakroom, lounge and meters cupboard.

wc

4'11" x 7'6" (1.5m x 2.29m)

Two piece suite comprising of wash hand basin inset to tiled surface with storage cupboard underneath and mirror over and dual flush WC. Radiator and coat hooks to the wall.

LOUNGE

15'0" x 12'5" (4.58m x 3.78m)

Central stone fireplace with mantlepiece, hearth and feature electric fire, radiator uPVC double glazed bow window with deep sill and blind offeringa lovely aspect onto the garden and beyond Newton Rd onto farmland opposite. Coving to ceiling, inset lights to ceiling, engineered wood flooring and open archway to dining room.

DINING ROOM

12'5" x 11'0" (3.78m x 3.35m) Engineered wood flooring, set of PVC double glazed mahogany shaded patio

doors overlooking and accessing the attractive rear garden. Inset lights to ceiling, coving to ceiling, radiator and modern wooden glazed door to kitchen.

KITCHEN 12'5" x 8'11" (3.78m x 2.73m)

Fitted with a range of base, wall and drawer units with cream work surface over incorporating one and a half bowl sink and drainer with swan necked mixer tap and tiling to the upstands. Integrated appliances include AEG induction hob with cooker filter hood over, Belling electric double oven and grill, built in Neff larder fridge with ice box and Bosch dishwasher. Recess and plumbing for automatic washing machine, coving to ceiling and tile effect vinyl flooring. UPVC double glazed window and modern wooden glazed door to sunroom.

SUN ROOM

11'0" x 8'2" (3.34m x 2.50m)

PVC sliding door with double glazed insert giving access to patio and offering a lovely aspect beyond onto the adjacent farmland. Further PVC door to side giving access to garden, two wall light points and coving to ceiling.

FIRST FLOOR LANDING

Turn at the three quarter landing with uPVC double glazed pattern glass window and access to main landing area. Modern white panel doors to bedrooms, bathroom and loft access. Boiler cupboard housing Worcester Bosch boiler for the heating and hot water systems with shelving for airing purposes.

BEDROOM

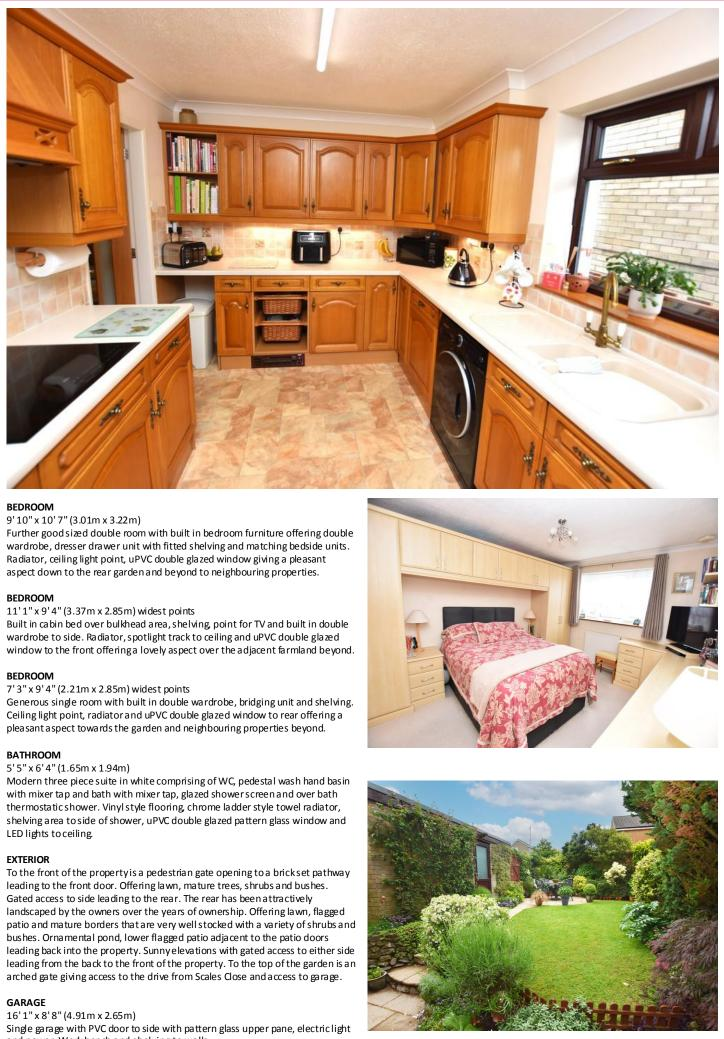
14'1" x 10'7" (4.30m x 3.22m)

Double room comprehensively fitted with furniture comprising of wardrobes, bridging unit, bedside cabinets and dresser drawer units. Radiator, ceiling light point and uPVC double glazed window to front giving a lovely aspect over the adjacent farmland. Door to ensuite shower room.

ENSUITE

3'2" x 7'6" (0.95m x 2.30m)

An attractive modern facility comprising of glazed shower cubicle with tiled surround and thermostatic shower, wash hand basin inset to vanity unit with storage cupboards to side and WC with push button flush. UPVC double glazed window, extractor fan and spot lights.



and power. Work bench and shelving to walls,