

THE STORY OF Richmond House Ashill, Norfolk

SOWERBYS



Richmond House

5 Granary Fields, Ashill, Norfolk, IP25 7BN

Built in 2013 by Esteemed Norfolk Builders Four Generously Sized Receptions Striking Central Staircase Hall Double-Aspect Light-Filled Rooms Six Bedrooms Integral Annexe Potential (STP) Gated Entrance and Ample Parking Acre of Landscaped Gardens (STMS)



SOWERBYS WATTON OFFICE 01953 884522 watton@sowerbys.com













A new home is just the beginning

SOWERBYS

Richmond House, an exquisite six-bedroom residence constructed in 2003 by esteemed Norfolk builders, stands as a testament to unparalleled quality. This home boasts a grand facade, abundant living space, meticulously landscaped gardens spanning an acre (STMS), and the potential for a seamlessly integrated integral annexe.

Enter luxury through the striking reception hall, where a sweeping central staircase leads to a galleried landing, setting a grand tone for the entire estate. Four main reception rooms, a south-facing conservatory, and a high-quality kitchen with space for a breakfast table or centre island further elevate the living experience. Two downstairs cloakrooms, a utility room, and direct access to the double garage complete the ground floor's offerings.


Ascending the staircase, the first-floor landing provides not only a graceful surround but also convenient storage. The six bedrooms, bathed in natural light from double-aspect windows, include two with en-suites and two additional bathrooms. The principal bedroom stands out with twin walk-in wardrobes, adding to the opulence of this residence.

The potential annexe, with its own ground floor entrance, comprises two bedrooms, a bathroom, and a spacious second landing that could serve as a dedicated sitting area.













...six bedrooms, bathed in natural light from double aspect windows...



A new home is just the beginning

SOWERBYS







SOWERBYS

A new home is just the beginning





Regrettably, the current owners bid farewell to this truly beautiful property, leaving behind a home that seamlessly blends spaciousness and sophistication. To fully appreciate the exceptional offerings of Richmond House, we highly recommend scheduling a viewing. A residence of this calibre is a rare find, perfect for those seeking a blend of luxury and practicality.







SOWERBYS




...a blend of luxury and practicality.

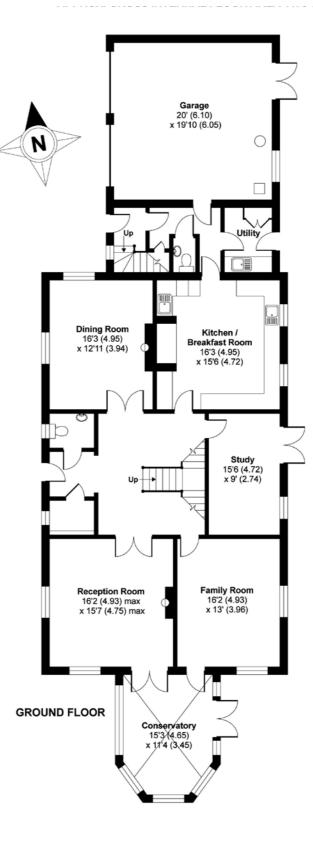


A new home is just the beginning





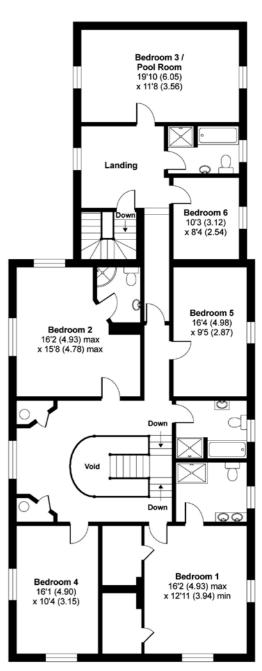




Whilst every attempt has been made to ensure the accuracy of the floor plan contained here, measurements of doors, windows, rooms and any other items are approximate and no responsibility is taken for any error, omission, or mis-statement. This plan is for illustrative purposes only and should be used as such by any prospective purchaser or tenant. The services, systems and appliances shown have not been tested and no guarantee as to their operability or efficiency can be given. Copyright V360 Ltd 2023 | www.houseviz.com

A new home is just the beginning

SOWERBYS



FIRST FLOOR

Ashill A MID-NORFOLLK VILLAGE TO CALL HOME

Testled between the market towns of Swaffham and **Watton for convenience**, Ashill is the epitome of mid-Norfolk living.

The village is quaint, the road through meanders alongside cottages, a community centre and village pub.

The parish church of St Nicholas peers over the wall. Dating back to the 14th century, the church stands close to a group of houses that form the oldest part of the village.

The thriving, historic market town of Swaffham offers an extensive range of local amenities including a Waitrose, Tesco, Asda, further shops, pubs and restaurants, three doctors surgeries and primary, secondary and higher schools together with a variety of leisure and sports activities, including an excellent Golf Club. The town has an extremely popular Saturday market and many interesting historic buildings including the parish church and 'The Buttercross'.

In each direction a different taste of Fen-land lifestyle calls to be enjoyed. To the west, Hanseatic King's Lynn sits on the River Great Ouse with direct rail link to London and Cambridge.

Royal Sandringham Estate sits just outside the port town and beyond, the shores of the sought-after north Norfolk curve around the coast. years. Around 25 miles east, the cathedral city of Norwich offers an abundance of stores.

Leaving field views behind, Thetford forest lies south on the border to Suffolk.









Note from the Vendor



SERVICES CONNECTED Mains water and electricity. Oil fired central heating. Drainage via shared treatment plant.

> COUNCIL TAX Band F.

ENERGY EFFICIENCY RATING

To be confirmed. To retrieve the Energy Performance Certificate for this property please visit https://find-energycertificate.digital.communities.gov.uk/find-a-certificate/search-by-reference-number and enter in the reference number above. Alternatively, the full certificate can be obtained through Sowerbys.

> TENURE Freehold.

LOCATION What3words: ///applauded.migrants.pothole

AGENT'S NOTE Gazebo and lamp post are not for sale.

These particulars and measurements whilst believed to be accurate, are set out as a general outline only for guidance and do not constitute any part of an offer or contract. Intending purchasers should not rely on them as statements of representation of fact, but must satisfy themselves by inspection or otherwise as to their accuracy. No person in this firm's employment has the authority to make or give representation or warranty in respect of the property.

SOWERBYS



"Richmond House is a grand home with an abundance of space and versatility to suit your families needs."



SOWERBYS

To mark our 30th anniversary year, we're making a donation to these Norfolk charities every time we sell a home





Mind Norfolk and Waveney





Sowerbys Estate Agents Limited is a company registered in England and Wales, company no: 05668606. Registered office 54 Westgate, Hunstanton, Norfolk, PE36 5EL





