

TWO AND THREE BEDROOM SHARED OWNERSHIP HOMES

DISCOVER CONNECTED LIVING

Marketing and Sa domovohomes.cd





WELCOME TO COPPICE HILL

"

Life at Coppice Hill combines a charming village life with contemporary connected living. The Bedfordshire village of Houghton Regis is home to Coppice Hill, a contemporary new development consisting of 31 stylish two and three bedroom homes available with Shared Ownership.

Handily placed between Milton Keynes and London, with Luton on the doorstep, Coppice Hill consists of superbly designed family homes in a beautiful countryside setting.

Homeowners at Coppice Hill can enjoy relaxing with ease in the spacious living areas, while bedrooms are a haven at the end of a busy day. Whether it is the sunshine flooding in during the daytime or getting cosy on the sofa at night, these modern homes are perfect for family living.

The green open spaces surrounding the development provide places where children can play, run and explore.

Life at Coppice Hill offers an incredible opportunity to live in a village setting with an abundance of facilities on your doorstep.

PERFECTLY PLACED FOR WORK AND LEISURE

With excellent links by road, rail and air, Coppice Hill is in a prime position for travel into London, Milton Keynes or the surrounding areas. Situated minutes from the M1. Houghton Regis offers easy access to some of the country's beautiful towns, cities and countryside.

The village of Houghton Regis has plenty of shops to suit your day-to-day needs, including a Morrisons, while nearby Dunstable offers a wider selection of supermarkets including; Tesco, Sainsbury's and Asda. The charming countryside location is just five miles from Luton town

centre with its wealth of shops, restaurants and convenient transport links.

You'll also be surrounded by some of the country's most striking Areas of Outstanding Beauty, including Chilterns Hills, where walkers can meander amongst the meadow grassland and wild flowers with its abundance of wildlife, including over 20 species of butterflies.

All of this can be enjoyed with the added benefit of a location that offers a plethora of choice when it comes to education, with Tithe Farm Primary School and Houghton Regis Primary School, in close proximity.



SITE LAYOUT NORTH

The characterful homes at Coppice Hill are bordered by glorious green open spaces, providing you with endless opportunities to enjoy the great outdoors.

Carefully designed to complement their surroundings, each home is filled with natural light and benefits from flexible, open-plan living spaces which lend themselves both to entertaining and relaxing



Shared Ownership Plots 1-8, 28-30 & 299-301 3 Bedroom House

Shared Ownership Plots 13-15, 24-27, 41 & 42, 149-154 & 313 & 314 2 Bedroom House

BPHA Affordable Rent



Sigma Private Rent

Developer Outright Sales

SS

Bin Collection Point

Sub Station



SITE LAYOUT SOUTH

This stunning new destination combines traditional architecture with sophisticated interiors to create a beautiful collection of new homes designed to suit every lifestyle.

With its countryside location, large open spaces, beautiful landscaping and strong sense of community, Coppice Hill offers the very best of living.

Shared Ownership Plots 1-8, 28-30 & 299-301 3 Bedroom House

Shared Ownership Plots 13-15, 24-27, 41 & 42, 149-154 & 313 & 314 2 Bedroom House

BPHA Affordable Rent



Sigma Private Rent

Developer Outright Sales

SS

Bin Collection Point

Sub Station



N. 2. 30

200



171



THE GRANTHAM

PLOTS 1 & 301



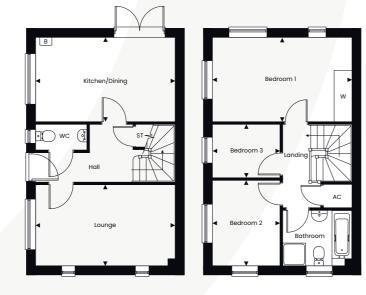
LOUNGE 4.86m x 2.82m 15'09" x 9'03"

KITCHEN/DINING 4.81m x 2.92m 15'08" x 9'06"

BEDROOM 1 4.86m x 2.95m 15'09" x 9'07"

BEDROOM 2 3.00m x 2.37m 9'08" x 7'08"

BEDROOM 3 2.37m x 1.86m 7'08" x 6'01"



GROUND FLOOR

FIRST FLOOR

THE WEAVER PLOTS 2, 299 & 300





GROUND FLOOR

FIRST FLOOR

4.85m x 2.65m 15'09" x 8'07"

4.75m x 2.77m 15'06" x 9'01"

3.16m x 2.60m 10'04" x 8'05"

2.16m x 2.05m 7'01" x 6'07"

LOUNGE 4.83m x 3.01m 15'08" x 9'09"

KITCHEN/DINING

BEDROOM 1

BEDROOM 2

BEDROOM 3

THE NEW STAMFORD

PLOTS 3, 4, 5, 6, 7, 8, 28, 29 & 30



LOUNGE/DINING 4.92m x 3.91m 16'01" x 12'08"

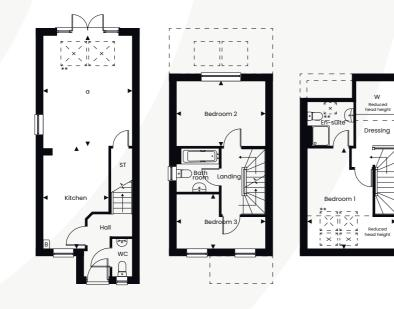
KITCHEN* 4.62m x 2.90m 15'02" x 9'05"

BEDROOM 1* 4.43m x 3.96m 14'05" x 13'00"

BEDROOM 2 3.96m x 2.91m 13'00" x 9'05"

BEDROOM 3* 3.96m x 2.42m 13'00" x 7'09"

*Max measurement taken **Roof windows

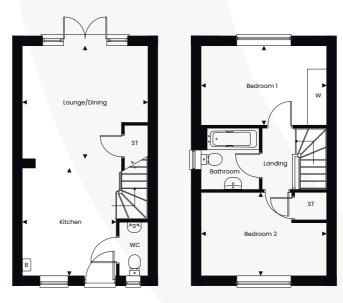


GROUND FLOOR FIRST FLOOR SECOND FLOOR

THE IRWELL

PLOTS 13, 14, 15, 24, 25, 26, 27, 41, 42, 149, 150, 151, 152, 153, 154, 313 & 314





GROUND FLOOR

FIRST FLOOR

LOUNGE/DINING

3.54m x 3.07m 11'06" x 10'01"

4.05m x 3.55m 13'03" x 11'06"

KITCHEN

BEDROOM 1

*Max measurement taken

4.05m x 2.58m 13'03" x 8'05"

BEDROOM 2* 4.06m x 2.71m 13'03" x 8'09"

SPECIFICATION

KITCHEN

Hacienda Platinum kitchen cupboards (with white carcass)

Everest Black worktop

Zanussi electric oven, electric hob and chimney hood

Stainless steel splash back

White Metro wall tiles to parts of the kitchen

Sun bleached Oak 3372 vinyl flooring

Spaces for fridge freezer," washing machine and dishwasher (appliances not provided)

BATHROOM

Thermostatic shower over bath

Ensuite with shower cubicle to select plots (New Stamford house type only)

Glass shower screen

Chrome heated towel rail

China Blanco wall tiles to wet areas

Sun bleached Oak 3372 vinyl flooring

GENERAL

'Smokestack' carpets to dry areas

Gas central heating

Burglar alarm provided

Fitted mirrored wardrobe to bedroom one

NHBC Warranty

Turf to back garden

Rotary dryer and outside tap provided

Two car spaces with each property

*Irwell house type only space for free standing under counter fridge and freezer. Spaces to be measured on completion of the homes. All specification is subject to change.



THE OPTION YOU NEVER KNEW EXISTED

Shared Ownership enables you to buy an initial share of a property and pay a subsidised rent on the rest, meaning you can get into home ownership in manageable stages and don't take on more of a financial commitment than you can afford.

If buying a home seems out of reach, Shared Ownership* could be the answer and offers a great alternative to renting.

Initial shares of between 25%-75%^{**} of our properties are available, you will pay a subsidised rent on the remaining share. Shares offered on the homes are based on a business need. In the future you can purchase further shares in your home,^{***} or sell your share and move on.

EXAMPLE BASED ON A TWO BEDROOM HOUSE****



*Price based on a 2 bedroom house. **Shares offered are based on business need. ***Some properties are restricted to the level of share you can purchase. ****Example only.

Kerry Gaylor and her partner James were living with his parents in Bedford for more than two years in a bid to save enough money to buy their own home.

The couple soon discovered that Shared Ownership would be the only way they could afford the home they desired. Within six months of looking for a Shared Ownership home, the couple moved into their spacious three-bedroom, three-storey home in St Neots, Cambridgeshire.

Without Shared Ownership we would never have been able to afford a house of this size. Domovo were really accommodating, and the process was really easy.

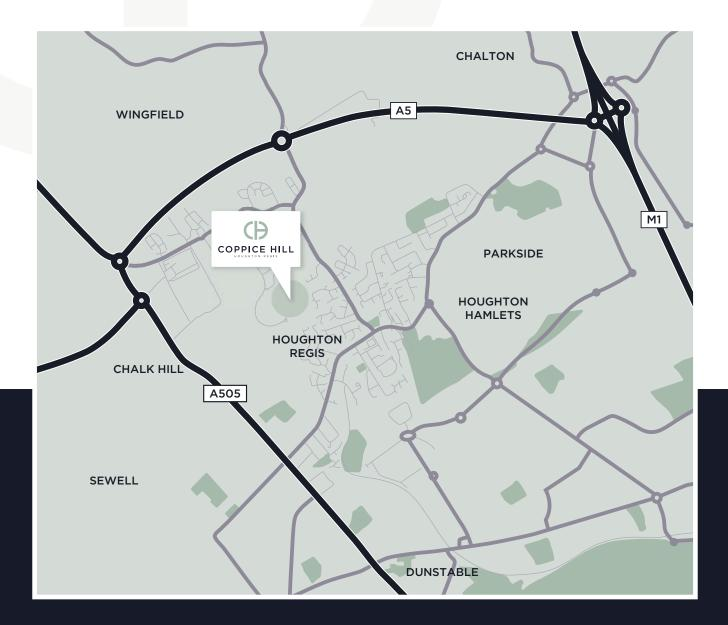
40% SHARE - £108,000 60% SHARE - £162,000

Buy a share of the property between 25-75% Pay rent on the share you don't own



COPPICE HILL, OFF TEASEL CRESCENT, THORN ROAD, HOUGHTON REGIS, LU5 6SF

01234 674070 | SALES@DOMOVOHOMES.CO.UK





Disclaimer: Whilst we endeavour to make our property details accurate and reliable, these particulars are set out as a general outline only for the guidance of intended purchasers or lessees and do not constitute as a full or part offer or contract. Other details are given without responsibility and intending purchasers or tenants should not rely on them as statements or representations of fact but must satisfy themselves by inspection or otherwise as to the correctness of them. The purchaser is advised to obtain verification from their Solicitor or Surveyor to their own satisfaction.