THOMAS BROWN

ESTATES



6 Charterhouse Road, Orpington, BR6 9EL Offers IEO: £800,000

- 4 Double Bedroom Extended Semi-Detached House
- Well Located for Orpington & Chelsfield Stations
- 2 Reception Rooms, Sun Room
- Sought After South Orpington Location










Thomas Brown Estates are delighted to offer this rare to the market, very well presented and extended four double bedroom semi-detached property situated towards the bottom of the ever popular Charterhouse Road in South Orpington, conveniently located within walking distance of Orpington & Chelsfield Stations, as well as local schools and the High Street. The accommodation on offer comprises: entrance porch and hallway, lounge, dining room, sun room, kitchen/breakfast room and a WC to the ground floor. To the first floor there is a large landing giving access to four double be drooms and an executive family bathroom with feature freestanding bath and walk in shower. Externally there is a mature rear garden mainly laid to lawn with a patio perfect for alfresco dining and entertaining. There is a driveway to the front for numerous vehicles and a tandem garage to the side. Although the property boasts a strong floor space already, STPP there is fantastic potential to extend further across the rear, convert the garage and/or into the loft space if required. Please call Thomas Brown Estates to arrange an appointment to view to fully appreciate the quality of location and property on offer.









ENTRANCE PORCH

French doors and opaque window to front.

ENTRANCE HALL

Opa que door to front, unders tairs storage cupboard, exposed floorboards, ra dia tor.

LOUNGE

 $14'\ 0" \times 12'\ 02"$ (4.27m x 3.71m) French doors to rear, exposed floorboards , radia tor.

DINING ROOM

 $13' \ 0" \ x \ 12' \ 11" \ (3.96m \ x \ 3.94m)$ Window to front, exposed floorboards, radiator.

KITCHEN/BREAKFAST ROOM

22' 02" x 7' 10" (6.76m x 2.39m) Range of matching wall and base units with worktops over, stainless steel sink and drainer, space for cooker, space for fridge/freezer, space for washing machine, space for tumble dryer, space for dishwasher, space for table and chairs, window to rear and side, opaque door to side, wood effect flooring, radiator.

SUN ROOM

 $10' \ 11'' \ x \ 5' \ 01'' \ (3.33m \ x \ 1.55m)$ Sliding doors to rear, wood effect flooring.

CLOAKROOM

Low level WC, wash hand basin, opaque window to side, tiled flooring.

STAIRS TO FIRST FLOOR LANDING

Carpet.

BEDROOM

13' 0" x 12' 11" (3.96m x 3.94m) Window to front, carpet, radiator.

BEDROOM

13' 11" x 11' 07" (4.24m x 3.53m) Window to rear, carpet, radiator.

BEDROOM

15' 01" x 7' 05" (4.6m x 2.26m) Built in wardrobe, two windows to front, carpet, radiator.

BEDROOM

 10° 07" x 7° 11" (3.23m x 2.41m) Window to rear, carpet, radiator.

BATHROOM

Low level WC, wash hand basin in vanity unit, freestanding bath with shower attachment, walk-in shower with rainforest head and shower attachment, opaque window to rear, underfloor heating, radiator.

OTHER BENEFITS INCLUDE:

GARDEN

 75° 0" x 30° 0" (22.86m x 9.14m) Patio area with restlaid to lawn, mature shrubs .

FRONT GARDEN/ OFF STREET PARKING

Drive, laid to lawn, mature shrubs.

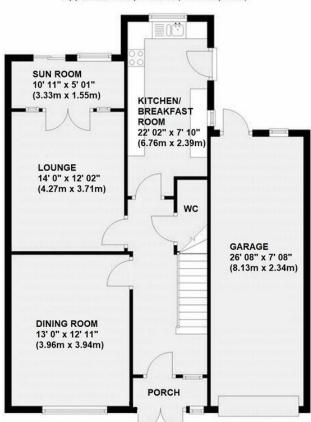
GARAGE

 26° 08" x 7° 08" (8.13m x 2.34m) Up and over door to front, window and door to rear.

CENTRAL HEATING SYSTEM

Ground Floor

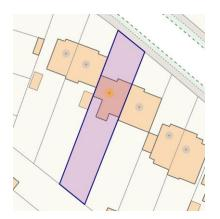
Approx. 84.3 sq. metres (907.0 sq. feet)



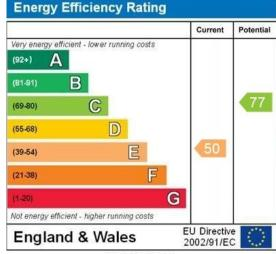
First Floor Approx. 72.0 sq. metres (775.0 sq. feet) BEDROOM 13' 11" x 11' 07" (4.24m x 3.53m) BEDROOM 13' 0" x 12' 11" (3.96m x 3.94m) BEDROOM 15' 01" x 7' 05" (4.6m x 2.26m)

Total area: approx. 156.3 sq. metres (1681.9 sq. feet)

This plan is for general layout guidance and may not be to scale.



Construction: Standard
Council Tax Band: F
Tenure: Freehold



WWW.EPC4U.COM

No statement in these details is to be relied upon as representation of fact, and purchasers should satisfy themselves by inspection or otherwise as to the accuracy of the statements contained within. These details do not constitute any part of any offer or contract. Thomas Brown Estates and their employees and agents do not have any authority to give warranty or representation whatsoever in respect of this property. These details and all statements herein are provided without any responsibility on the part of Thomas Brown Estates or the vendors.

Thomas Brown Estates have not tested the equipment or central heating system mentioned in these particulars and the purchasers are advised to satisfy themselves as to the working order and condition.

Measurements: Great care is taken when measuring, but measurements should not be relied upon for ordering carpets, equipment, etc.

The Laws of copyright protect this material. The Owner of the copyright is Thomas Brown Estates. This property sheet forms part of our database, and is protected by the database right and copyright laws. No unauthorised copying or distribution without permission.

Registered Office: Lawrence & Co, 94 Brook Street, Erith, DA8 1JF. Registered in England no. 6048974

Sat: 8am – 5pm Sun: 10am – 4pm

