# THOMAS BROWN

**ESTATES** 



# 7 Pinewood Close, Orpington, BR6 8BB

- 3 Bedroom, 2 Bathroom Semi-Detached Bungalow
- Potential to Extend Further into Loft Space (STPP)

# Asking Price: £635,000

- Well Located for Orpington Station
- Situated in a Quiet Close











Thomas Brown Estates are delighted to offer this side and rear extended, very well presented three bedroom two bathroom semi-detached bungalow,

boasting fantastic potential to extend further into the loft space (STPP) and is situated in a convenient location for Orpington High Street and Station. The property is one of only nine in this quiet close and comprises: entrance hallway, three bedrooms with the master benefitting from an en-suite shower room, family bathroom, extended lounge/dining room, modern fitted kitchen and a large sun room that spans the rear of the property. Externally there is a driveway to the front, garage to the side and a secluded rear garden. Pinewood Close is very well located for local schools including Darrick Wood, Petts Wood & Orpington Stations as well as both High Streets and local bus routes. Internal viewing is highly recommended. Please call Thomas Brown Estates to arrange an appointment to view to fully appreciate the fantastic location on offer.









### **ENTRANCE HALL**

Double glazed door to front, loft access, engineered wood flooring, radiator.

# LOUNGE/DINER

23' 06" x 11' 10" (7.16m x 3.61m) Feature fireplace, double glazed French door and panels to sun room, Velux roof window, engineered wood flooring, two radiators.

### SUN ROOM

23'  $04'' \times 8' 0'' (7.11m \times 2.44m)$  Double glazed window to rear, double glazed window to side, double glazed French door to rear, tiled flooring, two radiators.

#### **KITCHEN**

13' 0" x 9' 7" (3.96m x 2.92m) Range of matching wall and base units with worktops over, sink and drainer, integrated oven, integrated hob with extractor over, integrated fridge, integrated washing machine, integrated dishwasher, tiled splashback, double glazed window to rear, double glazed window to sun room, double glazed door to garden, tiled flooring.

#### BEDROOM 1

 $13' 02" \times 11' 0"$  (4.01m x 3.35m) (measured into bay) Double glazed bay window to front, laminate flooring, radiator.

### **EN-SUITE**

Low level WC, pedestal wash hand basin, shower cubicle, double glazed window to side, extractor fan, tiled walls, tiled flooring.

### BEDROOM 2

12' 11" x 11' 0" (3.94m x 3.35m) (plus recess 2' 09 x 1' 03) Double glazed window to side, laminate flooring, radiator.

# BEDROOM 3

 $10' \ 03" \ x \ 10' \ 02"$  (3.12m x 3.1m) Double glazed window to front, laminate flooring, radiator.

## BATHROO M

Low level WC, pedestal wash hand basin, bath with shower over, double glazed window to side, extractor fan, tiled walls, tiled flooring, heated towel rail.

# OTHER BENEFITS INCLUDE:

# **GARDEN**

(L-shaped) Patio area with rest laid to lawn, mature shrubs/trees, side access.

## OFF STREET PARKING

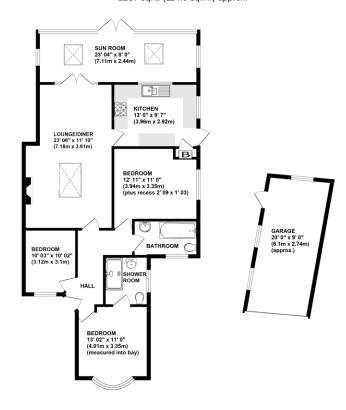
# **GARAGE**

 $20' \ 0" \ x \ 9' \ 0"$  (6.1m x 2.74m) (approx.) Up and over door, power and light.

### DOUBLE GLAZING

# CENTRAL HEATING SYSTEM

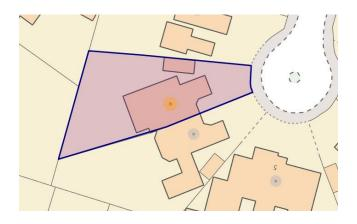
#### GROUND FLOOR 1237 sq.ft. (114.9 sq.m.) approx.



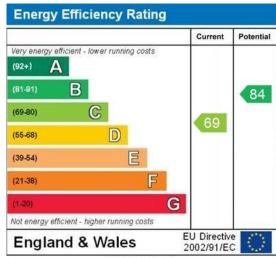
TOTAL FLOOR AREA: 1237 sq.ft. (114.9 sq.m.) approx.

Whitst overy afterept has been made be ensure the causage of the footpion contained here, measurements of above, window, command with yeither them are approximate and or in organizability to listen to any error.

Total contained to the contained of the contai



Construction: Standard
Council Tax Band: D
Tenure: Freehold



WWW.EPC4U.COM

No statement in these details is to be relied upon as representation of fact, and purchasers should satisfy themselves by inspection or otherwise as to the accuracy of the statements contained within. These details do not constitute any part of any offer or contract. Thomas Brown Estates and their employees and agents do not have any authority to give warranty or representation whatsoever in respect of this property. These details and all statements herein are provided without any responsibility on the part of Thomas Brown Estates or the vendors.

Thomas Brown Estates have not tested the equipment or central heating system mentioned in these particulars and the purchasers are advised to satisfy themselves as to the working order and condition.

Measurements: Great care is taken when measuring, but measurements should not be relied upon for ordering carpets, equipment, etc.

The Laws of copyright protect this material. The Owner of the copyright is Thomas Brown Estates. This property sheet forms part of our database, and is protected by the database right and copyright laws. No unauthorised copying or distribution without permission.

Registered Office: Lawrence & Co, 94 Brook Street, Erith, DA8 1JF. Registered in England no. 6048974

285 High Street Orpington Kent BR6 0NN www.thomasbrownestates.co.uk sales@thomasbrownestates.co.uk

01689 884444

Telephones Manned: Mon-Fri: 8am – 8pm

Sat: 8am – 5pm Sun: 10am – 4pm

