THOMAS BROWN



11 Meadow View, Orpington, BR5 3EJ


- 2/3 Bedroom Mid Terrace Victorian House
- Well Located for Local Shops & St. Mary Cray Station

Asking Price: £350,000

- Open Plan Lounge/Dining Room
- Off Street Parking











Property Description

Thomas Brown Estates are delighted to offer this two/three bedroom mid terrace Victorian property located within easy walking distance of St. Mary Cray Station and Nugent Shopping Centre. The accommodation on offer comprises: entrance porch, open plan lounge/dining room, fitted kitchen, shower room and a lean-to, to the ground floor. To the first floor there is a landing giving access to two double bedrooms and a potential third bedroom/cot room (accessed via bedroom 2). Externally there is a good size rear garden and off street parking for one to the front (with additional parking for two vehicles in the retail car park opposite). Meadow View is well located for local schools, shops, bus routes and St. Mary Cray mainline station. Internal viewing is highly recommended. Please call Thomas Brown Estate Agents in Orpington to arrange a viewing.









ENTRANCE PORCH

Door to front, opaque panels to front and side.

LOUNGE/DINER

23' 04" x 12' 02" (7.11m x 3.71m) Fitted storage, opaque door to front, laminate flooring, radiator.

KITCHEN

9' 01" x 6' 10" (2.77m x 2.08m) Range of matching wall and base units with worktops over, stainless steel sink and drainer, integrated oven, integrated gas hob, space for washing machine, space for dishwasher, double glazed window to side, vinyl flooring.

LEAN-TO Door to rear, space for tumble dryer.

SHOWER ROOM

Low level WC, wash hand basin, shower cubicle, double glazed window to rear, tiled flooring, heated towel rail.

STAIRS Wooden stairs.

BEDROOM 1

12' 06" x 10' 02" (3.81m x 3.1m) Double glazed window to front, laminate flooring, radiator.

BEDROOM 2

12' 08" x 12' 07" (3.86m x 3.84m) (measured at maximum) Double glazed window to rear, laminate flooring, radiator.

COT ROOM/STUDY/BEDROOM 3

9' 01" x 7' 01" (2.77m x 2.16m) (accessed via bedroom 2) Double glazed window to rear, laminate flooring, radiator.

OTHER BENEFITS INCLUDE:

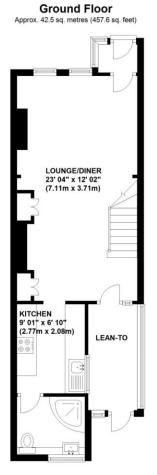
GARDEN

65' 0" (19.81m) Patio area with rest laid to lawn, mature flowerbeds, rear access.

OFF STREET PARKING

DOUBLE GLAZING

CENTRAL HEATING SYSTEM

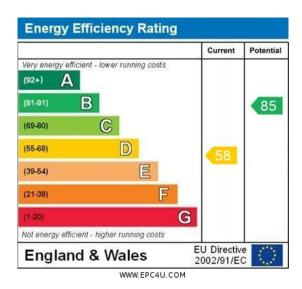




Total area: approx. 74.9 sq. metres (805.9 sq. feet)



Construction: Standard Council Tax Band: C Tenure: Freehold



No statement in these details is to be relied upon as representation of fact, and purchasers should satisfy themselves by inspection or otherwise as to the accuracy of the statements contained within. These details do not constitute any part of any offer or contract. Thomas Brown Estates and their employees and agents do not have any authority to give warranty or representation whatsoever in respect of this property. These details and all statements herein are provided without any responsibility on the part of Thomas Brown Estates or the vendors.

Thomas Brown Estates have not tested the equipment or central heating system mentioned in these particulars and the purchasers are advised to satisfy themselves as to the working order and condition.

Measurements: Great care is taken when measuring, but measurements should not be relied upon for ordering carpets, equipment, etc. The Laws of copyright protect this material. The Owner of the copyright is Thomas Brown Estates. This property sheet for ms part of our database, and is protected by the database right and copyright laws. No unauthorised copying or distribution without permission.

Registered Office: Lawrence & Co, 94 Brook Street, Erith, D A8 1JF. Registered in England no. 6048974

285 High Street Orpington Kent BR6 0NN www.thomasbrownestates.co.uk sales@thomasbrownestates.co.uk 01689 884444 Telephones Manned: Mon-Fri: 8am – 8pm Sat: 8am – 5pm Sun: 10am – 4pm

