Complete Property Services Property Brochure

Key information for buyers



Spinners End Drive, Cradley Heath



£325,000











Page 1: Overview

Pages 2-7: Photos

Page 8: Map & Nearby

Page 9: EPC & Floor Plan

Key Facts



Property Type

Detached



Bedrooms

2



Bathrooms







































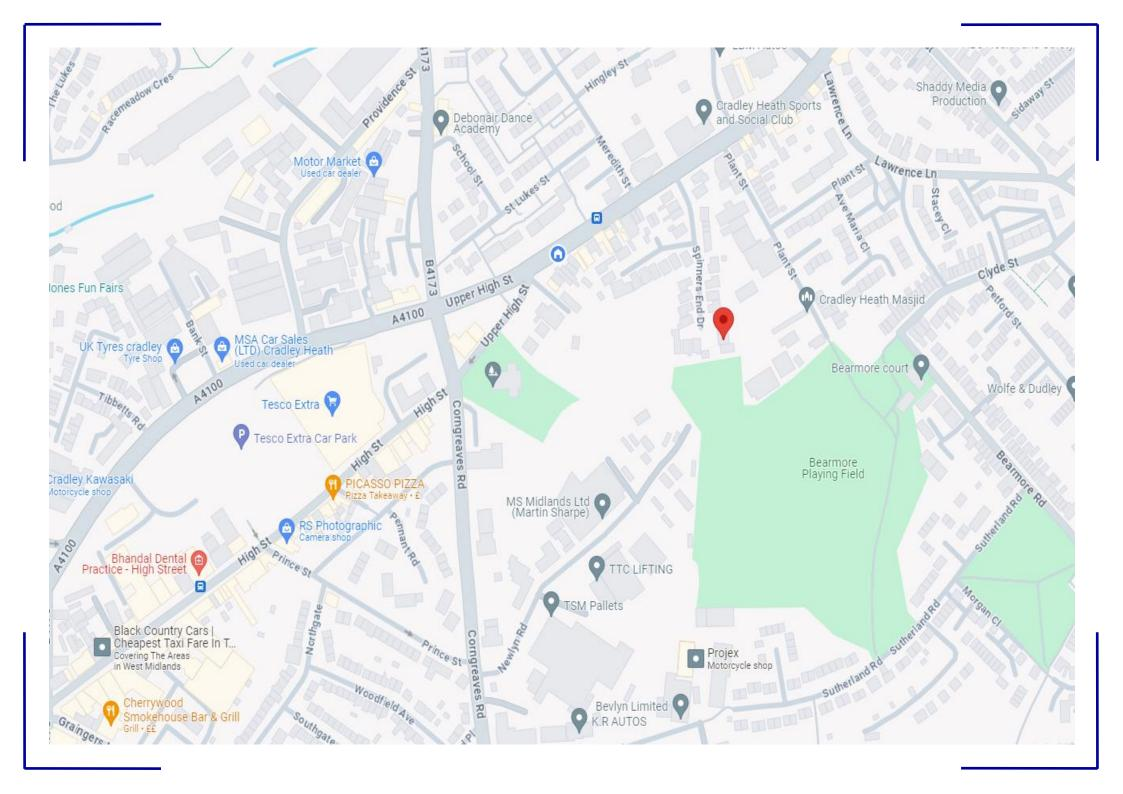








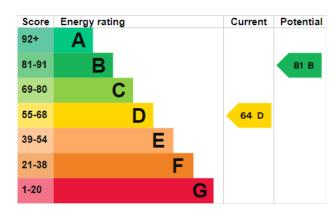




Energy rating and score

This property's energy rating is D. It has the potential to be B.

See how to improve this property's energy efficiency.

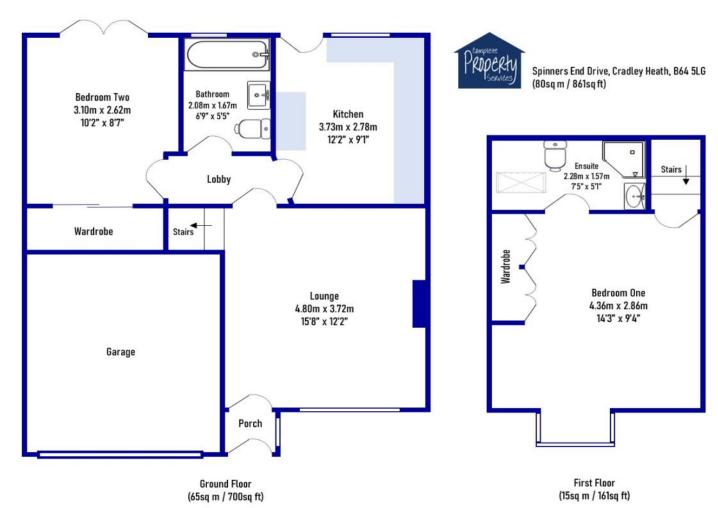


The graph shows this property's current and potential energy rating.

Properties get a rating from A (best) to G (worst) and a score. The better the rating and score, the lower your energy bills are likely to be.

For properties in England and Wales:

- · the average energy rating is D
- the average energy score is 60



Whilst every attempt has been made by Complete Property Services to ensure the accuracy of the floorplan contained here, measurements of doors, windows, rooms and any other items are approximate, and no responsibility is taken for any error, omission or mis-statement. The services, systems and appliances shown have not been tested and no guarantee as to their operability or efficiency can be given.