



Top Side Sheffield, S35 8RD

£875 PCM

www.cruciblehomes.co.uk

f 9 🔊 🔀

Overview

2 Bedroom Cottage

Eighteenth Century period style features

Off road parking Enclosed rear garden AVAILABLE NOW

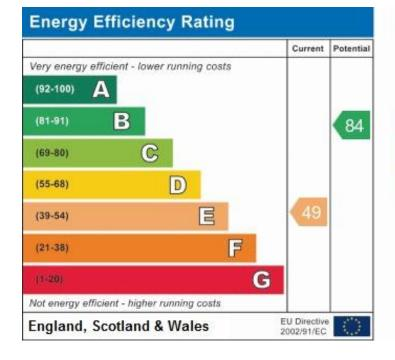


Description

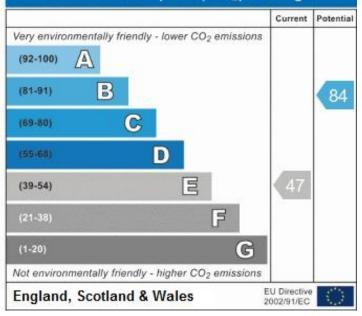
** INCLUDES WATER RATES ** A unique opportunity has risen to rent this two bedroom cottage which dates from the eighteenth century and has period style features. Having undergone a programme of refurbishment by the land lord the property has double glazing and a gas fired central heating system. Outside is off road parking and a well presented enclosed garden. Pets considered.



f 9 🛛 🛗

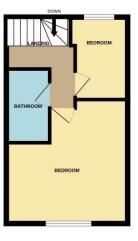


Environmental Impact (CO₂) Rating



GROUND FLOOR 296 sq.ft. (27.5 sq.m.) approx.





1ST FLOOR 296 sq.ft. (27.5 sq.m.) approx.

TOTAL FLOOR AREA : 592 sq.ft. (55.0 sq.m.) approx. While every attempt has been made to ensure the accusacy of the hospitar contained inter, measurements of doors, without can and any other than a paportaina and to interpret the patients of the any more properties pathware to the second and the second a





www.cruciblehomes.co.uk

f 9 🖻 🛗