Sresi Wembley Park

Making home ownership possible



SO Resi is a new way of making home ownership possible for more people. You buy a share of your home, with a lower deposit, smaller mortgage and monthly payment on the rest.

SO Resi redefines Shared Ownership by making everything clear and uncomplicated, so you understand how it all works at every stage, before and after you buy. Our SO Resi homeowners are important to us and we aim to build strong, lasting relationships by being here to answer your questions in language that makes sense.

SO Resi by Metropolitan Thames Valley is a not-for-profit housing association. For over fifty years we've been building good quality, affordable new homes and managing them well. By doing that, we've been helping to create communities where people are proud and happy to live.

Cosmopolitan living

Discover a desirable new collection of 79 high-quality one, two and three bedroom homes in two landmark new buildings, offering stunning views and an inspiring lifestyle.

With private outdoor space for every home, the stylish, energy efficient apartments at SO Resi Wembley Park set a new high in contemporary living at the heart of north-west London's cultural hotspot. Enjoy living life to the full with world-class entertainment, restaurants, shopping, sport, culture and over 1,000 acres of nature close by.

Central London is just a 12-minute connection from nearby Wembley Park station, with fast links to the Elizabeth Line. Perfectly placed, these homes are ideal for those looking for the warm embrace of a local neighbourhood with all the advantages of the city life at hand.

Find peace and pace at SO Resi Wembley Park.



A new collection of 1, 2 and 3 bedroom Shared Ownership apartments





Outstanding views across the Wembley skyline

erated image for illustrative purposes only. Customers should not rely on this image

A world-class location


Vibrant, diverse Wembley Park has been transformed into a world-class destination, offering a booming cultural and leisure scene, great shopping choices, international fine dining and a rich nightlife, all set among peaceful, reenergising open green spaces and gardens.

With Wembley Stadium, the OVO Arena and Boxpark Wembley just minutes from home, making memories at unmissable entertainment and sporting events is a breeze. Shopping is sorted too, with Wembley Park retail centre and the London Designer Outlet only minutes away for fashion hits – not to mention the lively Wembley Park food market and great local shops offering gourmet ingredients. For families, schools in the area have strong Ofsted ratings and Wembley leisure centre is perfect for fun and fitness.

Super-fast connections to Central London from Wembley Park underground station make both commuting and exploring central London a breeze, while new green transport and cycling routes locally enhance modern flexible lifestyles. Perfect for exploring the gorgeous green space, calming water and fresh air all around. Try Wembley Park, Union Park and the natural havens of nearby Fryent Country Park and the Welsh Harp Reservoir whenever outdoor activities and restorative leisure time call.



Victorian Wembley Park was originally developed into a pleasure and events destination for urban Londoners in the 1890s



WEMBLEY PARK

Wembley Park Station

Starlight Express at Wembley Park Theatre

Wembley Stadium

Never miss another moment of highprofile modern culture or sport. With this world-renowned venue practically around the corner, you can be part of the action and energy, whatever the event.

12 minutes

London Designer Outlet

An idyll for fashion icons, this retail destination is one of London's most wellkept secrets. Those 'where did you get it' finds can be yours as soon as they land, so you can styleset way ahead of the rest.

4 minutes

Boxpark

Buzzy vibes from over 20 world food stalls, craft beer and cocktails with soundtracks from local DJs, plus breakout fun in the PLAY area makes London's largest Boxpark a regular stop for locals.

7 minutes

Fryent Country Park

Among 260 green acres, you'll discover a surviving area of traditional Middlesex countryside and much more. Look for the Saxon track, spot rare plants or just breathe and relax by the hilltop fishpond.





Brent Cross Shopping Centre

Enjoy destination shopping at North London's classic retail centre. Featuring favourites including Apple, Zara, M&S, Waitrose, Boots, a John Lewis and Fenwicks - and with free parking allday long, there's almost no reason to shop anywhere else.

Welsh Harp Reservoir

Sail, windsurf and canoe at the 170-acre green-blue space filled with wetlands and wildlife. Wander waterside trails through woodlands and along a country lane that's part of London's Cycle Network.

32 minutes

15 minutes

Development overview

This contemporary collection of 79 high-quality 1, 2 and 3-bedroom apartments is part of the remarkable regeneration transforming this legendary neighbourhood into one of north-west London's most desirable destinations.

Comprising of two landmark buildings, the development's elegant lines are complemented by light-filled interiors with access to private outdoor space for every apartment. **Energy efficiency has been considered a priority**, as has security and privacy.

Residents benefit from secure cycle parking, a growing cycling and pedestrian network, plus direct access to Wembley Park's many amenities, opportunities and experiences.

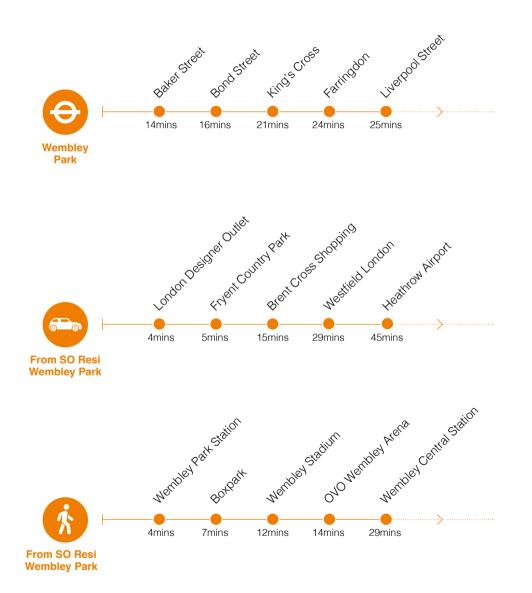
Set between beautifully landscaped gardens, the development offers residents stunning views over Wembley and its famous arch, together with distant views over Central London and beyond.

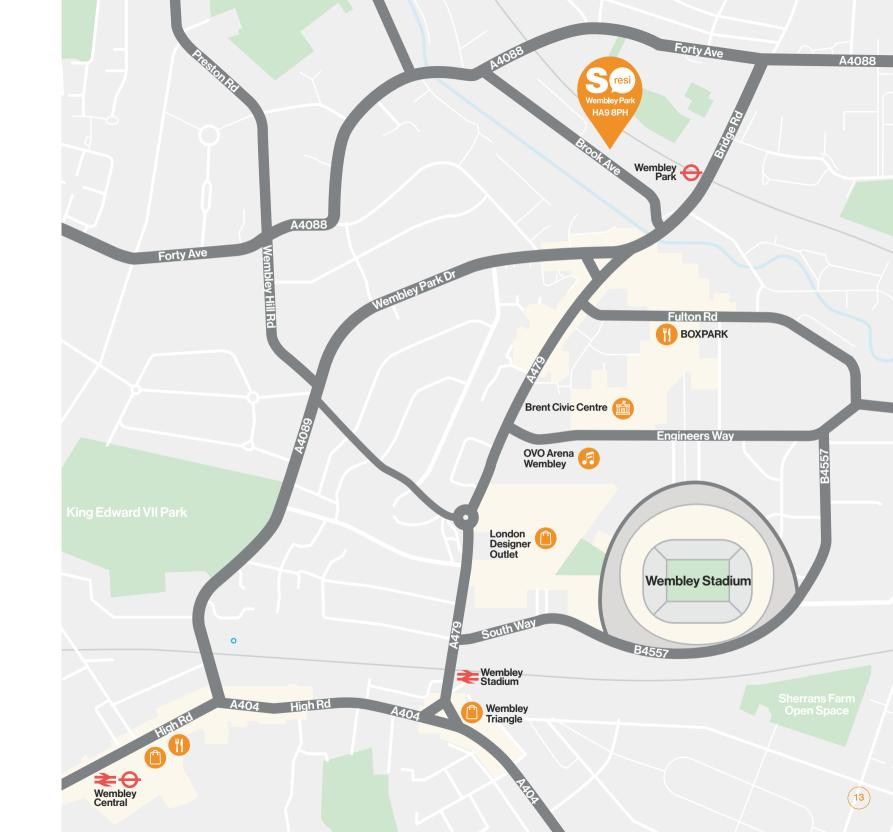




(10)


Connectivity





12









Specification

General

- Landscaped podium gardens & residents' roof terrace
- Private balconies to all homes
- Sliding Mirror/Glass Fronted Wardrobes with Soft Closers to Master Bedroom
- White Stelrad Elite radiators
- Honeywell room thermostat
- Kingpin Environmental boiler
- Deta White pendant light with low energy bulb to selected rooms
- Cloud 14 coloured Affinity Carpets to bedrooms
- Walnut finish Dekordoor or Alpine Visual Sensations Dekordoor entrance door
- Dulux Supermatt White walls and ceilings

Kitchen, Living & Dining

- Symphony Plaza Porcelain base and wall units
- LED strip lights
- Laminate Symphony Dark Ash worktops
- Soft close drawers with cutlery insert
- Caron Phoenix sink and mixer tap
- Stainless steel hob splashback
- Zanussi integrated appliances
- Electric hob
- Zanussi fridge/freezer
- Electrolux integrated hood
- Moduleo Roots flooring in Classic Oak



These particulars do not constitute any part of an offer or contract and are subject to change. Computer generated image for illustrative purposes only. Customers should not rely on this image.

Bathroom & Ensuites

- Matte finish Egger Soft Black vanity top
- White Geberit sanitaryware
- Laminate countertop and upstand
- Merlyn shower panel & bath screen
- Sottini chrome finished mixer tap
- Agualisa shower head
- Pisa White Plumbed towel radiator
- Deta Slimline shaver point
- Danfoss heating & hot water controls thermostat
- LED dimmable fire rated downlights
- Darwin Clay Rockfall Matt wall tiles
- Darwin Putty Matt floor tiles

Security and Peace of Mind

- Video entry intercom system
- Cycle storage
- Fob-activated door entry system
- 180-degree viewer to front door of all units

SO Resi Wembley Park | Block B Plot Locator

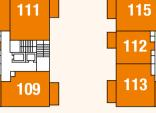
Block B

105	106	
102		
103	104	

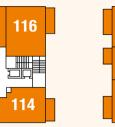
Eighth

110 108

Ninth



Tenth



91

87

89



Eleventh



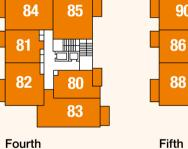
 (\vec{r})

Twelfth

79 78 76 ۲b 77

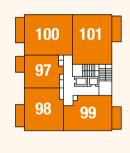
84 85 90 81 82 88 80 83

Third



	95		96	
	92			
	93		94	
'		<u> </u>		

Sixth



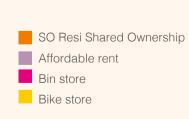
Seventh



Plot 74 Floor 3

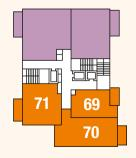






Ground

First



Second

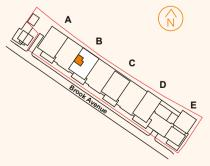
Room	Metric	Imperial
Living/Kitchen/Dining	3.4m x 7.3m	11' 1" x 24
Bedroom 1	3.1m x 3.2m	10' 4" x 10
GIA	44 sq m	471 sq ft
	Living/Kitchen/Dining Bedroom 1	Living/Kitchen/Dining3.4m x 7.3mBedroom 13.1m x 3.2m

All floor plans in this brochure are for general guidance only. All room dimensions are subject to a plus/minus 5% tolerance. Measures are from plans and "as built" represent the largest cross section of each room and may vary Size of balconies vary between apartments of the same type. Any dimensions shown are not intended to be used for carpet sizes, appliances, spaces or items of furniture. These particulars do not constitute any part of an offer or contract with regard to the specifications.



SO Resi Wembley Park | Block B Plan

1 bedroom apartment



SO Resi Wembley Park | Block B Plan

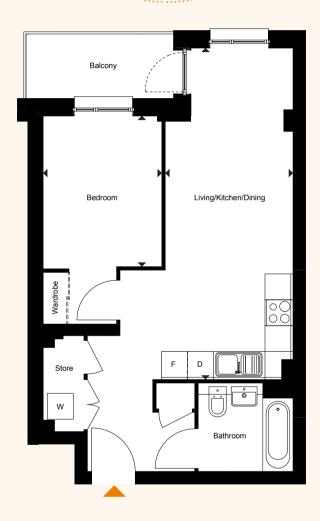
Block B

Plot	Floor
86	5
92	6
97	7
102	8
107	9
112	10
117	11
122	12



Block B

Plot	Floo
69	2
75	3
81	4
87	5



Ro	oom	Metric	Imperial
Liv	ring/Kitchen/Dining	7.7m x 3.0m	25' 3" x 9' 9"
Be	droom 1	3.5m x 2.8m	11' 6" x 9' 0"
GI	Α	51 sq m	545 sq ft

All floor plans in this brochure are for general guidance only. All room dimensions are subject to a plus/minus 5% tolerance. Measures are from plans and "as built" represent the largest cross section of each room and may vary Size of balconies vary between apartments of the same type. Any dimensions shown are not intended to be used for carpet sizes, appliances, spaces or items of furniture. These particulars do not constitute any part of an offer or contract with regard to the specifications.

All floor plans in this brochure are for general guidance only. All room dimensions are subject to a plus/minus 5% tolerance. Measures are from plans and "as built" represent the largest cross section of each room and may vary Size of balconies vary between apartments of the same type. Any dimensions shown are not intended to be used for carpet sizes, appliances, spaces or items of furniture. These particulars do not constitute any part of an offer or contract with regard to the specifications.

542 sq ft

50 sq m

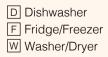
Room

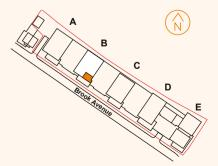
GIA

Bedroom 1

Type 29

1 bedroom apartment





SO Resi Wembley Park | Block B Plan





Block B

> 11 12

119

124



Room	Metric	Imperial
Living/Kitchen/Dining	8.3m x 3.3m	27' 2" x 10' ⁻
Bedroom 1	2.8m x 3.8m	9' 0" x 12' 4"
Bedroom 2	2.6m x 5.1m	8' 5" x 16' 10
GIA	70 sq m	754 sq ft

All floor plans in this brochure are for general guidance only. All room dimensions are subject to a plus/minus 5% tolerance. Measures are from plans and "as built" represent the largest cross section of each room and may vary Size of balconies vary between apartments of the same type. Any dimensions shown are not intended to be used for carpet sizes, appliances, spaces or items of furniture. These particulars do not constitute any part of an offer or contract with regard to the specifications.

W Washer/Dryer

All floor plans in this brochure are for general guidance only. All room dimensions are subject to a plus/minus 5% tolerance. Measures are from plans and "as built" represent the largest cross section of each room and may vary Size of balconies vary between apartments of the same type. Any dimensions shown are not intended to be used for carpet sizes, appliances, spaces or items of furniture. These particulars do not constitute any part of an offer or contract with regard to the specifications.

11' 6" x 14' 2"

14' 4" x 8' 0"

845 sq ft

W Washer/Dryer

Bedroom 1

Bedroom 2 GIA

3.5m x 4.3m

4.4m x 2.4m

78 sq m

0"



Room	Metric	Imperial
Living/Kitchen/Dining	4.5m x 5.8m	14' 8" x 18' 11"
Bedroom 1	4.7m x 2.8m	15' 6" x 9' 0"
Bedroom 2	3.6m x 3.1m	11' 11" x 10' 1"
Bedroom 2	2.4m x 4.5m	7' 10" x 14' 9"
GIA	86 sq m	926 sq ft

D Dishwasher F Fridge/Freezer W Washer/Dryer



All floor plans in this brochure are for general guidance only. All room dimensions are subject to a plus/minus 5% tolerance. Measures are from plans and "as built" represent the largest cross section of each room and may vary Size of balconies vary between apartments of the same type. Any dimensions shown are not intended to be used for carpet sizes, appliances, spaces or items of furniture. These particulars do not constitute any part of an offer or contract with regard to the specifications.

Block B

11

12

121

126



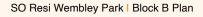
Room	Metric	Imperial
Living/Kitchen/Dining	4.7m x 5.1m	15' 5" x 16' 1
Bedroom 1	3.2m x 3.3m	10' 6" x 10' 1
Bedroom 2	2.7m x 4.8m	9' 0" x 15' 10
Bedroom 3	2.5m x 4.8m	8' 3" x 15' 10
GIA	87 sq m	938 sq ft

All floor plans in this brochure are for general guidance only. All room dimensions are subject to a plus/minus 5% tolerance. Measures are from plans and "as built" represent the largest cross section of each room and may vary Size of balconies vary between apartments of the same type. Any dimensions shown are not intended to be used for carpet sizes, appliances, spaces or items of furniture. These particulars do not constitute any part of an offer or contract with regard to the specifications.

Type 64

SO Resi Wembley Park | Block B Plan

3 bedroom apartment



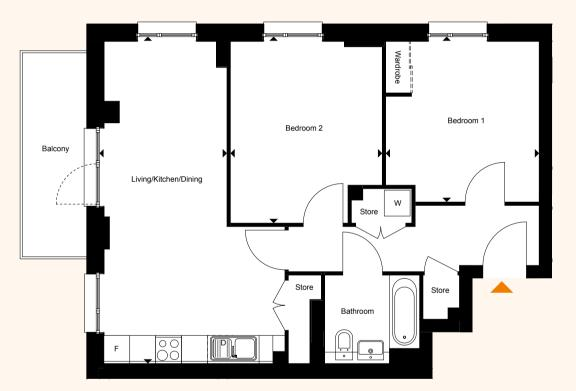
Block B

Plot	Floo
93	6
98	7
103	8
108	9
113	10
118	11
123	12



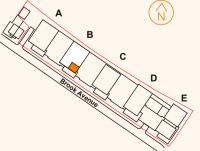


Plot Floor 80 4



Room	Metric	Imperial
Living/Kitchen/Dining	3.0m x 7.6m	9' 9" x 24' 10"
Bedroom 1	3.6m x 3.7m	11' 8" x 12' 3"
Bedroom 2	4.2m x 3.5m	13' 10" x 11' 7"
GIA	70 sq m	753 sq ft

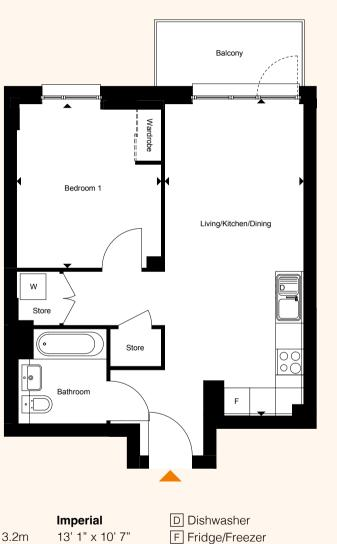
D Dishwasher F Fridge/Freezer W Washer/Dryer



Room	Metric	Imperial
Living/Kitchen/Dining	4.0m x 3.2m	13' 1" x 1
Bedroom 1	3.4m x 3.8m	11' 0" x 1
GIA	50 sq m	542 sq ft

All floor plans in this brochure are for general guidance only. All room dimensions are subject to a plus/minus 5% tolerance. Measures are from plans and "as built" represent the largest cross section of each room and may vary Size of balconies vary between apartments of the same type. Any dimensions shown are not intended to be used for carpet sizes, appliances, spaces or items of furniture. These particulars do not constitute any part of an offer or contract with regard to the specifications.

All floor plans in this brochure are for general guidance only. All room dimensions are subject to a plus/minus 5% tolerance. Measures are from plans and "as built" represent the largest cross section of each room and may vary Size of balconies vary between apartments of the same type. Any dimensions shown are not intended to be used for carpet sizes, appliances, spaces or items of furniture. These particulars do not constitute any part of an offer or contract with regard to the specifications.

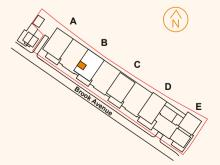


SO Resi Wembley Park | Block B Plan

1 bedroom apartment



W Washer/Dryer





With SO Resi, you buy your own home in your own way. You start with a share that's right for you, then you can buy extra shares over time, so it's all manageable and suits your income.

You start by buying between 10% and 75% of your SO Resi home. That means your monthly mortgage payments and deposits are smaller than they would be if you bought your home outright. There are two other monthly payments for your SO Resi home. One is the rental payment for the share of your home that Metropolitan Thames Valley owns. The other is the service charge, which pays to look after the building you live in. There are also the usual other costs, like household utility bills. You can choose to buy a bigger share of your SO Resi home in the future and even own 100%. The bigger the share you own, the lower your SO Resi payment will be.

You can sell your share at any time if you decide to move on.

We're here to help

Whatever your needs, we're on hand to help at every stage. First, we'll help you understand all the costs and work out what's affordable for you. If you decide to go ahead, we'll be there to answer your questions. And in the future, we can help you with buying a bigger share of your home, or with selling up if it's time for a change.

Tel020 8607 0550Emailsales@soresi.co.ukor visitsharedownership.co.uk



Disclamer

VTVH has taken all reasonable care in preparing the information given in this brochure. However, this information is subject to change and has been prepared solely to provide general guidance. MTVH does not warrant the accuracy or completeness of this information. Particulars are given for illustrative purposes only. MTVH undertakes continuous product development, and any information relating to our products may vary from time to time. The information and particulars set out within this brochure do not constitute part of a formal offer invitation or contract to acquire the relevant property. For the reasons mentioned above, no information contained in this brochure is to be relied upon. In particular, all plans prospectus, descriptions, dimensions and measurements are approximate and provided for guidance only. Such information is given without responsibility on the part of MTVH.



October 2024