

Cross Trees Park

Shrivenham






Country, convenience and community. Have it all

Nestled in the peaceful and characterful Oxfordshire village of Shrivenham, you'll find a stylish collection of 1, 2, 3 & 4 bedroom homes at Cross Trees Park.

Striking the perfect balance between country calm, community and convenience, Cross Trees Park offers a highly desirable quality of living. You'll also be close to cosy pubs, a post office, pharmacy, an award-winning deli, golf course and an active community hub.

While these superb homes are surrounded by picturesque countryside, you'll also be well connected for straightforward journeys to Swindon, Oxford and Reading.







Homes to suit you and your lifestyle

Whether you're looking for more space for a growing family, a first home buyer, upsizing or downsizing or escaping from the town buzz, you'll find an outstanding choice of detached and semi-detached homes, terraces and one bedroom homes with gardens to suit your needs at Cross Trees Park. Each one features light and spacious layouts with flexible living spaces and high quality design and specifications throughout. They're highly energy efficient too – with an emphasis on sustainability with each home featuring Solar PV Panels, Smart Heating and Electric Vehicle Charging – everything you'd expect from a smart new Cala home.



Have everything on your doorstep

Have a wander down Shrivenham High Street and you'll discover a village steeped in history, yet you'll have everything you would expect of a thriving modern village. Shrivenham's shops are the pride of the village, with the award-winning Bloomfields fine food deli a particular favourite among locals. You'll also be connected by footpaths and cycleways aswell as a brand new primary school and play parks on Phase one of the development.

Looking to make new friends? The Grade II listed Memorial Hall is very much a hub for the community, with a packed calendar of activities including everything from art and yoga to table tennis, baby ballet and Pilates.







Open green spaces await

Cross Trees Park's enviable location on the edge of the charming village of Shrivenham means the great outdoors will always be readily accessible here. Shrivenham Park Golf Club set in 100 acres of open green space lies just next to the development, with the tranquil Tuckmill Meadows nature reserve also close by.

Slightly further afield, Stanton Country Park is a picturesque nature reserve with open green space, woodlands, meadows and a number of ponds and streams.






Enjoy rural Oxfordshire at your leisure

With open countryside stretching as far as the eye can see, you'll quickly find there is much to see and do here. And if you're looking to get to know the local area, White Horse Hill in Uffington is the ideal place to start, with its famous and very distinctive chalk hill figure. You can also take the circular trail which will take you across stunning landscape with panoramic views.

National Trust – Ashdown in neighbouring Lambourn is also well worth a visit, an unusual Dutch-style manor house located in the Berkshire Downs. And if you have a head for heights, the Vale of White Horse Gliding Centre provides a new perspective on the surrounding countryside.







Looking to the future

There are plenty of good educational options nearby for children and young people of all ages. Shrivenham Church of England Primary school is located on Phase one of the development, just half a mile away and there are further primary schools at nearby Watchfield and Highworth. Highworth is also home to Eastrop Infant School & Nursery for 2–7 year-olds,

For older students, Highworth Warneford School is also just a 7 minute drive, while independent co-ed Pinewood School offers boarding and day places for youngsters aged from 3 to 13. There are extensive options for further education, including Swindon Academy and Faringdon Community College.









Fun for all the family

For fun days out for all the family, neighbouring Swindon has a wide selection of attractions. The Jolly Roger Adventure centre is perfect for children, with soft play facilities that are just right for burning off some energy.

Alternatively, the Coate Water Miniature Railway takes in some spectacular sights around the nearby Coate Water Country Park.

Places to go




Eating out – Shrivenham High Street is a short walk away, and is home to The Prince of Wales pub and the Barrington Arms Hotel, with both perfect for a cosy meal out. Alternatively, the nearby Gulshan Brasserie is just the place for a delicious curry.



Sports and leisure – For fun, activity and fitness, Highworth Recreation Centre is the place to be heading. With a gym, swimming pool, group fitness studio and sports hall, the whole family will be covered here.



History and heritage – Want to learn more about the area's past? There are a number of historical landmarks located nearby, including Wayland's Smithy, Uffington Castle and Liddington Hillfort. Discover the beauty of Burford town, often referred to as the 'gateway' to the Cotswolds which is just half an hour drive.













Parks and nature – With rolling fields stretching for miles around, there will always be a new open green space to explore. The Coombes at Hinton Parva is the ideal place to get lost in nature, with its wildflowers and myriad butterflies. The Cotswolds Wildlife Park is a must visit for nature enthusiastic, with over 260 different species of animals set in 160 acres of landscaped parkland.



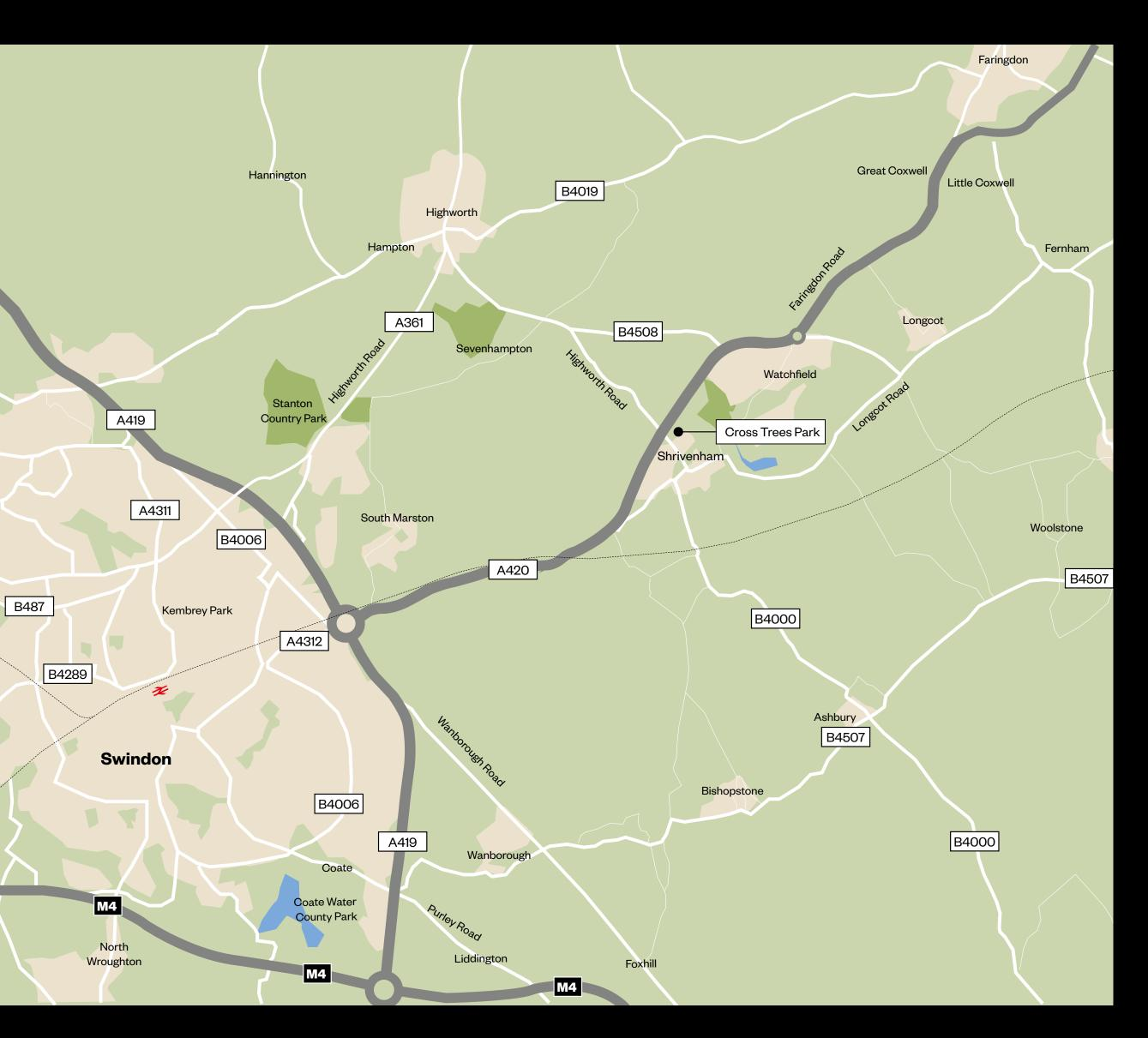
Entertainment – Film fans can catch all the latest blockbusters at Vue and Cineworld in Swindon. Swindon Arts Centre, meanwhile, runs a varied programme of drama, comedy, dance and music.



Shopping – You'll find a good mix of shops in Shrivenham High Street, including a farm shop, deli, convenience stores and a florist. For serious doses of retail therapy, Swindon is resplendent with household name retailers, including at The Brunel Shopping Centre and Orbital Shopping Park. Find your favourite designer brands at McArthurGlen Designer Outlet, one of the largest covered designer outlets in Europe.



Family days out – There will always be plenty of choice when it comes to family days out. Roves Farm is less than 10 minutes away by road and has animals to meet and greet, an outdoor play area and an indoor play barn. Alternatively, Cotswolds Country Park boasts a beautiful lagoon and the UK's largest inland sandy beach.



Journey times are approximate. Train journey times are accurate as of November 2024 and are sourced from thetrainline.com

Getting around



By foot: Shrivenham Church of England Primary School is within easy walking distance. The high street, with its local shops, post office, pubs, and The Elm Tree doctor's surgery, is also conveniently close by.



By car: The M4 motorway is also moments away connecting you to London in just over 2 hours aswell as Bath, Bristol, Basingstoke and Reading, all within an hour's drive.



By train: Swindon station offers regular services to London Paddington in under an hour, Reading in around 32 minutes and Bristol in approximately 37 minutes.

See a detailed view of the area and get directions

Superbly connected



On foot and bicycle



Shrivenham Memorial Hall – 0.6 miles

Shrivenham Football Club - 0.6 miles

Co-op – 0.8 miles

Elm Tree GP Surgery – 0.8 miles

Post Office – 0.8 miles



By car

Defence Academy of the UK – 2.1 miles

Shrivenham Golf Club - 3 miles

Swindon Train Station – 6.8 miles

Uffington Castle and White Horse Hill - 7 miles

National Trust Ashdown – 7.3 miles

M4 Motorway Junction 15 – 7.9 miles

McArthuerGlen Designer Outlet – 7.9 miles



By rail (from Swindon station)

Reading – 25 minutes

Bristol Temple Meads - 36 minutes

London Paddington – 56 minutes

Cheltenham Spa - 57 minutes

See a detailed view of the area and get directions

Cross Trees Park

The development



The Warrington

4 bedroom detached home



The Ashford

3 bedroom terraced home



The Chadwell

3 bedroom detached home



The Drayton

3 bedroom detached home



The Fulham

2 bedroom semi-detached and terraced home



The Langley

2 bedroom semi-detached and terraced home



The Holly

1 bedroom home with garden



The Ivy

1 bedroom home with garden



Affordable Housing

Block paving
Timber fences
Feature walls
Bin collection point
ss Substation



The above development layout is not drawn to scale and is for general guidance only. Road layouts, pathways and external treatments may differ. Landscaping and play area detail is indicative only. Shed positions are indicative and subject to change. Please confirm the most up-to-date details with our sales consultants prior to reservation. BS: Bin Store. SS: Sub Station.

IMPORTANT NOTICE TO CUSTOMERS: The Consumer Protection from Unfair Trading Regulations 2008. Cala Homes (Cotswolds) Limited operates a policy of continual product development and the site layout shown in this brochure insert is indicative only. Information contained is accurate at time of publication on 05.12.24. See the main brochure for the full Consumer Protection statement

Choose the home that's right for you



The Warrington 4 bedroom detached home



The Ashford 3 bedroom terraced home



The Chadwell 3 bedroom detached home



The Drayton 3 bedroom detached home



The Fulham 2 bedroom semidetached and terraced home



The Langley 2 bedroom semidetached and terraced home

Click here for current availability and prices



The Holly 1 bedroom home with garden



The Ivy 1 bedroom home with garden



Click here for current availability and prices





Desirable in every detail

The finishing touches, unexpected flourishes and innovative features. Designer kitchens with desirable technology builtin, for showing off your culinary flair. Sleek family bathrooms and en suites with high specification sanitaryware, for indulging in some well-deserved pampering.

With every home comfort considered for energy-efficient and low maintenance living, each aspect of your family home is beautifully designed and built to an exacting standard; because when you look for quality, it's the little things that make all the difference.

If you need adaptations to make your home more accessible (for example a fire alarm for the deaf or hard of hearing), we can install these for you subject to build stage. There is no installation fee, just a charge (at cost) for the product.

Click here to find out more about our Accessibility Features

Click here to view the full specification









What our customers say

Having stopped in the village on one of our holidays, we knew it was where we wanted to be. Both of our children work nearby, and we're only an hour away from our parents, so we're still able to visit them regularly. Knowing that almost everything we could need was just a short walk away and in such a beautiful

location was a huge positive for us, as location was high on our wish-list. This is definitely a forever home for us now, and we couldn't be happier with the way it's turned out.

Eddie and Jayne Purchasers at Cross Trees Park

See more customer stories, reviews and ratings







Why buy new?

There's nothing quite like moving into a brand-new home. From newly-installed kitchens and bathrooms to the peace of mind of knowing that your property is safe, energy efficient and low maintenance.

What's more, you're buying a complete blank canvas on which to stamp your own individual style. Your new home is covered by an NHBC or similar industry-regulated insurance scheme covering the structural integrity of your new home from years three to 10. The first two years of the warranty is provided by us.

This means we take responsibility for fixing any quality issues during this period after you move in. We also provide you a 24-hour response service for emergency calls. We take personal pride in our customer service.



Modern fixtures, fittings & technology



Hyper fast fibre optic broadband



Less maintenance



Energy efficient



A chain free move



A blank canvas





Click here to find out more about the top reasons to buy new



Cala homes

Cala Homes' primary goals are to deliver design excellence in everything we do and ensure a first class customer experience for everyone who buys one of our homes.

To achieve this, we focus on investing in our most important asset – our people – and running an effective and sustainable business that makes a positive contribution in the areas where we operate.

Cala is built on the foundation values of passion, quality, delivery and respect.

Click on the arrows to find out more about Cala Homes.



Our values



Aspirational homes



First class customer service



Quality design and build



Investment in our people







Sustainability the Cala way

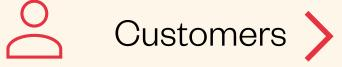
Cala has a rich heritage originally dating back to 1875. We started building homes in the 1970s and, for over 50 years, have been creating high quality, sustainable new homes and communities. However it is not just what we do, but the way we do it that matters to Cala.

Thinking sustainably is at the heart of everything we do; from identifying the right sites, through creating a safe, healthy and fulfilling working environment, to taking a sensitive approach to development and delivering communities that meet local requirements.

As part of our sustainability journey we are aiming to reduce our paper usage by 90% across the company, including the customer journey, which is why we are aiming for online-only brochures at our developments.

Click on the arrows below to find out more about our sustainability journey:












Community consultation





Welcome to your new home

Cross Trees Park
Bingham Turner Way (off the A420 Roundabout),
Shrivenham SN6 8GL

Click here to arrange your viewing